























2016-17 Preseason All-BIG EAST

PRESEASON ALL-BIG EAST FIRST TEAM









Kris Jenkins, Villanova



Trevon Bluiett, Xavier



Edmond Sumner, Xavier

PRESEASON ALL-BIG EAST SECOND TEAM



Billy Garrett, Jr., DePaul



Isaac Copeland, Georgetown



Luke Fischer, Marquette



Khadeen Carrington, Seton Hall




Seton Hall

PRESEASON FRESHMAN OF THE YEAR







The BIG EAST Conference

TABLE OF CONTENTS BIG EAST Scholar-Athletes of the Year......3 Commissioner Val Ackerman.....4 2016-17 BIG EAST Championship Sites & Dates......5 All-Time BIG EAST Champions 6-9 BIG EAST Directors of Athletics......11 BIG EAST Notebook12-13 Preseason Honors14 BIG EAST on Television......16-18 2017 BIG EAST Tournament24 NCAA Championship25 BIG EAST Officials Bureau26 The Teams School Quick Facts28 Storylines & Schedule......28 Roster & Statistics29 Coaching Staff28 Coaching Records......30 Career Leaders31 Georgetown Hoyas......40-43 Marquette Golden Eagles......44-47 Seton Hall Pirates 56-59 Villanova Wildcats......60-63 Xavier Musketeers.......64-67 2015-16 Year In Review Final Standings & Postseason Results.....70 Award Winners71 Individual & Team Statistics.....72-78 Game Highs and Lows......79-82 **BIG EAST Record Book** Single-Game & Single-Season Records84-86 Career Leaders.....89-93 Annual Leaders94-98 BIG EAST Coaching Records99 Championship Results 100-103 AII-BIG EAST Honors103-109 Year-By-Year Standings109-112 Postseason History......113-127 The BIG EAST & The NBA132-135

Attendance History......136-137



655 Third Avenue, 7th Fl. | New York, N.Y. 10017 | www.bigeast.com

BIG EAST CONFERENCE STAFF

Commissioner	Val Ackerman
Deputy Commissioner/COO	Vince Nicastro
Chief Marketing Officer	Ann Wells Crandall
Sr. Associate Commissioner, Broadcasting	Rich Gentile
Sr. Associate Commissioner, Men's Basketball	Stu Jackson
Associate Commissioner, Women's Basketball	Tracy Ellis-Ward
Associate Commissioner, Sports Media Relations	
Associate Commissioner, Olympic Sports	Chris Schneider
Business Officer	
Assistant Commissioner, Men's Basketball Operations	
Assistant Commissioner, Women's Sports Media Relations	
Assistant Commissioner, Olympic Sports and Marketing Communications	
Director of Championships	James Greene
Director of Championships	Tania Kennedy
Director of Conference Operations	Briana Weiss
Executive Assistant to Val Ackerman, Commissioner I Ann Crandall, CMO	Genelia Santanelli
Reception and Administrative Assistant	
Communications Assistant	Audrey Westcott
Supervisor of Officials, Men's Basketball	John Cahill
Supervisor of Officials, Men's Basketball	Debbie Williamson

CREDITS

Editor: John Paquette

Editorial Assistance: Pam Flenke, Kristin Quinn, Audrey Westcott

Graphic Design: Mary Ann Guillette

Charlie Guillette, Colonial Lithograph, Inc., Attleboro, Mass. Printing:

Photography: Mitchell Layton Photography, Holly Street Photo Resources, Tom Maguire, Bruce Schwartzman,

NBA Photos and school sports information offices.

Special Thanks: The BIG EAST would like to thank the sports information departments of its member schools

for their valuable assistance and cooperation in producing this publication.







Fans and media are invited to follow the latest BIG EAST men's basketball news through social media. The BIG EAST Twitter feed may be accessed @BIGEASTMBB and @BIGEAST. The conference's official Facebook page is available at Facebook.com/BIGEASTConference. The conference's Instagram page is @BIGEASTconf. Follow the conversation at #BIGEASTmbb or #MadeAtMSG. For the BIG EAST Digital Network, follow @BIGEASTdigital.

V-1 A-1.-...

The BIG EAST Conference



The BIG EAST Conference moves forward in 2016-17, the fourth year of its current consortium of 10 outstanding and revered academic institutions. Founded by Dave Gavitt in 1979, the BIG EAST reorganized in 2013 and entered a new era by returning to its basketball-centric heritage. The league's 10 member schools— Butler University, Creighton University, DePaul University, Georgetown University, Marquette University, Providence College, St. John's University, Seton Hall University, Villanova University, and Xavier University—embrace a constant commitment to academic integrity, athletic excellence and community service.

Val Ackerman, who previously served as founding President of the WNBA, President of USA Basketball and U.S. representative to the International Basketball Federation (FIBA). was named fifth Commissioner of the BIG EAST in conjunction with the conference's 2013 reconfiguration. Under her leadership, the BIG EAST has maintained its reputation for top-level achievement in athletics and has continued to be influential on the national intercollegiate landscape, with many conference and school administrators currently serving on key NCAA committees.

Since its inception in 1979, the BIG EAST has been lauded as a leader in innovative concepts in promotion, particularly television, and that reputation continues with the conference's relationship with FOX Sports. The BIG EAST has a fruitful multi-year partnership with FOX Sports and its national cable network FS1. FOX's comprehensive coverage of BIG

EAST men's basketball includes the broadcast of all regular season games on FOX, FS1, FS2 or FOX Regional Networks, as well as the BIG EAST Tournament at Madison Square Garden, college basketball's longest-running postseason basketball conference tourney held at the same venue. The BIG EAST and FOX also have established an annual five-game marathon in men's basketball with all 10 teams competing on the same day in league competition.

BIG EAST institutions are located in seven of the nation's 35 largest media markets, including New York, Chicago, Philadelphia, Washington, D.C., Indianapolis, Milwaukee and Cincinnati.

FOX Sports platforms carry complete coverage of women's basketball regular-season play and the BIG EAST Women's Basketball Tournament. Every Olympic sport championship is also carried on the network or digital platforms.

The BIG EAST has also increased the visibility of its member school programs with the expansion of the BIG EAST Digital Network (BEDN). When the conference launched BEDN in 2014-15, the league became the first collegiate conference to be hosted on the FOX Sports mobile platform, FOX Sports Go, the app that provides live streaming of FOX Sports content. BEDN will carry 225 live events in 2016-17, with an emphasis on women's basketball, soccer and Olympic sport regular season and championship events.

The BIG EAST Conference became a reality in May of 1979 through the vision of Gavitt, the former Providence College men's basketball coach and athletic director. Providence, St. John's, Georgetown, Syracuse, Seton Hall, Connecticut and Boston College formed the original seven-school alliance, and within the span of just a few years the conference had become a national powerhouse in men's basketball. While the composition of the BIG EAST evolved over the next three decades, the focus of its schools did not waver, reflecting a tradition of broad-based programs led by administrators and coaches who emphasize academic strength and fair play.

In December of 2012, the seven BIG EAST schools that do not compete in FBS football-DePaul, Georgetown, Marquette, Providence, St. John's, Seton Hall and Villanovaannounced their intention to separate from the conference's football-playing schools and form an independent association. On March 20, 2013, the seven schools reached an agreement that enabled them to retain the BIG EAST name and assume the old conference's longterm pact with Madison Square Garden to host the BIG EAST Men's Basketball Tournament, one of the premier events in college athletics. The schools also announced the addition of three distinguished institutions sharing the same academic and athletic values—Butler, Creighton and Xavier—and forged a landmark, long-term broadcast partnership with FOX



The BIG EAST Scholar-Athlete of the Year

The BIG EAST Basketball Scholar-Athlete of the Year award is one of a number of scholarships presented by the BIG EAST Conference during the academic year. The conference names a winner in men's and women's basketball each year. The winners are chosen by the BIG **EAST Academic Affairs Committee.**

Sports. The BIG EAST moved its headquarters from its original location in Providence, R.I., to midtown Manhattan in New York City to complete the transformation. The BIG EAST's new era officially began on July 1, 2013, its effective date as the NCAA's 32nd Division I conference.

To complement its athletic successes, the conference launched BIG EAST Serves in 2014 to align the academic, health, leadership and service missions of the 10 member institutions. Initiatives housed under the BIG EAST Serves umbrella, such as BIG EAST Serves Day, the BIG EAST Career Consortium and the national partnership with the It's On Us campaign against campus sexual assaults, reflect the conference's commitment to developing the complete BIG EAST student-athlete and making a positive contribution to the campus communities of its member schools and conference's headquarters in New York.

In the fall of 2015, the BIG EAST hosted its inaugural Freshmen Fundamentals, a unique program designed to assist men's basketball student-athletes in the transition from high school to college and the elite level of BIG EAST basketball.

BIG EAST institutions boast high graduation rates for their student-athletes, and the league has always been able to say that many of its best athletes are also its best

students. Ryan Arcidiacono, the starting guard for Villanova's national champion men's basketball team and the Most Outstanding Player at the 2016 Final Four, also was one of five finalists for the 2015-16 Senior CLASS Award in his sport for excellence in classroom, community, character and competition. DePaul women's tennis standout Rebeca Mitrea was a conference nominee for NCAA Woman of the Year, an award that honors academic achievements, athletic excellence, community service and leadership. On the court, Mitrea is DePaul's all-time leader in wins with 117. She competed in the doubles of the 2016 NCAA Tennis Championship. Mitrea also was honored with the Arthur Ashe Leadership and Sportsmanship Award from the Intercollegiate Tennis Association (ITA).

The conference, which crowns champions in 22 sports, had league teams earn a total of 24 NCAA berths and 42 individual NCAA invitations in 2015-16. Seven different national postseason championships saw multiple BIG EAST teams participate, including five teams in men's basketball and three in women's basketball. BIG EAST schools produced 12 CoSIDA Academic All-Americans, including six in soccer (four male, two female).

Current BIG EAST men's basketball programs have enjoyed extraordinary success over the years. Villanova won the 2016 NCAA

Championship, its second in school history. Georgetown and Marquette also have won the national title. DePaul, Providence, St. John's and Seton Hall have made it to the Final Four. The BIG EAST placed three men's basketball teams in the Final Four in 1985—Georgetown, St. John's and Villanova—the only time this has occurred in NCAA history. Over the past 13 years, Butler, Georgetown, Marquette and Villanova have reached the Final Four, with Butler and Villanova making two trips. Xavier has advanced to the Elite Eight twice and the Sweet 16 four other times.

BIG EAST student-athletes have achieved recent success in other sports, as well. A BIG EAST team has won the NCAA women's cross country championship four of the last seven years (Villanova won twice; Providence and Georgetown once), with one runner-up finish (Providence). Creighton's men's soccer team has reached the NCAA College Cup in two of the past four seasons, with the Providence men advancing to the semifinals in 2014.

In the 37 years since the original league opened its doors, BIG EAST teams have won 39 national championships in eight different sports with 144 student-athletes winning individual national titles in the league's history. Since 2013, the BIG EAST has produced eight national champions.

BASKETBALL SCHOLAR-ATHLETES OF THE YEAR

2016	Kellen Dunham, Butler; Megan Podkowa, DePaul	2000	Lavor Postell, St. John's; Cal Bouchard, Boston College
2015	Alex Barlow, Butler; Brittany Hrynko, DePaul	1999	Rob Hodgson, Rutgers; Rebecca Burbridge, West Virginia
2014	Alex Barlow, Butler; Katherine Plouffe, Marquette	1998	Pat Garrity, Notre Dame; Raquel Nurse, Syracuse
2013	Peyton Siva, Louisville; Anna Martin, DePaul	1997	Ya Ya Dia, Georgetown; Kristyn Cook, Syracuse
2012	Tim Abromaitis, Notre Dame; Da'Shena Stevens, St. John's	1996	Adrian Griffin, Seton Hall; Jennifer Rizzotti, Connecticut
2011	Tim Abromaitis, Notre Dame; Maya Moore, Connecticut	1995	Marc Molinsky, Boston College; Rebecca Lobo, Connecticut
2010	Tim Abromaitis, Notre Dame; Maya Moore, Connecticut	1994	Arturas Karnishovas, Seton Hall; Rebecca Lobo, Connecticut
2009	Alex Ruoff, West Virginia; Jill Stephens, Cincinnati	1993	Arturas Karnishovas, Seton Hall; Erin Kenneally, Syracuse
2008	Ted Talkington, West Virginia; Allie Quigley, DePaul	1992	Darren Morningstar, Pittsburgh; Wendy Davis, Connecticut
2007	Aaron Gray, Pittsburgh; Jenna Rubino, DePaul	1991	Greg Woodard, Villanova; Carla Wenger, Boston College
2006	Johannes Herber, West Virginia; Megan Duffy, Notre Dame	1990	Stephen Thompson, Syracuse; Angela Alston, Syracuse
2005	Craig Forth, Syracuse; Ashley Bush, Seton Hall	1989	Ramon Ramos, Seton Hall; Geraldine Saintilus, Seton Hall
2004	Emeka Okafor, Connecticut; Courtney Mix, Villanova	1988	Mark Plansky, Villanova; Vera Jones, Syracuse
2003	Emeka Okafor, Connecticut; Alicia Ratay, Notre Dame	1987	Harold Jensen, Villanova; Kathy Sweet, Boston College
2002	Carlton Carter, Virginia Tech; Nicole Conway, Boston College	1986	Ron Rowan, St. John's; Joannie Powers, Providence
2001	Ruben Boumtje Boumtje, Georgetown; Ruth Riley, Notre Dame	1985	Michael Moses, St. John's; Leigh Curl, Connecticut





VAL ACKERMAN was named the fifth Commissioner of the Big East Conference on June 26, 2013. She was the founding President of the Women's National Basketball Association (WNBA) and a past President of USA Basketball, which oversees the U.S. men's and women's Olympic basketball program. She has had a long and accomplished career in the sports industry and is one of the few sports executives who has held leadership positions in both men's and women's sports at the collegiate, professional, national team and international levels.

Val currently serves as chair of the Division I subdivision for the NCAA Collegiate Commissioners Association and is a member of the NCAA Men's Basketball Oversight Committee. She was recognized by Forbes magazine in 2015 as one of the Most Powerful People in College Sports and one of the Most Powerful Women in Sports, and by Adweek magazine in 2016 as one of the Most Powerful Women in Sports.

Val attended the University of Virginia as one of the school's first female student-athlete scholarship recipients. She was a four-year starter, three-time captain and two-time Academic All-American for the Cavaliers' women's basketball team and the first 1,000-point scorer in the program's history. She graduated with high distinction with a degree in political and social thought in 1981 and played one year of professional basketball in France before earning a law degree from UCLA in 1985.

Val started her legal career as a corporate and banking associate at the New York law firm of Simpson Thacher and Bartlett and joined the National Basketball Association as a staff attorney in 1988. She was as an executive at the NBA for eight years, serving as Special Assistant to NBA Commissioner David Stern and Director (and later) Vice President of Business Affairs before being named the WNBA's first President in 1996. She guided the league to a much-heralded launch in 1997 and headed its day-to-day operations for its first eight seasons.

In 2005, Val was elected President of USA Basketball for the 2005-08 term, leading the organization to an overall competitive record of 222-23 and gold medal performances by the U.S. men's and women's basketball teams at the 2008 Olympics in Beijing. She was one of the NBA's original appointees to the USA Basketball Board of Directors in 1989 and served as an organizational liaison with USAB during the early years of NBA participation in FIBA competitions, including the 1992 and 1996 Olympics and 1994 World Championships. A USA Basketball Board member for 23 years, Val played a key role in the long-standing success of the U.S. women's national basketball team program, which won gold medals at the 1998, 2002 and 2010 FIBA World Championships and the 1996, 2000, 2004, 2008 and 2012 Olympic Games. In 2013, Val was named the recipient of USA Basketball's Edward S. Steitz Award, which recognizes outstanding contributions in international basketball.

Val also served two terms (2006-10 and 2010-2014) as the U.S. representative for men's and women's basketball on the Central Board of the International Basketball Federation (FIBA), the sport's world governing body. She was a member of FIBA's Competition Commission and served on the Central Board of FIBA Americas, FIBA's zone authority for North, Central and South America.

Val is a member of the adjunct faculty for Columbia University's graduate sports management program, the Knight Commission on Intercollegiate Athletics, the Board of Directors of the National Consortium for Academics and Sports, and the Advisory Board of the NYU Tisch Institute for Sports Management, Media and Business. She is also a member of the Board of Directors of the Women's Basketball Hall of Fame, which inducted her as a contributor in 2011, and is a Lifetime Trustee of the Naismith Memorial Basketball

Hall of Fame, which presented her with the John Bunn Lifetime Achievement Award in 2008. She has done consulting work for the National Hockey League, which she assisted in formulating a long-term plan to support women's ice hockey, and the NCAA, for which she prepared a comprehensive white paper in 2013 on growth strategies for women's college basketball. She also worked as a free-lance columnist for espnw.com, where she authored a series of articles on the subject of women and sports and participated as a member of the espnw Advisory Board.

Val's accomplishments in the sports business have earned her numerous awards, including the University of Virginia's Distinguished Alumna Award; the March of Dimes Sports Achievement Award; induction into the GTE Academic All-America Hall of Fame: the Girls Scouts of America National Women of Distinction Juliette Award; the NOW Legal Defense and Education Fund Equal Opportunity Award; inclusion on the Atlantic Coast Conference's 50th Anniversary Women's Basketball team; induction into the International Scholar-Athlete Hall of Fame; the Women's Basketball Coaches Association President's Citation; the NCAA Silver Anniversary Award; the International Olympic Committee Women and Sport Achievement Diploma: the Sports Business Journal Champions in Sports Business Award; inclusion as a Women's Sports Foundation/espnw 40 for 40 Honoree; induction into the National Consortium for Academics and Sports Hall of Fame; the Women in Sports and Events (WISE) 20th Anniversary Women of Distinction Award; and the Arthur Ashe Institute for Urban Health Sports Ball Award.

Val is married to Charlie Rappaport, a retired tax partner of the Wall Street law firm of Simpson Thacher & Bartlett. They have two daughters, Emily (a 2014 graduate of Yale) and Sally (an undergraduate at Wesleyan University).

2016-2017 BIG EAST Championships

BIG EAST 2016-17 CHAMPIONSHIP SITES & DATES

Sport	Host	Championship Dates	Championship Site
Men's Cross Country	St. John's	October 28	Van Cortlandt Park, Bronx, N.Y.
Women's Cross Country	St. John's	October 28	Van Cortlandt Park, Bronx, N.Y.
Field Hockey	Temple	November 4 & 6	Howarth Field, Philadelphia, Pa.
Women's Soccer	Georgetown	November 4 & 6	Shaw Field, Washington, D.C.
Men's Soccer	Higher Seed	November 6, 10 & 13	Higher Seed
Volleyball	Butler	November 25-26	Hinkle Fieldhouse, Indianapolis, Ind.
Men's Swimming & Diving	BIG EAST	February 21-25	Nassau Aquatics Center, East Meadow, N.Y.
Women's Swimming & Diving	BIG EAST	February 21-25	Nassau Aquatics Center, East Meadow, N.Y.
Men's Indoor Track & Field	BIG EAST	February 24-25	Ocean Breeze Park, Staten Island, N.Y.
Women's Indoor Track & Field	BIG EAST	February 24-25	Ocean Breeze Park, Staten Island, N.Y.
Women's Basketball	Marquette	March 4-7	Al McGuire Center, Milwaukee, Wis.
Men's Basketball	BIG EAST	March 8-11	Madison Square Garden, New York, N.Y.
Women's Golf	BIG EAST	April 29-May 2	Callawassie Island GC, Callawassie Island, S.C.
Men's Golf	BIG EAST	April 23-25	Callawassie Island GC, Callawassie Island, S.C.
Men's Tennis	BIG EAST	April 27-30	Cayce Tennis & Fitness Center, Cayce, S.C.
Women's Tennis	BIG EAST	April 27-30	Cayce Tennis & Fitness Center, Cayce, S.C.
Men's Lacrosse	TBD	May 4 & 6	TBA
Women's Lacrosse	Villanova	May 4 & 6	Villanova Stadium, Villanova, Pa.
Softball	DePaul	May 12-13	Ballpark at Rosemont, Rosemont, III.
Men's Outdoor Track & Field	Villanova	May 12-13	Jumbo Elliott Stadium, Villanova, Pa.
Women's Outdoor Track & Field	BIG EAST	May 12-13	Jumbo Elliott Stadium, Villanova, Pa.
Baseball	BIG EAST	May 25-28	TD Ameritrade Park, Omaha, Neb.





A year-by-year and sport-by-sport list of BIG EAST champions since the conference's inception in the 1979-80 academic year. Teams listed are those that won the respective BIG EAST postseason tournament or event with the following exceptions: all football champions are based on regular-season standings; men's lacrosse champions are based on regular-season standings in 2010 and 2011; women's lacrosse champions are based on regular-season standings from 2001-06.

Basel	all	Men's	s Basketball	Wom	en's Basketball	Men's	Cross Country	Wom	en's Cross Country
1985	St. John's	1980	Georgetown	1983	St. John's	1979	Providence	1982	Boston College
1986	St. John's	1981	Syracuse	1984	St. John's	1980	Providence	1983	Boston College
1987	Seton Hall	1982	Georgetown	1985	Syracuse	1981	Providence	1984	Villanova
1988	St. John's	1983	St. John's	1986	Villanova	1982	Providence	1985	Boston College
1989	Villanova	1984	Georgetown	1987	Villanova	1983	Villanova	1986	Villanova
1990	Connecticut	1985	Georgetown	1988	St. John's	1984	Providence	1987	Villanova
1991	Villanova	1986	St. John's	1989	Connecticut	1985	Providence	1988	Georgetown
1992	Providence	1987	Georgetown	1990	Providence	1986	Georgetown	1989	Villanova
1993	St. John's	1988	Syracuse	1991	Connecticut	1987	Georgetown	1990	Villanova
1994	Connecticut	1989	Georgetown	1992	Miami	1988	Providence	1991	Villanova
1995	Pittsburgh	1980	Connecticut	1993	Miami	1989	Georgetown	1992	Villanova
1996	West Virginia	1991	Seton Hall	1994	Connecticut	1990	Providence	1993	Villanova
1997	St. John's	1992	Syracuse	1995	Connecticut	1991	Providence	1994	Villanova
1998	Rutgers	1993	Seton Hall	1996	Connecticut	1992	Providence	1995	Providence
1999	Providence	1994	Providence	1997	Connecticut	1993	Villanova	1996	Providence
2000	Rutgers	1995	Villanova	1998	Connecticut	1994	Georgetown	1997	Providence
2001	Seton Hall	1996	Connecticut	1999	Connecticut	1995	Providence	1998	Villanova
2002	Notre Dame	1997	Boston College	2000	Connecticut	1996	Providence	1999	Georgetown
2003	Notre Dame	1998	Connecticut	2001	Connecticut	1997	Notre Dame	2000	Boston College
2004	Notre Dame	1999	Connecticut	2002	Connecticut	1998	Providence	2001	Georgetown
2005	Notre Dame	2000	St. John's	2003	Villanova	1999	Notre Dame	2002	Notre Dame
2006	Notre Dame	20011	Boston College	2004	Boston College	2000	Providence	2003	Notre Dame
2007	Rutgers	2002	Connecticut	2005	Connecticut	2001	Notre Dame	2004	Providence
2008	Louisville	2003	Pittsburgh	2006	Connecticut	2002	Villanova	2005	Notre Dame
2009	Louisville	2004	Connecticut	2007	Rutgers	2003	Georgetown	2006	Providence
2010	St. John's	2005	Syracuse	2008	Connecticut	2004	Notre Dame	2007	West Virginia
2011	Seton Hall	2006	Syracuse	2009	Connecticut	2005	Notre Dame	2008	Villanova
2012	St. John's	2007	Georgetown	2010	Connecticut	2006	Providence	2009	Villanova
2013	Connecticut	2008	Pittsburgh	2011	Connecticut	2007	Louisville	2010	Villanova
2014	Xavier	2009	Louisville	2012	Connecticut	2008	Georgetown	2011	Villanova
2015	St. John's	20100	West Virginia	2013	Notre Dame	2009	Syracuse	2012	Georgetown
2016	Xavier	2011	Connecticut	2014	DePaul	2010	Syracuse	2013	Providence
	St. John's 8,	2012	Louisville	2015	DePaul	2011	Villanova	2014	Georgetown
	ame 5, Rutgers 3,	2013	Louisville	2016	St. John's	2012	Syracuse	2015	Providence
	Iall 3, Villanova 2,	2014	Providence		Connecticut 18,	2013	Syracuse		: Villanova 14,
	ticut 3, Louisville 2,	2015	Villanova		n's 4, Villanova 3,	2014	Villanova		ence 7, Georgetown 5,
	2, West Virginia 1,	2016	Seton Hall		2, Miami 2,	2015	Villanova		College 4, Notre Dame 3,
Pittsbu		Totals:	Georgetown 7,		ame 1, Rutgers 1,	2016	Georgetown		irginia 1.
			ticut 6, Syracuse 5,		se 1, Providence 1,		Providence 15,		·
			n's 3, Louisville 3,		College 1.		town 7, Notre Dame		
			Hall 3, Boston College		5.		nova 6, Syracuse 4,		
			burgh 2, Providence 2,			Louisvi			
			0 W+ Vin-ini - 1			_001011			

Villanova 2, West Virginia 1.

Field 1	Hockey
1989	Providence
1990	Villanova
1991	Providence
1992	Connecticut
1993	Syracuse
1994	Boston College
1995	Syracuse
1996	Connecticut
1997	Boston College
1998	Connecticut
1999	Connecticut
2000	Connecticut
2001	Syracuse
2002	Connecticut
2003	Boston College
2004	Connecticut
2005	Connecticut
2006	Connecticut
2007	Connecticut
2008	Syracuse
2009	Connecticut
2010	Syracuse
2011	Syracuse
2012	Connecticut
2013	Connecticut
2014	Connecticut
2015	Connecticut
	Connecticut 15,
	e 6, Boston College 3, nce 2, Villanova 1.
	,

Rowing

TEO AA TI	-8
2004	Notre Dame
2005	Notre Dame
2006	Notre Dame
2007	Notre Dame
2008	Notre Dame
2009	Notre Dame
2010	Notre Dame
2011	Notre Dame
2012	Notre Dame
2013	Notre Dame
Totals:	Notre Dame 10.

Men's	Colf
1979	St. John's
1980	Providence
1981	St. John's
1982	St. John's
1983	St. John's
1984	St. John's
1985	Villanova
1986	St. John's
1987	St. John's
1988	St. John's
1989	St. John's
1990	Villanova
1991	Miami
1992	Seton Hall
1993	Providence
1994	Connecticut
1995	Notre Dame

1996 Notre Dame 1997 Notre Dame 1998 Georgetown Seton Hall 2000 2001 Virginia Tech 2002 Virginia Tech 2003 Virginia Tech Notre Dame 2004 2005 Notre Dame 2006 Notre Dame

2007

2008

2009

2010

2011

2012 Notre Dame 2013 USF St. John's 2014 2015 Marquette 2016 Georgetown Totals: St. John's 10, Notre Dame 8, Virginia Tech 3, Georgetown3, Louisville 2, Providence 2, Seton Hall 2, Villanova 2, Marquette 2, Connecticut 1,

Miami 1, USF 1.

Louisville

Marquette

Louisville

Georgetown

Notre Dame

Men's	Lacrosse	
2010	Syracuse	
2011	Syracuse	
2012	Syracuse	
2013	Syracuse	
2014	Denver	
2015	Denver	
2016	Marquette	
Totals: Syracuse 4, Denver 2,		
Marque	tte 1.	

Women's Lacrosse

2001	Georgetown
2002	Georgetown
2003	Georgetown
2004	Georgetown
2005	Georgetown
2006	Georgetown
	Syracuse
2007	Syracuse
2008	Syracuse
2009	Notre Dame
2010	Georgetown
2011	Loyola
2012	Loyola
2013	Syracuse
2014	Louisville
2015	Florida
2016	Florida

Totals: Georgetown 7, Loyola 2, Syracuse 3, Florida 2, Syracuse 1, Notre Dame 1, Louisville 1.

Women's Golf

Notre Dame		
Notre Dame		
St. John's		
Louisville		
Louisville		
Notre Dame		
Louisville		
Louisville		
Notre Dame		
USF		
Notre Dame		
Seton Hall		
Seton Hall		
Seton Hall		
Totals: Notre Dame 5,		
Louisville 4, Seton Hall 3,		
's 1, USF 1.		

	Private S
Men's	Soccer
1982	Syracuse
1983	Connecticut
1984	Connecticut
1985	Syracuse
1986	Seton Hall
1987	Seton Hall
1988	Seton Hall
1989	Connecticut
1990	Boston College
1991	Seton Hall
1992	St. John's
1993	St. John's
1994	St. John's
1995	St. John's
1996	Notre Dame
	Rutgers
1998	St. John's
1999	Connecticut
	Boston College
2001	St. John's
2002	Boston College
2003	Notre Dame
2004	Connecticut
2005	Connecticut
2006	St. John's
2007	Connecticut
2008	USF
2009	St. John's
2010	Louisville
2011	St. John's
2012	Notre Dame
	Marquette
	Providence
	Georgetown
	St. John's 9,
	icut 7, Seton Hall 4,
	College 3,
Notre Da	ame 3, Syracuse 2,

Marquette 1, Providence 1,

Louisville 1, Georgetown 1,

Rutgers 1, USF 1.

Wome	n's Soccer
1993	Providence
1994	St. John's
1995	Notre Dame
1996	Notre Dame
1997	Notre Dame
1998	Notre Dame
1999	Notre Dame
2000	Notre Dame
2001	Notre Dame
2002	Connecticut
2003	Villanova
2004	Connecticut
2005	Notre Dame
2006	Notre Dame
2007	West Virginia
2008	Notre Dame
2009	Notre Dame
2010	West Virginia
2011	West Virginia
2012	Marquette
2013	Marquette
2014	DePaul
2015	Butler
	Notre Dame 11,
	ginia 3, Connecticut 2,
	te 2, Providence 1,
St. John	's 1, Villanova 1,

Cofthal'

DePaul 1, Butler 1.

Softball				
1990	Connecticut			
1991	Connecticut			
1992	Connecticut			
1993	Connecticut			
1994	Providence			
1995	Connecticut			
1996	Connecticut			
1997	Boston College			
1998	Boston College			
1999	Notre Dame			
2000	Notre Dame			
2001	Connecticut			
2002	Notre Dame			
2003	Notre Dame			
2004	Seton Hall			
2005	Seton Hall			
2006	Notre Dame			
2007	Louisville			
2008	DePaul			
2009	Notre Dame			
2010	Syracuse			
2011	Syracuse			
2012	Louisville			
2013	USF			
2014	DePaul			
2015	St. John's			
2016	Butler			
	Connecticut 7,			
	ıme 6, DePaul 2,			
Louisville 2, Seton Hall 2,				
Syracuse 2, St. John's 1, Butler				
1, USF 1	, Providence 1.			



Men's	Swimming	Women	i's Swimming	Men's	i	Wome	en's	Men's	Indoor
& Divi	ing	& Divin	•	Tenni		Tenni	s	Track	& Field
1980	Syracuse		Pittsburgh	1979	Boston College	1982	Syracuse	1980	Connecticut
1981	Villanova	1984 F	Pittsburgh	1980	St. John's	1983	Boston College	1981	Seton Hall
1992	Syracuse		Pittsburgh	1981	Boston College	1984	Syracuse	1982	Seton Hall
1983	Pittsburgh		Pittsburgh	1982	Boston College	1985	Syracuse	1983	Villanova
1984	Pittsburgh	1987 F	Pittsburgh	1983	Boston College	1986	Boston College	1984	Seton Hall
1985	Pittsburgh	1988 F	Pittsburgh	1984	Boston College	1987	Boston College	1985	Villanova
1986	Pittsburgh	1989 F	Pittsburgh	1985	Boston College	1988	Boston College	1986	Villanova
1987	Pittsburgh	1990 F	Pittsburgh	1986	Boston College	1989	Boston College	1987	Pittsburgh
1988	Pittsburgh	1991 F	Pittsburgh	1987	Boston College	1990	Boston College	1988	Georgetown
1989	Pittsburgh	1992 V	/illanova	1988	Boston College	1991	Miami	1989	Georgetown
1990	Pittsburgh	1993 V	/illanova	1989	Georgetown	1992	Miami	1990	Georgetown
1991	Pittsburgh	1994 V	/illanova	1990	Boston College	1993	Miami	1991	Georgetown
1992	Pittsburgh		/illanova	1991	St. John's	1995	Miami	1992	Syracuse
1993	Villanova	1996 V	/illanova	1993	Miami	1996	Notre Dame	1993	Seton Hall
1994	Pittsburgh	1997 N	Notre Dame	1994	Miami	1997	Notre Dame	1994	Georgetown
1995	Miami	1998 N	Notre Dame	1995	Miami	1998	Miami	1995	Georgetown
1996	Syracuse		Notre Dame	1996	Notre Dame	1999	Notre Dame	1996	Georgetown
1997	Pittsburgh	2000 N	Notre Dame	1997	Miami	2000	Miami	1997	Connecticut
1998	Pittsburgh		Notre Dame	1998	Miami	2001	Notre Dame	1998	Georgetown
1999	Pittsburgh		Notre Dame	1999	Notre Dame	2002	Miami	1999	Georgetown
2000	Pittsburgh		Notre Dame	2000	Miami	2003	Notre Dame	2000	Georgetown
2001	Pittsburgh		Notre Dame	2001	Miami	2004	Miami	2001	Georgetown
2002	Pittsburgh		Notre Dame	2002	Notre Dame	2005	Notre Dame	2002	Connecticut
2003	Pittsburgh		Notre Dame	2003	Miami	2006	Notre Dame	2003	Notre Dame
2004	Pittsburgh		Notre Dame	2004	Notre Dame	2007	USF	2004	Connecticut
2005	Notre Dame		Notre Dame	2005	Notre Dame	2008	Notre Dame	2005	Notre Dame
2006	Notre Dame		Notre Dame	2006	Louisville	2009	Notre Dame	2006	Connecticut
2007	West Virginia		Notre Dame	2007	Notre Dame	2010	Notre Dame	2007	Notre Dame
2008	Notre Dame		_ouisville	2008	Notre Dame	2011	Notre Dame	2008	Connecticut
2009	Notre Dame		_ouisville	2009	USF	2012	Notre Dame	2009	Connecticut
2010	Louisville		_ouisville	2010	Louisville	2013	Notre Dame	2010	Notre Dame
2011	Louisville		/illanova	2011	Louisville	2014	DePaul	2011	Connecticut
2012	Notre Dame		/illanova	2012	Louisville	2015	DePaul	2012	Notre Dame
2013	Notre Dame		/illanova	2013	Notre Dame	2016	Xavier	2013	Connecticut
2014	Xavier		otre Dame 14,	2014	St. John's		Notre Dame 13, Miami 8,	2014	Villanova
2015	Xavier		h 9, Villanova 8,	2015	St. John's		College 6, DePaul 2,	2015	Villanova
2016	Xavier	Louisville		2016	St. John's		I, USF 1, Syracuse 1.	2016	Villanova
	Pittsburgh 19,				Boston College 10,		-,: -, - ,		Georgetown 11,
	ame 6, Syracuse 3,				3, Notre Dame 8,			Connec	
	3, Villanova 2, Louisville				n's 5, Louisville 4,				ame 5, Villanova 5,
	t Virginia 1, Miami 1.				town 1, USF 1				all 4, Pittsburgh 1,
_,				200.00				Syracus	
								٥,, ۵٥۵٥	



Wome	n's Indoor	Men's	Outdoor	
Track	& Field	Track	& Field	
1983	Villanova	1981	Villanova	
1984	Villanova	1982	Connecticut	
1985	Villanova	1983	Villanova	
1986	Villanova	1984	Villanova	
1987	Villanova	1985	Villanova	
1988	Villanova	1986	Villanova	
1989	Pittsburgh	1987	St. John's	
1990	Villanova	1988	Georgetown	
1991	Villanova	1989	Pittsburgh	
1992	Georgetown	1990	Georgetown	
1993	Villanova	1991	Georgetown	
1994	Seton Hall	1992	Georgetown	
1995	Georgetown	1993	Georgetown	
1996	Georgetown	1994	Pittsburgh	
1997	Villanova	1995	Georgetown	
1998	Georgetown	1996	Georgetown	
1999	Pittsburgh	1997	Georgetown	
2000	Villanova	1998	Georgetown	
2001	Georgetown	1999	Georgetown	
2002	Notre Dame	2000	Notre Dame	
2003	Miami	2001	Georgetown	
2004	Miami	2002	Connecticut	
2005	Pittsburgh	2003	Notre Dame	
2006	Notre Dame	2004	Notre Dame	
2007	Georgetown	2005	Rutgers	
2008	Connecticut	2006	Notre Dame	
2009	Connecticut	2007	Louisville	
2010	Villanova	2008	Notre Dame	
2011	Louisville	2009	Notre Dame	
2012	Georgetown	2010	Notre Dame	
2013	Notre Dame	2011	Connecticut	
2014	Villanova	2012	Notre Dame	
2015	Villanova	2013	Connecticut	
2016	Marquette	2014	Villanova	
Totals: \	Villanova 13,	2015	Villanova	
	own 7, Pittsburgh 3,	2016	Marquette	
	ime 3, Connecticut 2,	Totals: Georgetown 11,		
	te 1, Miami 2, Louisville	Notre Da	ime 8, Villanova 7,	
1, Seton		Connect	icut 4, Pittsburgh 2,	

Men's	Outdoor	w
Track	& Field	T
1981	Villanova	19
1982	Connecticut	19
1983	Villanova	19
1984	Villanova	19
1985	Villanova	19
1986	Villanova	19
1987	St. John's	19
1988	Georgetown	19
1989	Pittsburgh	19
1990	Georgetown	19
1991	Georgetown	19
1992	Georgetown	19
1993	Georgetown	19
1994	Pittsburgh	19
1995	Georgetown	19
1996	Georgetown	19
1997	Georgetown	19
1998	Georgetown	20
1999	Georgetown	20
2000	Notre Dame	20
2001	Georgetown	20
2002	Connecticut	20
2003	Notre Dame	20
2004	Notre Dame	20
2005	Rutgers	20
2006	Notre Dame	20
2007	Louisville	20
2008	Notre Dame	20
2009	Notre Dame	20
2010	Notre Dame	20
2011	Connecticut	20
2012	Notre Dame	20
2013	Connecticut	20
2014	Villanova	20
2015	Villanova	To
2016	Marquette	6,
	Georgetown 11,	Co
	ame 8, Villanova 7,	No
	cicut 4, Pittsburgh 2, St.	Ma
	, Marquette1, Louisville	
1, Rutge	ers 1.	

Nome	n's Outdoor
	& Field
983	Villanova
984	Villanova
985	Villanova
986	Connecticut
987	Villanova
988	Villanova
989	Villanova
990	Pittsburgh
991	Pittsburgh
992	Georgetown
993	Seton Hall
994	Pittsburgh
995	Connecticut
996	Georgetown
997	Villanova
998	Miami
999	Miami
000	Villanova
001	Miami
002	Miami
003	Miami
004	Miami
005	Pittsburgh
006	Pittsburgh
007	Notre Dame
800	Louisville
009	Louisville
010	Louisville
011	Louisville
012	Louisville
013	Notre Dame
	Villanova
015	Villanova
	Marquette
otals: \	/illanova 10, Miami
	ville 5, Pittsburgh 5,
onnecti	icut 2, Georgetown 2
	me 2, Seton Hall 1,
1arquet	te 1.

Women's Volleyball 1982 Pittsburgh 1983 Providence 1984 Pittsburgh 1985 Providence 1986 Pittsburgh 1987 Providence 1988 Pittsburgh 1989 Pittsburgh 1990 Pittsburgh 1991 Pittsburgh 1992 Pittsburgh 1993 Pittsburgh 1994 Pittsburgh 1995 Notre Dame 1996 Notre Dame 1997 Notre Dame 1998 Notre Dame 1999 Georgetown 2000 Notre Dame 2001 Notre Dame 2002 Notre Dame 2003 Pittsburgh 2004 Notre Dame 2005 Notre Dame 2006 Louisville 2007 St. John's 2008 Louisville 2009 Louisville 2010 Louisville 2011 Cincinnati 2012 Louisville 2013 Marquette 2014 Creighton 2015 Creighton Totals: Pittsburgh 11, Notre Dame 9, Louisville 5,



Providence 3, Creighton 2,

Marquette 1, Cincinnati 1,

Georgetown 1, St. John's 1.

BIG EAST Presidents

























BIG EAST Athletic Directors























BIG EAST Notebook





VILLANOVA WON IT ALL

Villanova won the NCAA crown with a thrilling 77-74 win over North Carolina in Houston. Kris Jenkins' 3-pointer as time expired gave the Wildcats the victory. Ryan Arcidiacono was the Final Four MOP. Villanova was making its third appearance in the Final Four as a member of the BIG EAST. VU won the NCAA title in 1985, beating conference rival Georgetown 66-64 in Lexington, Ky. In 2009, the Wildcats lost in the semifinals to North Carolina 83-69 in

Detroit, Mich. Before the BIG EAST was formed in 1979-80, Villanova played in the Final Four in Houston's Astrodome where they lost 68-62 to UCLA in the title game.

BIG EAST TEAMS HAVE WON EIGHT NCAA TITLES

With Villanova's win, teams from the BIG EAST have captured the NCAA National Championship eight times and own an 8-5 record in title games, including when Villanova beat Georgetown 66-64 in 1985. The BIG EAST's NCAA Champions are: Georgetown ('84), Villanova ('85, '16), Connecticut ('99, '04, '11), Syracuse ('03) and Louisville ('13). This was the 37th season of BIG EAST basketball.

VILLANOVA ADVANCED TO HOUSTON THROUGH LOUISVILLE, BROOKLYN

Villanova knocked off No. 1 seed Kansas 64-59 in the final of the South Region in Louisville, Ky. Villanova had defeated Miami, Fla. 92-69 in the semifinal round. The Wildcats' Kris Jenkins was named the regional's Most Outstanding Player. He averaged 17.0 points and 6.5 rebounds in the two contests. Villanova won its first two NCAA games in Brooklyn, N.Y., defeating UNC-Asheville (86-56) and Iowa (87-68). The Wildcats have been the most successful team in the BIG EAST over the last three seasons. They have won the regular-season crown each year with a 16-2 league mark. Overall, they are 97-13 (.882).

BIG EAST PUT SIX IN THE POSTSEASON, COMPILED 9-4 NCAA MARK

For the second straight year, six of the 10 BIG EAST teams played in the postseason. Five—Villanova, Xavier, Seton Hall, Providence and Butler—went to the NCAAs and Creighton went to the NIT. In the three seasons of the BIG EAST's 10-team alignment, eight of the 10 teams have played in at least one NCAA Tournament. The BIG EAST has averaged five NCAA bids in the last three years. In 2016, BIG EAST teams compiled a 9-4 NCAA record. Creighton was 2-1 in the NIT.

VILLANOVA, XAVIER TOOK NO. 2 SEEDS

Villanova, the BIG EAST regular-season champion, and second-place Xavier each earned No. 2 seeds in the NCAA Tournament. Seton Hall, the BIG EAST Tournament winner, was a No. 6 seed. Providence and Butler were No. 9 seeds.

GAVITT TIPOFF GAMES START THE SEASON AGAIN

The Gavitt Tipoff Games, an annual early-season series played between the BIG EAST and the Big Ten Conferences, is in its second year in 2016-17. The series is named in honor of Dave Gavitt, founder of the BIG EAST and basketball visionary. It includes eight games during the first full week of the regular season with each conference playing at home four times.

This year's schedul Monday, Nov. 14	le:	
Villanova at Purdue	7:00	BTN
Tuesday, Nov. 15 Maryland at Georgetown Wisconsin at Creighton	6:30 8:30	FS1 FS1
Wednesday, Nov. 16 Northwestern at Butler	7:00	FS1
Thursday, Nov. 17 Providence at Ohio St. Rutgers at DePaul Seton Hall at Iowa	7:00 8:30 9:00	BTN FS1 BTN
Friday, Nov. 18 St. John's at Minnesota	9:00	BTN



SETON HALL CAPTURED BIG EAST TOURNEY CROWN

For the first time since 1993, Seton Hall won the BIG EAST Tournament title. The third-seeded Pirates edged No. 1 seed Villanova 69-67 in the final at a soldout Madison Square Garden on Saturday, March 12. The Hall's Isaiah Whitehead won the Dave Gavitt Trophy as the Most Outstanding Player. Head coach Kevin Willard shared BIG EAST Coach of the Year honors with Villanova's Jay Wright. The Pirates made their first NCAA appearance since 2006.

BIG EAST FINISHED NON-CONFERENCE PLAY WITH 96-30 MARK

BIG EAST squads compiled a 96-30 (.762) mark against non-conference competition in the regular season. The league was a combined 94-30 (.758) in the 2014-15 regular season.

SETON HALL CAPTURED BIG EAST TOURNAMENT CROWN

For the first time since 1993, Seton Hall won the BIG EAST Tournament title. The third-seeded Pirates edged No. 1 seed Villanova 69-67 in the final at a soldout Madison Square Garden on Saturday, March 12. The Hall's Isaiah Whitehead won the Dave Gavitt Trophy as the Most Outstanding Player. Head coach Kevin Willard shared BIG EAST Coach of the Year honors with Villanova's Jay Wright. The Pirates made their first NCAA appearance since 2006.

BIG EAST SCHOOLS ARE NCAA TOURNAMENT HOSTS

The BIG EAST and St. John's will co-host the 2017 East Regional of the NCAA Championship at Madison Square Garden. The BIG EAST and St. John's also hosted the East Regional at MSG in 2014. Marquette will be one of the sites for the First and Second rounds at the BMO Harris Bradley Center.

BIG EAST Notebook

NBA TOOK FOUR FROM BIG EAST

BIG EAST Player of the Year Kris Dunn of Providence and BIG EAST Freshman of the Year Henry Ellenson of Marquette were two of four BIG EAST standouts selected in the first round of the 2016 NBA Draft. Isaiah Whitehead of Seton Hall and Ben Bentil of Providence were chosen in the second round.

Dunn was taken fifth overall by the Minnesota Timberwolves. Ellenson went to the Detroit Pistons with the 18th selection. Whitehead was selected 42nd overall by the Utah Jazz, then traded to his hometown Brooklyn Nets. The Boston Celtics took Bentil with the 51st selection.



Dunn ranked fourth in the BIG

EAST in scoring with a 16.4 average last year. He led the league in steals and was fifth nationally with a 2.5 mark. Dunn was second in the BIG EAST in assists with a 6.4 mark and pulled down 5.7 rebounds per game. He also won his second straight BIG EAST Defensive Player of the Year Award. Dunn is the only guard in the history of the league to earn Defensive Player of the Year and Player of the Year honors in the same season and he did it twice.

Ellenson finished third in the BIG EAST in scoring with a 17.0 average and was first in rebounding at 9.7. He also earned All-BIG EAST First Team honors, becoming the first freshman to make the first team since Syracuse's Carmelo Anthony in 2002-03.

Whitehead led Seton Hall to a 25-9 record and the school's first NCAA appearance in 10 years. The guard won the Dave Gavitt Trophy as the BIG EAST Tournament's Most Outstanding Player.

Bentil led the BIG EAST in scoring in all games with a 21.2 average and won the league scoring crown with a 22.9 mark in



conference play. Bentil was a unanimous All-BIG EAST First Team selection and was named BIG EAST Most Improved Player.

CREIGHTON, MARQUETTE LED IN ATTENDANCE AGAIN

BIG EAST basketball fans continued their strong support of their respective teams in the 2015-16 season with Creighton and Marquette ranking among the top 25 schools in the nation.

Creighton ranked 10th in home attendance with an average crowd of 17,065 fans at the CenturyLink Center. It's the fifth straight season the Bluejays have been ranked in the top 10. Marquette was 21st with an average home attendance of 13,308 at the BMO Harris Bradley Center. Marquette has been ranked among the top 25 for the last 15 seasons.

As a conference, the BIG EAST ranked fifth for a third straight year with an average attendance of 9,595. The BIG EAST Tournament was fourth among conference postseason tournaments with an average crowd of 15,644 fans at Madison Square Garden.

After Creighton and Marquette, Xavier was 41st with an average of attendance of 10,281 at the Cintas Center. Providence ranked 44th with

an average of 9,703 fans going to the Dunkin' Donuts Center. Georgetown finished 51st with an average of 8,879 fans at the Verizon Center.

Butler and Villanova ranked 58th and 59th, respectively. Butler averaged 8,164 fans at Hinkle Fieldhouse, while Villanova averaged 8,119 fans while playing 13 games at The Pavilion and three games at Wells Fargo Center. Seton Hall was 67th with a 7,070 average followed by St. John's (71st-6,944) and DePaul (95th-5,513).

NATIONAL COACH OF THE YEAR HONORS FOR BIG EAST COACHES

The BIG EAST has enjoyed a long line of tremendous coaches and last year, Xavier's Chris Mack and Villanova's Jay Wright were recognized with national awards. Mack won the U.S. Basketball Writers Henry Iba Award as the top coach in the nation. Mack also was named CBS Sports National Coach of the Year and Basketball Times National Coach of the Year. Wright won the Naismith Trophy Coach of the Year award. Wright and Seton Hall's Kevin Willard shared BIG EAST Coach of the Year honors.

BIG EAST, ACC FORM OFFICIATING ALLIANCE

The BIG EAST and the Atlantic Coast Conference have formed an officiating alliance, which also includes the Atlantic 10 and Colonial Athletic Association.

The alliance enables the four conferences to work together on all officiating matters and will serve to enhance training, development, recruitment, retention and feedback for its basketball officials.

John Cahill, BIG EAST Supervisor of Officials, and Bryan Kersey, the ACC's Coordinator of Men's Basketball Officiating, both former top NCAA referees, will manage officiating operations for the alliance, which brings together two of the strongest officiating programs in college basketball. In 2015-16, 32 referees associated with the BIG EAST and ACC were selected to work in the NCAA Men's Basketball Tournament.

BIG EAST RETURNING CAREER LEADERS

The following BIG EAST returning players have the highest career totals in their respective categories (BIG EAST games only) going into league regular-season conference play in 2016-17.

Points	642	Billy Garrett Jr., DePaul
Scoring Average	15.89	Maurice Watson Jr., Creighton
Rebounds	361	Angel Delgado, Seton Hall
Rebounding Average	10.03	Angel Delgado, Seton Hall
3-point Field Goals	87	Kris Jenkins, Villanova
Assists	178	Billy Garrett Jr., DePaul
Assists Average	6.72	Maurice Watson Jr., Creighton
Blocks	57	Luke Fischer, Marquette
Blocks Average	2.83	Kassoum Yakwe, St. John's
Steals	43	Billy Garrett Jr., DePaul
Steals Average	1.61	Traci Carter, Marquette

Preseason Honors



VILLANOVA'S HART NAMED PRESEASON PLAYER OF THE YEAR; ST. JOHN'S PONDS SELECTED PRESEASON FRESHMAN OF THE YEAR

Villanova guard Josh Hart has been chosen the 2016-17 BIG EAST Preseason Player of the Year by a vote of the league's head coaches. St. John's guard Shamorie Ponds was tabbed Preseason Freshman of the Year. The coaches, who were not permitted to place their own players on their ballots, also chose an All-BIG EAST First Team, All-BIG EAST Second Team and All-BIG EAST Honorable Mention.

Hart, a 6-5 senior from Silver Spring, Md., already has collected numerous honors in his career. Last season, he was named to the NCAA All-Final Four Team after helping the Wildcats win the BIG EAST's eighth and Villanova's second national championship. He averaged 17.5 points and 8.0 rebounds in the two Final Four games. For the season, he averaged a team-leading 15.6 points and his 6.8 rebound mark led all guards in the BIG EAST. He was a unanimous All-BIG EAST First Team selection and was one of 15 finalists for the John Wooden Award.

As a sophomore, Hart won the Dave Gavitt Trophy as the Most Outstanding Player in the 2015 BIG EAST Tournament.

Ponds, a native of Brooklyn, N.Y., was a 2,000-point scorer at Thomas Jefferson High School and averaged 29 points, eight rebounds and six assists as a senior. A consensus top-50 recruit, he was named to the Jordan Brand All-America Team.

The Preseason All-BIG EAST First Team includes Villanova forward Kris Jenkins, a unanimous selection, Xavier guards Trevon Bluiett and Edmond Sumner, Butler forward Kelan Martin and Creighton guard Maurice Watson Jr.

Jenkins cemented a place in college basketball history when he hit a 3-pointer at the buzzer to beat North Carolina 77-74 in the national championship game. For the season, the 6-6 forward was second to Hart in scoring with a 13.6 average and ranked first among BIG EAST players with 100 3-point baskets.

The Xavier guard duo of Bluiett and Sumner helped lead the Musketeers to a 28-6 season, a second-place finish in BIG EAST play with a 14-4 record and a No. 2 seed in the NCAA Tournament. Bluiett averaged a team-high 15.1 points and garnered All-BIG EAST First Team honors. Sumner picked up BIG EAST All-Freshman Team accolades after averaging 11.0 points and 3.6 assists.

Butler's Martin became a force last year after earning a starting position at midseason. The 6-7 forward averaged 15.7 points and a team-high 6.8 rebounds. He earned All-BIG EAST Second Team honors while helping the Bulldogs to a 22-11 record and a second consecutive NCAA Tournament appearance.

Watson Jr. led the Bluejays in scoring with a 14.1 average and was first in the BIG EAST in assists with a 6.5 mark. The 2015-16 season was Watson Jr.'s first as a Bluejay after transferring from Boston U. The speedy point guard made the AII-BIG EAST Second Team.

The Preseason All-BIG EAST Second Team includes two seniors and three juniors. Guard Billy Garrett Jr. of DePaul and center Luke Fischer of Marquette are the seniors. Garrett Jr. averaged 12.6 points and 3.5 assists last year for the Blue Demons. In three seasons, he has scored 642 points in league games, the most among the BIG EAST's active players. Fischer averaged 12.1 points and 6.2 rebounds for the Golden Eagles. He ranked second in the league in field goal percentage, making 61.0 percent from the field.

Two of three juniors are from Seton Hall. Khadeen Carrington and Angel Delgado were critical contributors to the Pirate success that included winning the BIG EAST Tournament last March and gaining the school's first NCAA appearance since 2006. Carrington is the team's top returning scorer with a 14.1 mark. He also averaged 3.1 rebounds and 2.5 assists. Delgado, a 6-10 forward, was All-BIG EAST Honorable Mention after averaging 9.9 points, 9.3 rebounds and shooting 56.7 percent from the floor.

Georgetown forward Isaac Copeland, a 6-9 junior forward, has missed a game in his first two years with the Hoyas. Last year, he started every contest and averaged 11.1 points and 5.4 rebounds.

The Preseason All-BIG EAST Honorable Mention group include three selections—Creighton junior guard Marcus Foster, Georgetown junior forward L.J. Peak and Villanova sophomore guard Jalen Brunson.



BIG EAST Preseason Player of the Year

Josh Hart, Villanova G, Sr., 6-5, 215, Silver Spring, Md.

BIG EAST Preseason Freshman of the Year

Shamorie Ponds, St. John's G, Fr., 6-1, 165, Brooklyn, N.Y.

BIG EAST Preseason All-BIG EAST First Team

Kelan Martin, Butler F, Jr., 6-7, 220, Louisville, Ky. Maurice Watson Jr., Creighton, G, Sr., 5-10, 175, Philadelphia, Pa. Kris Jenkins, Villanova, F, Sr., 6-6, 235, Upper Marlboro, Md. Trevon Bluiett, Xavier G, Jr., 6-6, 205, Indianapolis, Ind. Edmond Sumner, Xavier G, So., 6-6, 183, Detroit, Mich.

BIG EAST Preseason All-BIG EAST Second Team

Billy Garrett, Jr., DePaul G, Sr., 6-6, 210, Chicago, III. Isaac Copeland, Georgetown F, Jr., 6-9, 220, Raleigh, N.C. Luke Fischer, Marquette C, Sr., 6-11, 250, Germantown, Wis. Khadeen Carrington, Seton Hall G, Jr., 6-4, 195, Brooklyn, N.Y. Angel Delgado, Seton Hall F, Jr., 6-10, 240, Bajos De Haina, D.R.

Preseason All-BIG EAST Honorable Mention

Marcus Foster, Creighton G, Jr., 6-3, 210, Wichita Falls, Texas L.J. Peak, Georgetown F, Jr., 6-5, 215, Gaffney, S.C. Jalen Brunson, Villanova G, So., 6-2, 190, Lincolnshire, III.

VILLANOVA PICKED UNANIMOUSLY AGAIN TO WIN IN COACHES' POLL

For the third straight year, Villanova has been selected unanimously to capture the BIG EAST regular-season crown in the BIG EAST Preseason Coaches' Poll. The Wildcats received all nine possible first-place votes from the league's head coaches and a total of 81 points in the poll. Coaches do not place their own teams on their ballots.

The Wildcats have proven to be the correct pick. They have been the outright regular-season champion in each of the past three seasons, compiling a 16-2 record each year. For 2016-17, coach Jay Wright's club will be aiming for an unprecedented fourth consecutive title. Last year, the team was the BIG EAST Tournament runner-up before marching on to win the NCAA Tournament title and capturing the eighth national championship in BIG EAST men's basketball history. For the second straight season, Villanova set a school record for victories, finishing with a 35-5 record.

The Wildcats return three starters from last year's squad. Junior guard Josh Hart leads a talented group of returnees. He averaged 15.5 points and 6.8 rebounds last year and was named to the NCAA All-Final Four Team. Junior forward Kris Jenkins, who hit the gamewinning 3-pointer at the buzzer of the national championship game against North Carolina, averaged 13.6 points and made a league-leading 100 3-point baskets. Sophomore guard Jalen Brunson averaged 9.6 points and made the BIG EAST All-Freshman Team.

Xavier was chosen for second place, the highest preseason position for the Musketeers as they begin their fourth year as a BIG EAST member. Xavier finished second to Villanova in the regular season with a 14-4 record and ended their campaign with a 28-6 overall record and a No. 9 ranking in the final Associated Press poll. This season, coach Chris Mack, who won three national Coach of the Year awards last year, can build around a backcourt that includes junior Trevon Bluiett and sophomore Edmond Sumner. Bluiett averaged 15.1 points and was named All-BIG EAST First Team. Sumner earned a spot on the BIG EAST All-Freshman Team after averaging 11.0 points and 3.6 assists.

Creighton is the coaches' pick for third place in the poll with 64 points. The Bluejays put together a 20-15 season in 2015-16 and advanced to the quarterfinal round of the NIT. Coach Greg McDermott's team finished 9-9 in BIG EAST play. This season, the Bluejays

can boast a strong backcourt that includes senior Maurice Watson Jr., who earned All-BIG EAST Second Team honors after averaging 14.1 points and a league-leading 6.5 assists. He will be joined by junior Marcus Foster, a transfer who was a double-figure scorer in two seasons at Kansas State.

Seton Hall and Georgetown tied for fourth place in the poll with 53 points. The Pirates finished last season winning nine of their last 11 regular-season games and going on to win the BIG EAST Tournament. The Hall finished 25-9 overall and made its first NCAA appearance since 2006. They return four junior starters. Guard Khadeen Carrington averaged 14.1 points. In the frontcourt, Angel Delgado averaged 9.9 points and his 9.3 rebound mark ranked second in the BIG EAST. Desi Rodriguez compiled a 12.4 scoring mark and Ismael Sanogo averaged 5.0 points and 7.2 rebounds. The Hoyas will be focused on bouncing back from a 15-18 campaign and a 7-11 BIG EAST mark. L.J. Peak and Isaac Copeland, a pair of junior forwards, have already enjoyed two productive seasons. Last year, Peak averaged 12.3 points and Copeland averaged 11.1 points and 5.4 rebounds. Peak shot 40.9 percent from 3-point range, which ranked third in the league. Center Bradley Haves averaged 8.7 points and 6.7 boards. Starting point guard Tre Campbell (4.1 ppg) also returns.

Butler was slotted for sixth place. The Bulldogs are coming off their second straight NCAA Tournament and finished 22-11 overall and 10-8 in the BIG EAST. Junior forward Kelan Martin emerged as an effective league player, averaging 15.7 points and 6.8 rebounds. He was an All-BIG EAST Second Team pick. Senior forward Andrew Chrabascz has been a solid three-year contributor. Last year, he averaged 10.7 points and 4.2 rebounds. Junior forward Tyler Wideman earned a starting role last year and averaged 7.8 points and 5.7 rebounds.

Marquette was picked for seventh place. Last year, with one of the nation's youngest rosters, the Golden Eagles put together a 20-13 season and an 8-10 league record. This season, Marquette has four starters back. Senior center Luke Fischer averaged 12.1 points, 6.2 rebounds and shot 60.8 percent from the field. Sophomore guard Haanif Cheatham impressed as a rookie by compiling an 11.8 scoring average and making the BIG EAST All-Freshman Team. Senior guard Jajuan

	Pts.
1. Villanova (9)	81
2. Xavier (1)	69
3. Creighton	64
4. Georgetown	53
Seton Hall	53
6. Butler	44
7. Marquette	35
8. St. John's	21
9. Providence	18
10. DePaul	12

Johnson averaged 10.2 points and sophomore guard Traci Carter earned a starting spot as a freshman, averaging 5.4 points.

St. John's was tabbed for eighth place. Last year, the Red Storm were very young, but four freshmen showed plenty of promise for new coach Chris Mullin. Forward Kassoum Yakwe led the BIG EAST in blocked shots with a 2.5 average. He also averaged 7.1 points and 5.3 rebounds. Classmate Yankuba Sima was second in blocks at 2.4 and averaged 7.3 points and 5.7 boards. Guard Federico Mussini compiled a 10.7 scoring mark and led the league in free throw shooting, making 86.2 percent. Guard Malik Ellison averaged 7.3 points.

Providence was selected ninth. The Friars are coming off their third straight NCAA appearance, a 24-11 overall record and a 10-8 mark in BIG EAST play. They must replace Kris Dunn, the BIG EAST Player and Defensive Player of the Year, and Ben Bentil, who won the BIG EAST Most Improved Player award. Both were NBA Draft picks. Junior forward Rodney Bullock returns after averaging 11.4 points and 6.8 rebounds. Guards Jalen Lindsey (7.9) and Kyron Cartwright (5.9) along with forward Ryan Fazekas (5.1) all have starting experience.

DePaul was picked 10th. Guard Billy Garrett Jr. figures to be the team's anchor. A former BIG EAST Rookie of the Year, the senior averaged 12.6 points and 3.5 assists last season. Backcourt partner Eli Cain made the BIG EAST All-Freshman Team after averaging 10.3 points. He was second in the league in field goal shooting at 42.5 percent. Coach Dave Leitao's group of newcomers mostly consist of candidates to strengthen the frontcourt.

The BIG EAST on Television



FOX SPORTS IS THE HOME FOR BIG EAST BASKETBALL

The BIG EAST television schedule features a fourth straight season of comprehensive coverage by FOX Sports, the league's national television partner. The league's continuing double round-robin competition culminates with the 35th BIG EAST Tournament played at Madison Square Garden. The schedule also includes a five-game BIG EAST Marathon on FS1 on Martin Luther King, Jr. Day.

This season, FS1 will carry close to 100 BIG EAST games nationally, and FOX broadcast network coverage of BIG EAST action will include 12 regular-season games, all on weekends. All 90 conference regular-season games will be nationally televised. Gus Johnson and Bill Raftery return to serve as the FOX Sports lead announce team.

The conference season begins Dec. 28 and Dec. 29. Four games will be played on the 28th, featuring Villanova, the 2016 NCAA national champion, hosting DePaul at The Pavilion. BIG EAST Tournament winner Seton Hall opens at Creighton; Xavier, the 2015-16 regular-season runner-up, hosts Providence; and Georgetown travels to Marquette. On the 29th, Butler plays St. John's at Carnesecca Arena.

The BIG EAST Marathon on MLK Day, Jan. 16, will showcase five league games televised consecutively on FS1. The Marathon begins with Marquette at Butler at noon ET and ends with Providence playing Georgetown in Washington, D.C. at the Verizon Center at 9 p.m.

CBS Sports and CBS Sports Network again will televise selected BIG EAST games, with CBS Sports carrying two games featuring BIG EAST teams and CBS Sports Network set to air a total of 18 conference-controlled contests.

FOX and FS1 will serve as the television home of the 2017 BIG EAST Tournament at Madison Square Garden on March 8-11. Held at the World's Most Famous Arena for the 35th consecutive year, the event is college basketball's longest running postseason conference tourney at the same venue.

Additionally, FS1 will telecast the four BIG EAST home contests in the second annual Gavitt Tipoff Games, a non-conference series between the BIG EAST and the Big Ten held during the first full week of the regular season. Those games are: Maryland at Georgetown and Wisconsin at Creighton on Nov. 15, Northwestern at Butler on Nov. 16 and Rutgers at DePaul on Nov. 17.







FS1 To Telecast Nearly 100 Games Nationally; New Year's Marathon Runs On Jan. 16



The BIG EAST on Television

HIGHLIGHTS OF THE 2016-17 SCHEDULE INCLUDE:

- BIG EAST coverage on FOX broadcast network includes nine regular-season league games and three non-league contests. The FOX broadcast network coverage begins with Xavier hosting Utah on Dec. 10. On Jan. 14. Georgetown meets old foe Connecticut at the Verizon Center. The other non-conference contest has Villanova hosting Virginia at the Wells Fargo Center on Sunday, Jan. 29. The first BIG EAST game of the FOX slate is Butler at Georgetown on Jan. 7. FOX will air a doubleheader on Feb. 11, with Marquette visiting Georgetown followed by Villanova at Xavier. A rematch of the BIG EAST Tournament Championship game will have Villanova at Seton Hall on Feb. 18 at 12:30 p.m. On March 4, the last day of the regular season, FOX will carry wildcard games at noon and at 2 or 2:30 p.m.
- CBS Sports again will broadcast two BIG EAST games: Georgetown at Xavier on Sunday, Jan. 22, and Villanova against Notre Dame on Dec. 10 in the Never Forget Tribute Classic at the Prudential Center in Newark, N.J. CBS Sports Network again will carry a strong lineup of BIG EAST play, including 15 conference games and three non-conference games. BIG EAST teams will also be featured in early season action on CBS Sports Network: Marquette vs. Vanderbilt on Nov. 11 in the Veterans Classic at the Naval Academy and Providence in the Emerald Coast Classic with coverage beginning on Nov. 25.

- The annual BIG EAST Marathon will be played on Martin Luther King, Jr. Day Monday, Jan. 16. The day begins with Marquette and Butler tipping off at noon ET, followed by Creighton at Xavier at 2 p.m. At 4:30 p.m., DePaul will play at St. John's in Carnesecca Arena. In a rematch of last year's BIG EAST Tournament final, Seton Hall plays Villanova at 6:30 p.m. The marathon ends with Providence playing at Georgetown in Washington, D.C. at 9 p.m.
- The 2016-17 regular season will come to a close on Saturday, March 4, with all 10 teams in action battling for seeding for the following week's BIG EAST Tournament at MSG. The matchups are: Seton Hall at Butler, Xavier at DePaul, Villanova at Georgetown, Creighton at Marquette and Providence at St. John's.
- For the second straight year, the BIG EAST Tournament final will be carried on FOX at 5:30 p.m. ET. The FS1 tourney coverage will begin with a first round-doubleheader on Wednesday, March 8. Quarterfinal doubleheaders will be played Thursday afternoon and evening, March 9. The semifinal doubleheader is held Friday, March 10, followed by the championship game on Saturday evening, March 11.
- FS2 and the FOX Sports Regional Networks will air games not carried by FOX, FS1, CBS and CBS Sports Network, including conference and non-conference contests.



FOX BROADCAST NETWORK SCHEDULE

		Time (ET)
Dec. 10	Utah at Xavier	5:30
Jan. 7	Butler at Georgetown	Noon
Jan. 14	Connecticut at Georgetown	Noon
Jan. 21	Providence at Villanova	Noon
Jan. 29	Virginia at Villanova	1:00
Feb. 4	Xavier at Creighton	3:00
Feb. 11	Marquette at Georgetown	
	Villanova at Xavier	2:30
Feb. 18	Villanova at Seton Hall	12:30
Feb. 25	Creighton at Villanova	3:00
Mar. 4	FOX Wildcard	Noon
	FOX Wildcard	2:30
Mar. 11	BIG EAST Championship Game	5:30



CBS SPORTS SCHEDULE

Dec. 10	Villanova vs. Notre DameNoon
Jan. 22	Georgetown at Xavier2:00



BIG EAST MARATHON JAN. 16 — ALL GAMES ON FS1

Marquette at Butler	Noon
Creighton at Xavier	2:00
DePaul at St. John's	4:30
Seton Hall at Villanova	6:30
Providence at Georgetown	9:00



BIG EAST DIGITAL NETWORK

BIG EAST basketball during the 2016-17 season will also be carried on the BIG EAST Digital Network. BEDN, launched in September 2014, is a dedicated section within FOX Sports GO, the mobile app that provides live streaming video of FOX Sports content at home or on-the-go. FOX Sports GO app users who are also subscribers of participating video providers can live stream men's basketball telecasts carried on the FOX broadcast network, FS1, FS2 and the FOX Sports Regional Networks. FOX Sports GO is currently available for iOS, Android, Kindle Fire tablets and Fire phones, select Windows devices, and on desktops throughFOXSportsGO.com. Streaming on FOX Sports GO is also now available on several connected devices, including Apple TV, Roku and Chromecast. Fans can download the mobile app for free from the iTunes App Store, Google Play, Amazon App Store and Windows Store.

BEDN will also carry 225 live streamed events, including every women's basketball conference game that is not carried by FOX Sports or CBS Sports Network. All BIG EAST championships will be carried on a FOX Sports channel or BEDN. BEDN content also will included highlights, selected news coverage and shoulder programming.

The BIG EAST on Television



BIG EAST GAMES ON TV

	Time (ET)	Network		Time (ET)	Network		Time (ET) Network
Wednesday, December 28	,		Sunday, January 22			Sunday, February 19	•	,
DePaul at Villanova	6:30	FS1	St. John's at Seton Hall	Noon	FS1	DePaul at Butler	1:30	FS1
Providence at Xavier	7:00	FSN	Georgetown at Xavier	2:00	CBS	Georgetown at Creighton	3:30	FS1
Seton Hall at Creighton	8:00	FS2	doorgotown at Marion	2.00	050	doorgotomii at oroigiitoii	0.00	101
Georgetown at Marquette	8:30	FS1	Tuesday, January 24			Tuesday, February 21		
deorgetown at marquette	0.00	101	Villanova at Marquette	8:00	FS1	St. John's at Marquette	7:00	FS1
Thursday, December 29			villatiova at marquette	0.00	101	St. John's at Marquette	7.00	101
Butler at St. John's CA	7:00	FS1	Wednesday, January 25			Wednesday, February 22		
Butlet at St. Juilli S	7:00	L91	St. John's at Providence	6:30	FS1	DePaul at Georgetown	7:00	CBSSN
0.1 .1.					FSN	Xavier at Seton Hall	7:00 7:00	FS1
Saturday, December 31	11 00	F01	Creighton at Georgetown	7:00				
Xavier at Georgetown	11:00 a.m.		Butler at Seton Hall	8:30	FS1	Butler at Villanova	9:00	FS1
Villanova at Creighton	1:00	FS1				Providence at Creighton	9:00	FSN
			Saturday, January 28		5011			
Sunday, January 1			Providence at Marquette	2:00	FSN	Saturday, February 25		
St. John's at DePaul	2:00	FS1	DePaul at Creighton	2:30	FS1	Georgetown at St. John's ™SG	Noon	FSN
Providence at Butler	3:00	CBSSN	Georgetown at Butler	8:00	CBSSN	Seton Hall at DePaul	2:00	FSN
Marquette at Seton Hall	4:30	FS1				Creighton at Villanova	3:00	FOX
·			Sunday, January 29			Marquette at Providence	4:00	CBSSN
Wednesday, January 4			Xavier at St. John's MSG	6:00	FS1			
Villanova at Butler	6:30	FS1	narior at our some	0.00	. 01	Sunday, February 26		
Georgetown at Providence	7:00	CBSSN	Tuesday, January 31			Butler at Xavier	1:00	FS1
Creighton at St. John's CA	8:30	FS1	Creighton at Butler	7:00	FS1	Butlet at Naviet	1.00	101
Creigitton at St. John S	0:30	L91		9:00	FS1	Tuesday, February 28		
0.1 .1. 1 7			Georgetown at DePaul	9:00	L91	Georgetown at Seton Hall	6:30	FS1
Saturday, January 7		F01/	Wadnaaday Fahruary 1					
Butler at Georgetown	Noon	FOX	Wednesday, February 1	7.00	F01	St. John's at Creighton	8:00	CBSSN
DePaul at Seton Hall	Noon	CBSSN	Villanova at Providence	7:00	FS1	DePaul at Providence	8:30	FS1
Creighton at Providence	2:00	CBSSN	Marquette at St. John's MSG	7:00	FS2			
St. John's at Xavier	2:30	FS1	Seton Hall at Xavier	9:00	FS1	Wednesday, March 1		
Marquette at Villanova	7:30	FS1				Marquette at Xavier	9:00	FS1
			Saturday, February 4					
Monday, January 9			Seton Hall at Georgetown	Noon	FS1	Saturday, March 4		
St. John's at Georgetown	6:30	FS1	Marquette at DePaul	2:00	FS1	Villanova at Georgetown	Noon	F0X/FS2
G			Xavier at Creighton	3:00	FOX	Providence at St. John's MSG	Noon	FOX/FS2
Tuesday, January 10			St. John's at Villanova WF	8:00	CBSSN	Seton Hall at Butler	2:30	FOX/FS2/FSN
Xavier at Villanova	6:30	FS1	50. 30 5 de 1a	0.00	0200	Xavier at DePaul	2:30	FOX/FS2/FSN
Providence at DePaul	9:00	FS1	Tuesday, February 7			Creighton at Marquette		FOX/FS2/FSN
	0.00	. 01	Georgetown at Villanova	7:00	FS1	o. o.gco. at mai quotto	2.00	. 07.7 . 027 . 0.1
Wednesday, January 11			Butler at Marquette	9:00	CBSSN			
Seton Hall at Marquette	7:00	FS1	Dutier at Marquette	3:00	ODSSIN			
Butler at Creighton	9:00	FS1	Wednesday, February 8					
Dutiel at Oleighton	3:00	131	DePaul at Xavier	c 20	FS1			
Saturday, January 14				6:30				
	Noon	ECM	Providence at Seton Hall	8:30	FS1			
Seton Hall at Providence	Noon	FSN	C-td F-b 11					
Villanova at St. John's MSG	Noon	FS1	Saturday, February 11					
Xavier at Butler	2:00	FS1	Seton Hall at St. John's MSG	Noon	CBSSN	3		
DePaul at Marquette	2:00	FSN	Marquette at Georgetown	Noon	FOX			
			Creighton at DePaul	2:00	FS1			
BIG EAST Marathon			Villanova at Xavier	2:30	FOX			ТМ
Monday, January 16			Butler at Providence	4:00	CBSSN			
Marquette at Butler	Noon	FS1						
Creighton at Xavier	2:00	FS1	Monday, February 13					
DePaul at St. John's CA	4:30	FS1	Villanova at DePaul	9:00	CBSSN			
Seton Hall at Villanova	6:30	FS1			-			
Providence at Georgetown	9:00	FS1	Wednesday, February 15					
	3.00		Xavier at Providence	6:30	FS1			
Saturday January 21			Creighton at Seton Hall	8:00	CBSSN			
Providence at Villanova	Noon	FOX	St. John's at Butler	8:30	FS1			
Butler at DePaul	2:00	FS1	ot. Joint o at Dutiel	0:00	1 31			
Marguette at Creighten	4.20 4.20	ГО1 ЕС1	Saturday Enhruary 19					

Saturday, February 18

Villanova at Seton Hall

Xavier at Marquette

12:30

8:00

FOX

CBSSN

Marquette at Creighton

4:30

FS1

DAY	DATE	TIME (ET)	GAME	TV	NOTES
Fri.	Nov. 11	6:30 6:30 7:00 7:00 9:00 TBD	Lafayette at Villanova Marquette vs. Vanderbilt Fairleigh Dickinson at Seton Hall ^{WG} Lehigh at Xavier UMKC at Creighton Bethune Cookman at St. John's ^{CA}	FS2 CBSSN FSN FSC FSN/FS2 FS2	Veteran's Classic (Navy Alumni Hall)
Sat.	Nov. 12	12:00 7:30	USC Upstate at Georgetown Northern Colorado at Butler	FS2 FS2	
Sun.	Nov. 13	2:00 7:00	Central Connecticut at Seton Hall Robert Morris at DePaul MCP	FS1 FS1	
Mon.	Nov. 14	6:30 7:00 7:00 7:00 8:30	Binghamton at St. John's Vermont at Providence Buffalo at Xavier Villanova at Purdue Howard at Marquette	FS1 FS2 CBSSN B10 FS1	Gavitt Games
Tue.	Nov. 15	6:30 8:30	Maryland at Georgetown Wisconsin at Creighton	FS1 FS1	Gavitt Games Gavitt Games
Wed.	Nov. 16	7:00	Northwestern at Butler	FS1	Gavitt Games
Thu.	Nov. 17	1:00 6:30 7:00 8:30 9:00 9:30 11:30	Xavier vs. Missouri Arkansas State at Georgetown MCD Providence at Ohio State Rutgers at DePaul Seton Hall at Iowa Marquette vs. Michigan MSG Villanova vs. Western Michigan	ESPNU FS1 B10 FS1 B10 ESPN2 ESPN2	Puerto Rico Tipoff Gavitt Games Gavitt Games Gavitt Games 2k Classic Charleston Classic
Fri.	Nov. 18	8:30 9:00 TBD TBD TBD	Creighton vs. Washington State St. John's at Minnesota Marquette vs. SMU/Pittsburgh MSG Villanova vs. UTEP/Wake Forest Xavier vs. Clemson/Davidson	BTN ESPN2 ESPN2/3 ESPNU	Paradise Jam 2K Classic Charleston Classic Puerto Rico Tip off
Sat.	Nov. 19	12:00 1:00 8:30	Grambling at Providence Bucknell at Butler Creighton vs. NC State/Montana	FS2 FSN CBSSN	Paradise Jam
Sun.	Nov. 20	1:30 TBD TBD	Milwaukee at DePaul Villanova vs. TBD Xavier vs. TBD	FS1 ESPN	
Mon.	Nov. 21	4:30 6:30 8:30 TBD	Georgetown vs. Oregon St. Francis NY at Providence Norfolk State at Butler Creighton vs. TBD	ESPN2 FS1 FS1 CBSSN	Maui Invitational
Tue.	Nov. 22	7:30 TBD	IUPUI at Marquette Georgetown vs. Wisconsin/Tennessee	FS1 ESPN2	Maui Invitational
Wed.	Nov. 23	7:00 7:00 8:00 TBD	College of Charleston at Villanova St. John's vs. Michigan State Missouri State at DePaul MCP Georgetown vs. TBD	FS1 AXS-TV FSN	Battle 4 Atlantis



DAY Thu.	DATE Nov. 24	TIME (ET) 8:00 8:30 TBD	GAME Butler vs. Vanderbilt Seton Hall vs. Florida St. John's vs. Baylor/VCU	TV FS1 ESPN2	NOTES Continental Tire Las Vegas Invitational Advocare Invitational Battle 4 Atlantis
Fri.	Nov. 25	9:30 10:30 TBD TBD	Providence vs. Memphis Butler vs Santa Clara or Arizona St. John's vs. TBD Seton Hall vs. Gonzaga/Quinnipiac	CBSSN FS1 ESPN2	Emerald Coast Classic Continental Tire Las Vegas Invitational Advocare Invitational
Sat.	Nov. 26	12:00 4:30 7:30 TBD	Northern Iowa at Xavier Loyola-Maryland at Creighton Houston Baptist at Marquette Providence vs. Iowa/Virginia	FSN FS2 FS2 CBSSN	Emerald Coast Classic
Sun.	Nov. 27	1:30 TBD	Howard at Georgetown Seton Hall vs. TBD	FS1	
Mon.	Nov. 28	9:00	Butler at Utah	P12	
Tue.	Nov. 29	6:30 6:30 8:30 TBA	Delaware State at St. John's ^{CA} North Dakota State at Xavier Buffalo at Creighton Villanova at Penn	FS2 FS1 FS1	
Wed.	Nov. 30	6:30 6:30 8:30 8:30	Coppin State at Georgetown New Hampshire at Providence Drake at DePaul Western Carolina at Marquette	FSN FS2 FSN FS2	
Thu.	Dec. 1	7:00	Columbia at Seton Hall	FS1	
Fri.	Dec. 2	8:00	St. John's at Tulane	ENews	
Sat.	Dec. 3	1:00 3:30 4:00 4:30 8:00 TBA	St. Joseph's at Villanova Xavier at Baylor Central Arkansas at Butler Rhode Island at Providence Akron at Creighton DePaul at Northwestern	CBSSN ESPN2 FS2 FSN FS2 B10	
Sun.	Dec. 4	1:30 2:00	Elon at Georgetown Marquette at Georgia	FS1 ESPNU	
Mon.	Dec. 5	6:30	CSUN at St. John's CA	FS1	
Tue.	Dec. 6	7:00 7:00 7:30 9:00 9:30	Brown at Providence Villanova at LaSalle Fresno State at Marquette Lamar at DePaul Seton Hall vs. Hawaii	FS2 ESPN2 CBSSN FSN FS1	
Wed.	Dec. 7	7:00 9:00 9:00 TBA	Seton Hall vs. California Creighton at Nebraska Xavier at Colorado Butler at Indiana State	FS1 B10 P12	
Thu.	Dec. 8	6:30	Fordham at St. John's ^{CA}	FS1	

DAY Sat.	DATE Dec. 10	TIME (ET) 12:00 12:00 2:00 2:00 2:30 4:30 5:30 11:30	GAME UMass at Providence Villanova vs. Notre Dame Wisconsin at Marquette Georgetown vs. LaSalle Longwood at Creighton Cincinnati at Butler Utah at Xavier DePaul vs. Temple	TV FS1 CBS FS1 ESPN2 FS2 FS1 FOX ESPNU	NOTES Hall of Fame Hall of Fame
Sun.	Dec. 11	12:00	St. John's vs. LIU Brooklyn ^{BC}	FS1	
Mon.	Dec. 12	9:00	Seton Hall vs. South Carolina MSG	FS1	Under Armour Classic
Tue.	Dec. 13	7:00	Temple at Villanova	FS1	
Wed.	Dec. 14	8:00	UIC at DePaul	FS1	
Sat.	Dec. 17	12:00 12:00 2:00 5:00 6:00 8:00	Wagner at Providence Georgetown at Syracuse Chicago State at DePaul Butler vs. Indiana Delaware at Seton Hall Oral Roberts at Creighton Wake Forest at Xavier	FS1 ESPN FS1 B10 FS2/FSN FS2 FS1	Crossroads Classic
Sun.	Dec. 18	11:00 a.m.	St. John's vs. Penn State MSG	FS1	Holiday Festival
Mon.	Dec. 19	7:00 9:00	St. Francis (Pa.) at Marquette SE Missouri State at DePaul	FS1 FS1	
Tue.	Dec. 20	6:30 8:30 9:00	Eastern Washington at Xavier Maine at Providence Creighton at Arizona State	FS1 FS1 ESPN2	
Wed.	Dec. 21	Noon 6:30 7:00 8:30	St. John's at Syracuse American at Villanova Vermont at Butler SIU-Edwardsville at Marquette	ESPNU FS1 FSN FS1	
Thu.	Dec. 22	6:30 8:30	UNC Greensboro at Georgetown DePaul vs. Wyoming	FS1 FS1	Continental Tire Las Vegas Classic
Fri.	Dec. 23	4:00 6:30 11:00	Providence at Boston College Rutgers at Seton Hall DePaul vs. USC/Missouri St	ESPNU FS1 FS1	Continental Tire Las Vegas Classic
Wed.	Dec. 28	6:30 7:00 8:00 8:30	DePaul at Villanova Providence at Xavier Seton Hall at Creighton Georgetown at Marquette	FS1 FSN FS2 FS1	
Thu.	Dec. 29	7:00	Butler at St. John's ^{CA}	FS1	
Sat.	Dec. 31	1:00	Villanova at Creighton	FS1	
Sat.	Dec. 31	11:00	Xavier at Georgetown	FS1	
Sun.	Jan. 1	2:00 3:00 4:30	St. John's at DePaul Providence at Butler Marquette at Seton Hall	FS1 CBSSN FS1	



DAY Wed.	DATE Jan. 4	TIME (ET) 6:30 7:00 8:30	GAME Villanova at Butler CA Georgetown at Providence Creighton at St. John's	TV FS1 CBSSN FS1	NOTES
Sat.	Jan. 7	12:00 12:00 2:00 2:30 7:30	Butler at Georgetown DePaul at Seton Hall Creighton at Providence St. John's at Xavier Marquette at Villanova WF	FOX CBSSN CBSSN FS1 FS1	
Mon.	Jan. 9	6:30	St. John's at Georgetown	FS1	
Tue.	Jan. 10	6:30 9:00	Xavier at Villanova Providence at DePaul	FS1 FS1	
Wed.	Jan. 11	7:00 9:00	Seton Hall at Marquette Butler at Creighton	FS1 FS1	
Sat.	Jan. 14	12:00 12:00 12:00 1:00 2:00	Connecticut at Georgetown Seton Hall at Providence Villanova at St. John's MSG Truman State at Creighton Xavier at Butler DePaul at Marquette	FOX FSN FS1 FS2 FS1 FSN	
Mon.	Jan. 16	12:00 2:00 4:30 6:30 9:00	Marquette at Butler Creighton at Xavier DePaul at St. John's ^{CA} Seton Hall at Villanova Providence at Georgetown	FS1 FS1 FS1 FS1	
Sat.	Jan. 21	12:00 2:00 4:30	Providence at Villanova ^{WF} Butler at DePaul Marquette at Creighton	F0X FS1 FS1	
Sun.	Jan. 22	12:00 2:00	St. John's at Seton Hall Georgetown at Xavier	FS1 CBS	
Tue.	Jan. 24	8:00	Villanova at Marquette	FS1	
Wed.	Jan. 25	6:30 7:00 8:30	St. John's at Providence Creighton at Georgetown Butler at Seton Hall	FS1 FSN FS1	
Thu.	Jan. 26	7:00	Xavier at Cincinnati	ESPN2	
Sat.	Jan. 28	2:00 2:30 8:00	Providence at Marquette DePaul at Creighton Georgetown at Butler	FSN FS1 CBSSN	
Sun.	Jan. 29	12:00 6:00	Virginia at Villanova ^{WF} Xavier at St. John's ^{MSG}	FOX FS1	
Tue.	Jan. 31	7:00 9:00	Creighton at Butler Georgetown at DePaul	FS1 FS1	
Wed.	Feb. 1	7:00 7:00 9:00	Villanova at Providence Marquette at St. John's MSG Seton Hall at Xavier	F\$1 F\$2 F\$1	

DAY Sat.	DATE Feb. 4	TIME (ET) 12:00 2:00 3:00 8:00	GAME Seton Hall at Georgetown Marquette at DePaul Xavier at Creighton St. John's at Villanova WF	TV FS1 FS1 FOX CBSSN	NOTES
Tue.	Feb. 7	7:00 9:00	Georgetown at Villanova Butler at Marquette	FS1 CBSSN	
Wed.	Feb. 8	6:30 8:30	DePaul at Xavier Providence at Seton Hall	FS1 FS1	
Sat.	Feb. 11	12:00 12:00 2:00 2:30 4:00	Marquette at Georgetown Seton Hall at St. John's MSG Creighton at DePaul Villanova at Xavier Butler at Providence	FOX CBSSN FS1 FOX CBSSN	
Mon.	Feb. 13	9:00	Villanova at DePaul	CBSSN	
Wed.	Feb. 15	6:30 8:00 8:30	Xavier at Providence Creighton at Seton Hall St. John's at Butler	FS1 CBSSN FS1	
Sat.	Feb. 18	12:30 8:00	Villanova at Seton Hall Xavier at Marquette	FOX CBSSN	
Sun.	Feb. 19	1:30 3:30	DePaul at Butler Georgetown at Creighton	FS1 FS1	
Tue.	Feb. 21	8:00	St. John's at Marquette	FS1	
Wed.	Feb. 22	7:00 7:00 9:00 9:00	DePaul at Georgetown Xavier at Seton Hall Providence at Creighton Butler at Villanova	CBSSN FS1 FSN FS1	
Sat.	Feb. 25	12:00 2:00 3:00 4:00	Georgetown at St. John's MSG Seton Hall at DePaul Creighton at Villanova Marquette at Providence	FSN FSN FOX CBSSN	
Sun.	Feb. 26	3:30	Butler at Xavier	FS1	
Tue.	Feb. 28	6:30 8:00 8:30	Georgetown at Seton Hall St. John's at Creighton DePaul at Providence	FS1 CBSSN FS1	
Wed.	Mar. 1	9:00	Marquette at Xavier	FS1	
Sat.	Mar. 4	12:00 12:00 2:00 2:30 2:30	Villanova at Georgetown Providence at St. John's ^{MSG} Xavier at DePaul Seton Hall at Butler Creighton at Marquette	FOX/FS2 FOX/FS2 FOX/FS2/FSN FOX/FS2/FSN FOX/FS2/FSN	



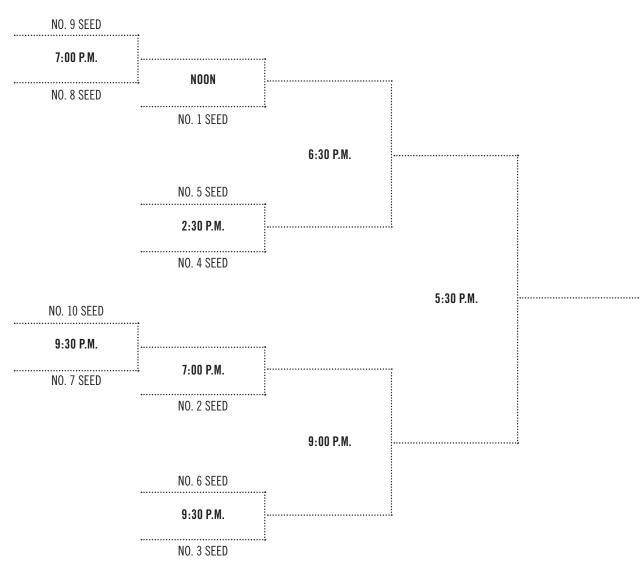
2017 BIG EAST MEN'S BASKETBALL CHAMPIONSHIP

March 8-11 • Madison Square Garden • New York City

The First Round, Quarterfinal and Semifinal Rounds will be televised by FS1.

The Championship Game will be televised by FOX.

FIRST ROUND Wednesday March 8 QUARTERFINALS Thursday March 9 SEMIFINALS Friday March 10 FINAL Saturday March 11







NCAA Championship

FIRST FOUR

Tuesday and Wednesday, March 14 and 15 University of Dayton Arena Dayton, OH Host: University of Dayton

FIRST AND SECOND ROUNDS

Thursday and Saturday, March 16-18

Key Bank Center, Buffalo, NY Host: Metro Atlantic Athletic Conference

BMO Harris Bradley Center, Milwaukee, WI Host: Marquette University

Amway Center, Orlando, FL Host: University of Central Florida / Stetson University

EnergySolutions Arena, Salt Lake City, UT Host: University of Utah

Friday and Sunday, March 17-19

TBD Host: TBD

Bankers Life Fieldhouse, Indianapolis, IN Host: Horizon League / IUPUI

BOK Center, Tulsa, OK Host: University of Tulsa

Sacramento Entertainment and Sports Center, Sacramento, CA Host: California State University, Sacramento

REGIONALS

Thursday and Saturday March 23 and 25

Sprint Center, Kansas City, MO Host: Big 12 Conference

SAP Center, San Jose, CA Host: Pac-12 Conference

Friday and Sunday March 24 and 26

FedEX Forum, Memphis, TN Host: University of Memphis

Madison Square Garden, New York, NY Host: St. John's University and BIG EAST Conference


FINAL FOUR

Saturday and Monday April 1 and 3

University of Phoenix Stadium, Phoenix, AZ Host: Arizona State University







BIG EAST Officials Bureau



The BIG EAST Conference has operated its own officials bureau since 1983. After a storied career as a game official, John Cahill is in his third year of serving as the Cooridnator of Men's Basketball Officiating. The BIG EAST retains the nation's top officials for both conference and nonconference games. Officials affiliated with the BIG EAST Conference include the following:

JEFFREY ANDERSON

West Henrietta. NY

CLARENCE ARMSTRONG

New Castle, DE

ROGER AYERS, JR.

Roanoke, VA

BO BOROSKI

Indianapolis, IN

JAMES BREEDING

Louisville, KY

EVON BURROUGHS

Pembroke, MA

TONY CHIAZZA

Wheeling, WV

JEFF CLARK

Cheltenham, PA

TIM CLOUGHERTY

Raleigh, NC

ED CORBETT

Yonkers, NY

WILLIAM COVINGTON,

JR

High Point, NC

DON DAILY

Atkins, AR

BRIAN DORSEY

West Caldwell, NJ

PAT DRISCOLL

Syracuse, NY

MIKE EADES

Princeton, WV

TOM EADES

Gallatin, TX

GREG EVANS

Hermitage, PA

NATHAN FARRELL

Delmar, NY

ANTHONY FRANKLIN

Fort Mill, SC

JOHN GAFFNEY

Westwood, MA

TONY GREENE

Atlanta, GA

BRENT HAMPTON

Cynthiana, KY

JOHN HIGGINS

Omaha, NE

LES JONES

Chesapeake, VA

JOE LINDSAY

Harleysville, PA

JAMIE LUCKIE

Charlotte, NC

STEVE MCJUNKINS

Bedford, OH

MIKE NANCE

Sharpsburg, GA

RAY NATILI

Davidson, NC

TIM NESTOR

Bermuda Run. NC

BRIAN O'CONNELL

Middletown, NJ

TERRY OGLESBY

Maryville, MO

MATT POTTER

Beaver Falls. PA

GARY PRAGER

Staten Island, NY



ROB RILEY

Hamilton, NJ

MIKE ROBERTS

Atlanta, GA

WALLY RUTECKI

Springfield, PA

DOUG SHOWS

Rome, GA

LAMAR SIMPSON

Wheaton, IL

ALFRED SMITH

Louisville, KY

MICHAEL STEPHENS

Cranston, RI

MIKE STUART

Maryville, TN

PAUL SZELC

Austin, TX

EARL WALTON

Bowie, MD









QUICK FACTS

Location: Indianapolis, IN Enrollment: 4,271 Founded: 1855 Nickname: Bulldogs Colors: Blue and White

Home Court: Hinkle Fieldhouse (9,100)

COACHING STAFF

Head Coach

Chris Holtmann (Taylor '94) Office Phone: (317) 940-9377

Assistant Coaches

Terry Johnson (IPFW '98) Mike Schrage (Indiana '98) Ryan Pedon (Wooster '00)

ADMINISTRATION

President

James M. Danko

Director of Athletics

Barry Collier

Athletics Phone: (370) 940-9375

Sports Communications Director

John Dedman

Office (317) 940-9414 Mobile (317) 491-5462 e-mail jdedman@butler.edu

2016-17 SCHEDULE

NOVEMBER

140 A	LINDLI	
12	Northern Colorado (FS2)	7:30
Gavi	itt Tipoff Games	
16	Northwesterrn (FS1)	7:00
Con	tinental Tire Las Vegas Invitational	
19	Bucknell (FSN)	
21	Norfolk State (FS1)	
24	vs. Vanderbilt (FS1)	
25	vs. Arizona/Santa Clara (FS1)	
28	at Utah (PAC12)	9:00
DEC	EMBER	
3	Central Arkansas (FS2)	
7	at Indiana State	
10	Cincinnati (FS1)	4:30
Cros	sroads Classic, Indianapolis, Ind.	
17	vs. Indiana (BTN)	
21	Vermont (FSN)	
29	AT ST. JOHN'S CA (FS1)	7:00
JAN	JARY	
1	PROVIDENCE (CBSSN)	
4	VILLANOVA (FS1)	
7	AT GEORGETOWN (FOX)	
11	AT CREIGHTON (FS1)	
14	XAVIER (FS1)	
16	MARQUETTE (FS1)	
21	AT DEPAUL (FS1)	
25	AT SETON HALL (FS1)	
28	GEORGETOWN (CBSSN)	
31	CREIGHTON (FS1)	7:00
	RUARY	
7	AT MARQUETTE (CBSSN)	
11	AT PROVIDENCE (CBSSN)	
15	ST. JOHN'S (FS1)	
19	DEPAUL (FS1)	
22	AT VILLANOVA (FS1)	
26	AT XAVIER (FS1)	3:30
MAR		
4	SETON HALL (FOX/FS2/FSN)	2:30
CA Car	nesecca Arena; All times are Eastern.	

BULLDOGS PREVIEW

The Big Picture:

Last season, the Bulldogs put together their second straight 20-win campaign. which included two NCAA Tournament games. Butler finished 22-11 overall and tied for fourth place in the BIG EAST with a 10-8 mark. The Bulldogs have made the NCAA Tournament in eight of the last 10 years and have posted at least 20 wins 10 times in the last 11 seasons. In just two years as head coach, Chris Holtmann has continued the Butler tradition of excellence. This year, he will have to find a way to replace the productive backcourt of Kellen Dunham and Roosevelt Jones, but a solid core of returning players led by emerging star Kelan Martin has Holtmann and the Bulldogs optimistic again.

Who's Back:

Junior Kelan Martin had a breakout season last year and earned All-BIG EAST Second Team honors. He averaged 15.7 points and a team high 6.8 rebounds despite not earning a regular starting role until midseason. The 6-7 forward is the BIG EAST's top returning scorer. Also at forward, rugged Tyler Wideman advanced into a starter's role last year. He averaged 7.8 points and 5.7 rebounds while ranking fourth in the league in blocks with a 1.5 mark. The other returning starter is 6-7 senior Andrew Chrabascz, who has been a three-year contributor. Last season, he averaged 10.7 points and 4.2 boards. Senior point guard Tyler Lewis averaged 5.9 points and shot 38.7 percent from 3-point range in 16 starts. Sophomore center Nate Fowler (1.2, 1.3) was used in a reserve role.

Who's Gone:

The backcourt of Kellen Dunham and Roosevelt Jones has graduated. Dunham, who earned all-conference honors in each of his three BIG EAST seasons, averaged a team-leading 16.2 points, which ranked fifth in the league. Jones, one of the most versatile players in the league, averaged 13.8 points, 6.6 rebounds, 4.7 assists and 1.5 steals. He was an All-BIG EAST Second Team pick last season. Jones and Dunham were also 1-2 in minutes played. Reserve guard Jordan Gathers (4.1 ppg), and forwards Austin Etherington (3.7) and Jackson Davis (2.5) also departed.

Storylines:

While Holtmann has kept the Bulldogs successful, he has also transformed the team offensively. Last year, the Bulldogs were second in the BIG EAST in scoring offense, averaging 79.9 points per game. In 2013-14, they averaged 68.5. Martin should be a strong contender for repeat allconference honors. Chrabascz and Wideman are experienced and productive frontcourt contributors. A pair of transfers may help in the backcourt. Senior Kethan Savage, from George Washington, averaged 11.7 points two seasons ago and Avery Woodson, a graduate transfer from Memphis, averaged 9.6 points and shot 43 percent from 3-point range. Four freshmen also will push to be noticed, including 6-6 wing Sean McDermott, who was a redshirt last season.

20	15-16 STATIST	'IC	5				TOTAL			3-PTS				R	EBOUN	IDS									
##	Player	GP	GS	Min	Avg	FG	FGA	Pct	3FG	FGA	Pct	FT	FTA Pct	Off	Def	Tot	Avg	PF	F0	Α	TO	Blk	Stl	Pts	Avg
24	DUNHAM, Kellen	33	32	1069	32.4	166	379	.438	87	203	.429	116	138 .84	. 15	67	82	2.5	55	0	50	50	3	22	535	16.2
	Conference-Only	18	17	614	34.1	92	199	.462	49	99	.495	67	86 .779	10	40	50	2.8	32	0	29	29	1	12	300	16.7
30	MARTIN, Kelan	33	14	935	28.3	183	409	.447	46	122	.377	105	138 .76		172	224	6.8	88	1	36	54	18	25	517	15.7
	Conference-Only	18	11	576	32.0	109	266	.410	25	75	.333	73	93 .78		104	137	7.6	47	0	18	27	13	14	316	17.6
21	JONES, Roosevelt	33	33	1109	33.6	166	355	.468	1	1	1.000	123	182 .67		151	218	6.6	82	3	154	77	13	50	456	13.8
	Conference-Only	18	18	630	35.0	95	197	.482	1	1	1.000	72	102 .70		80	107	5.9	48	2	81	48	7	26	263	14.6
45	CHRABASCZ, Andrew	33	31	996	30.2	128	259	.494	24	65	.369	72	91 .79		89	137	4.2	83	2	64	31	15	33	352	10.7
	Conference-Only	18	16	558	31.0	52	130	.400	12	37	.324	39	48 .813		46	71	3.9	43	1	31	21	8	16	155	8.6
04	WIDEMAN, Tyler	33	33	806	24.4	98	162	.605	0	1	.000	61	101 .604		115	187	5.7	114	7	27	35	49	34	257	7.8
	Conference-Only	18	18	451	25.1	45	80	.563	0	1	.000	27	49 .55		57	98	5.4	68	6	18	21	30	19	117	6.5
01	LEWIS, Tyler	29	16	553	19.1	53	137	.387	19	65	.292	46	54 .852		36	43	1.5	45	1	82	23	0	21	171	5.9
	Conference-Only	14	4	220	15.7	16	51	.314	7	28	.250	14	18 .778		10	10	0.7	25	1	30	8	0	8	53	3.8
05	GATHERS, Jordan	33	4	433	13.1	48	119	.403	30	76	.395	10	18 .550		33	41	1.2	55	2	25	20	1	14	136	4.1
	Conference-Only	18	4	221	12.3	22	67	.328	15	44	.341	5	6 .833		18	25	1.4	30	1	13	14	1	7	64	3.6
00	ETHERINGTON, Austin		2	366	12.2	36	68	.529	22	50	.440	18	28 .643		43	54	1.8	60	2	15	20	3	18	112	3.7
	Conference-Only	16	2	209	13.1	20	36	.556	15	30	.500	16	22 .72		24	32	2.0	36	1	7	10	3	7	71	4.4
13	DAVIS, Jackson	25	0	142	5.7	25	45	.556	0	1	.000	12	17 .700		32	41	1.6	30	0	2	10	4	7	62	2.5
	Conference-Only	14	0	69	4.9	7	17	.412	0	0	.000	2	4 .500		11	17	1.2	18	0	2	4	2	5	16	1.1
51	FOWLER, Nate	20	0	125	6.3	10	18	.556	2	3	.667	1	3 .333		15	26	1.3	29	1	4	7	1	2	23	1.2
	Conference-Only	12	0	53	4.4	0	3	.000	0	1	.000	1	2 .500		4	5	0.4	13	1	1	4	0	2	1	0.1
10	PETTUS, Trey	10	0	41	4.1	2	8	.250	2	4	.500	2	4 .500		5	6	0.6	2	0	6	0	0	1	8	0.8
	Conference-Only	5	0	10	2.0	0	0	.000	0	0	.000	0	0 .000		1	1	0.2	1	0	0	0	0	0	0	0.0
25	BENNETT, Steven	13	0	50	3.8	3	10	.300	3	10	.300	0	0 .000	_	6	7	0.5	3	0	3	3	0	0	9	0.7
	Conference-Only	7	0	14	2.0	1	2	.500	1	2	.500	0	0 .000		1	2	0.3	0	0	0	1	0	0	3	0.4
	TEAM													64	55	119	3.6	2			5				
	Conference-Only						4000							31	27	58	3.2	2			1	40-			
	Total	33				918	1969	.466	236	601	.393	566	774 .73			1185		648		468		107		2638	79.9
	Conference-Only	18				459	1048	.438	125	318	.393	316	430 .73					363	13	230	188	65		1359	75.5
	Opponents	33				818	1879	.435	231	683	.338	477	672 .710			1082		673	-			145		2344	71.0
	Conference-Only	18				448	1001	.448	130	364	.357	276	389 .710	165	445	610	33.9	372	8	243	241	93	84	1302	72.3

2016-17 ROSTER

No.	Name	Pos.	Ht.	Wt.	Yr.	Hometown/Previous School
20	Henry Baddley	G/F	6-4	175	Fr.	Wadsworth, Ohio / St. Vincent-St. Mary
3	Kamar Baldwin	G	6-0	170	Fr.	Winder, Ga. / Apalachee
25	Steven Bennett	G	6-3	190	Sr.	New Castle, Ind. / Chrysler
50	Joey Brunk	F/C	6-11	240	Fr.	Indianapolis, Ind. / Southport
45	Andrew Chrabascz	F	6-7	230	Sr.	Portsmouth, R.I. / Cushing Academy
51	Nate Fowler	С	6-10	240	So.	Cincinnati, Ohio / Moeller
1	Tyler Lewis	G	5-11	170	Sr.	Statesville, N.C. /North Carolina State
30	Kelan Martin	F	6-7	220	Jr.	Louisville, Ky. / Ballard
10	Trey Pettus	G	6-4	200	Sr.	St. Louis, Mo. / MICDS
22	Sean McDermott	G/F	6-6	190	Fr.	Pendleton, Ind. / Pendleton Heights
11	Kethan Savage	G	6-3	205	Sr.	Fairfax, Va. /George Washington
4	Tyler Wideman	F	6-8	240	Jr.	Schererville, Ind. / Lake Central
0	Avery Woodson	G	6-2	190	Gr.	Waynesboro, Miss. /Memphis

2016-17 NEWCOMERS

Henry Baddley, G/F, Fr., 6-4, 175 Wadsworth, Ohio/St. Vincent-St. Mary

• Led his high school team to state runner-up finish and 26-4 record.

Kamar Baldwin, G, Fr., 6-0, 170 Winder, Ga./Appalachia

• Scored 2,593 points in his high school career.

Joey Brunk, F/C, Fr., 6-11, 240 Indianapolis, Ind./Southport

• Was one of three finalists for Indiana's Mr. Basketball.

Sean McDermott, G-F, R-Fr., 6-6, 190 Pendleton, Ind./Pendleton Heights

• Named an Indiana All-Star in 2015 and was redshirted in 2015-16.

Kethan Savage, G, R-Sr., 6-3, 205 Fairfax, Va./George Washington

• A transfer, he averaged 11.7 points in 2014-15.

Avery Woodson, G, Gr., 6-2, 190 Waynesboro, Miss./U. of Memphis

• A graduate transfer, he shot 40.5 percent from 3-point range in two years.





HEAD COACH CHRIS HOLTMANN

Hired at Butler: Hired as Butler's full time head coach on Jan. 2, 2015.

Coaching File: Interim head coach, Butler, (Oct. 2, 2014-Jan. 2, 2015); Assistant coach, Butler, 2013-14; Head coach, Gardner-Webb, 2010-13; Assistant coach, Ohio U., 2008-10; Assistant coach/Associate head coach, Gardner-Webb 2003-08; Assistant coach, Taylor Univ., 1999-2003; Assistant coach, Geneva College, 1998-99; Graduate assistant, Taylor, 1997-98.

Highlights: 2016 NCAA (second round); 2015 NCAA (third round); Finalist for Naismith Coach of the Year and Jim Phelan Coach of the Year awards; Led Gardner-Webb to 21-13 mark in 2012-13 and a bid to the CoolegeInsider.com tournament. Was named Big South Coach of the Year and NABC Districk 3 Coach of the Year. Was an assistant on Ohio's 2010 Mid-American Conference Tournament champion team which upset Georgetown in the opening round of the NCAA Tournament.

Playing File: Was an NAIA All-American guard at Taylor University and led the team to a 25-9 record, a No. 1 national ranking and a berth in the 1994 NAIA Tournament.

Education: B.A., Taylor, Psychology, 1994. M.A., Ball State, Athletic Administration, 2000.

Personal: Native of Nicholasville, Ky. Birthdate: 11-11-71. He and his wife Lori have one daughter, Nora Jane.

HOLTMANN'S RECORD

Career Record (five years)	89-76 (.539)
Butler Record (two years)	45-22 (.672)
BIG EAST Regular Season Record (two years)	22-14 (.611)
BIG EAST Tournament Record (two years)	0-2 (.000)
BIG EAST Overall Record (two years)	22-16 (.579)
NCAA Record (two appearances)	2_2 (500)
NIT Record	
CIT Record (one appearance)	

YEAR-BY-YEAR

		Overall	Conference	Conf. Tourn.	Postseason	
2010-11	Gardner-Webb	11-21	6-12/9th	0-1		
2011-12	Gardner-Webb	12-20	6-12/10th	0-1		
2012-13	Gardner-Webb	21-13	11-5/2nd (So.Div	.) 1-1	CIT 0-1	
2014-15	Butler	23-11	12-6/T2nd	0-1	NCAA 1-1	
2015-16	Butler	22-11	10-8/T4th	0-1	NCAA 1-1	

REGULAR SEASON GAMES

Home Record: 14-13

Best Home Record: 6-3 in 2014-15 and 2015-16

Worst Home Record: 2-7 in 2013-14 Most Consecutive Home Wins: 5 in 2014-15 Most Consecutive Home Losses: 4 in 2013-14

Road Record: 12-15

Best Road Record: 6-3 in 2014-15 Worst Road Record: 2-7 in 2013-14 Most Consecutive Road Wins: 2 in 2015-16 Most Consecutive Road Losses: 3 in 2015-16 Longest Winning Streak: 4 in 2013-14 Longest Losing Streak: 7 games in 2013-14

BIG EAST REGULAR SEASON RESULTS

Year	Won-Lost	Home	Away	Finish	Championship Seed
2013-14	4-14	2-7	2-7	9th	#9
2014-15	12-6	6-3	6-3	T2nd	#3
2015-16	10-8	6-3	4-5	T4th	#5

BIG EAST CHAMPIONSHIP RESULTS (2013-16)

VS.	Won	Lost
Providence	0	1
Seton Hall	0	1
Xavier	0	1
Total	0	3

2015-16 RESULTS (22-11, 10-8 BIG EAST)

(HOME: 13-3/AWAY: 5-5/NEUTRAL: 4-3)

				Attendance	High Scorer/Rebounde
NOVEMB	BER				
14		Citadel	W, 144-71	8,440	Dunham 24/Jones 11
Puerto F				1 001	T 10.11 10
19	VS.	Missouri State	W, 93-59	1,601	Two with 18/Jones 10
20	VS.	Temple	W, 74-69	1,814	Two with 16/Jones 11
22	VS.	Miami, Fla.	L, 85-75	5,309	Dunham 23/Wideman 10
28		SIU-Edwardsville	W, 89-73	7,026	Dunham 32/Two with 6
DECEME	BER				
2	at	Cincinnati	W, 78-76	11,125	Dunham 24/Wideman 9
5		Indiana State	W, 85-71	8,142	Martin 24/Jones 7
7		VMI	W, 93-66	6,202	Martin 20/Two with 8
12		Tennessee	W, 94-86	9,100	Martin 25/Martin 11
Crossro	ads Cla	assic, Indianapolis, Ind.			
19	VS.	Purdue	W, 74-68	19,156	Jones 19/Jones 11
22		Southern Utah	W, 88-52	7,128	Wideman 15/Jones 10
28		IUPUI	W, 92-54	8,210	Martin 19/Two with 6
31		PROVIDENCE	L, 81-73	9,100	Martin 10/Martin 9
JANUAR	Y				
2	at	XAVIER	L, 88-69	10,498	Jones 14/Martin 7
5	at	DE PAUL	W, 77-72	5,427	Dunham 24/Wideman 5
10		VILLANOVA	L, 60-55	9,144	Jones 20/Wideman 6
16		ST. JOHN'S	W, 78-58	9,144	Dunham 24/Martin 10
19	at	PROVIDENCE	L, 71-68	10,918	Dunham 21/Martin 11
23	at	CREIGHTON	L, 72-64	17,677	Martin 22/Martin 11
27		DE PAUL	W, 67-53	7,611	Jones 23/Wideman 9
30	at	MARQUETTE	L, 75-69	15,234	Martin 27/Wideman 8
FEBRUA	RY				
2		GEORGETOWN	W, 87-76	8,080	Martin 35/Martin 8
6	at	ST. JOHN'S CA	W, 89-56	5,602	Martin 18/Jones 14
10	at	SETON HALL	W, 81-75	7,476	Martin 23/Martin 10
13		XAVIER	L, 74-57	9,344	Martin 15/Martin 12
16		CREIGHTON	W, 88-75	7,330	Martin 21/Martin 8
20	at	VILLANOVA	L, 77-67	6,500	Martin 19/Dunham 8
27	at	GEORGETOWN	W, 80-77 ot	10,142	Dunham 29/Wideman 8
MARCH					
2		SETON HALL	W, 85-78	7,392	Dunham 22/Martin 9
5		MARQUETTE	W, 95-74	9,244	Etherington 18/Martin 9
10	VS.	Providence (BET)	L, 74-60	14,863	Dunham 17/Martin 10
17	VS.	Texas Tech (NCAA)	W, 71-61	19,722	Dunham 23/Jones 8
19	VS.	Virginia (NCAA)	L, 77-69	19,433	Chrabascz 25/Two with 5
13	vs.	τιιδιιια (πουν)	L, //-UJ	13,733	Omabasce 25/ IWO WILL S

^{CA} Carnesecca Arena (BET) BIG EAST Tournament

CAREER LEADERS

CAREER LEADERS	
Points Chad Tucker, 1983-88 Darrin Fitzgerald, 1983-87 Kellen Dunham, 2013-16 Matt Howard, 2007-11 A. J. Graves, 2004-08 Lynn Mitchem, 1979-83 Darin Archbold, 1988-92 Billy Shepherd, 1969-72 Jermaine Guice, 1990-94 Darren Fowlkes, 1985-89	Total 2,321 2,019 1,946 1,939 1,807 1,798 1,744 1,733 1,607 1,543
Rebounds Daryl Mason, 1971-74 Kameron Woods, 2011-15 Jeff Blue, 1961-64 Matt Howard, 2007-11 Roosevelt Jones 2011-16 Darren Fowlkes, 1985-89 Lynn Mitchem, 1979-83 Mike Marshall, 1996-00 Jon Neuhouser, 1994-98 Joel Cornette, 1999-03 Chad Tucker, 1983-88	Total 961 956 953 884 814 748 742 722 719 712 689
Assists Thomas Jackson, 1998-02 Ronald Nored, 2008-12 Tim Bowen, 1989-93 Roosevelt Jones, 2011-16 Jeff Rogers, 1994-98 Darrin Fitzgerald, 1983-87 Shelvin Mark, 2008-11 Avery Sheets, 2002-06 Mike Green, 2006-08 A.J. Graves, 2004-08 Mike Monserez, 2001-04	Total 540 497 471 464 457 411 357 323 316 316 310
Steals Thomas Jackson, 1998-02 Ronald Nored, 2008-12 Alex Barlow, 2011-15 A.J. Graves, 2004-08 Darren Fowlkes, 1985-89 Darrin Fitzgerald, 1983-87 Rylan Hainje, 1998-02 Roosevelt Jones, 2011-16 Joel Cornette, 1999-03 Brandon Miller, 2000-03 Mike Marshall, 1996-00	Total 207 207 187 183 176 156 153 147 128 122 122
Blocked Shots Rolf van Rijn, 1994-98 Joel Cornette, 1999-03 Matt Howard, 2007-11 Kameron Woods, 2011-15 J.P. Brens, 1989-93 Darren Fowlkes, 1985-89 Mike Miller, 1978-81 Brandon Polk, 2004-06 Tim Haseley, 1981-85 Andrew Smith, 2009-13	Total 203 144 131 125 100 82 76 73 72 65







QUICK FACTS

Location: Omaha, NE Enrollment: 8,393 Founded: 1878 Nickname: Bluejays Colors: Blue and White

Home Court: CenturyLink Center (17,390)

COACHING STAFF

Head Coach

Greg McDermott (Northern Iowa '88) Office Phone: (402) 280-1795

Assistant Coaches

Darian DeVries (Northern Iowa '98) Steve Lutz (Texas Lutheran '95) Preston Murphy (Rhode Island '99)

ADMINISTRATION

President

Rev. Daniel Hendrickson, S.J., Ph. D.

Director of Athletics

Bruce Rasmussen

Athletics Phone: (402) 280-2720

Sports Information Director

Rob Anderson

Office Phone: (402) 280-5544 Cell Phone: (402) 660-5854 Email: randerson@creighton.edu

2016-17 SCHEDULE

NUA	EMBER	
11	UMKC (FSN)	9:00
Gavi	itt Tipoff Games	
15	Wisconsin (FS1)	8:30
Para	dise Jam, U.S. Virgin Islands	
18	vs. Washington State	8:30
19	vs. Montana/N.C. State (CBSSN)	TBL
21	vs. TBD (CBSSN)	
26	Loyola, Md. (FS2)	4:30
29	Buffalo (FS1)	8:30
DEC	EMBER	
3	Akron (FS2)	8:00
7	at Nebraska (BTN)	
10	Longwood (FS2)	
17	Oral Roberts (FS2)	
20	at Arizona State (ESPN2)	
28	SETON HALL (FS2)	8:00
31	VILLANOVA (FS1)	1:00
JANI	JARY	
4	AT ST. JOHN'S (FS1)	8:30
7	AT PROVIDENCE (CBSSN)	
11	BUTLER (FS1)	9:00
14	Truman State (FS2)	
16	AT XAVIER (FS1)	
21	MARQUETTE (FS1)	
25	AT GEORGETOWN (FSN)	
28	DEPAUL (FS1)	2:30
31	AT BUTLER (FS1)	
FEB	RUARY	
4	XAVIER (FOX)	3:00
11	AT DEPAUL (FS1)	
15	AT SETON HALL (CBSSN)	
19	GEORGETOWN (FS1)	3:30
22	PROVIDENCE (FSN)	
25	AT VILLANOVA (FOX)	
28	ST. JOHN'S (CBSSN)	
MAR	CH	
4	AT MARQUETTE (FOX or FS2 or FSN)	2:30

BLUEJAYS PREVIEW

The Big Picture:

The Bluejays returned to the postseason last year, reaching the NIT quarterfinals and finishing with a 20-15 record. Transfer Maurice Watson Jr. made an immediate splash at point guard and was named All-BIG EAST Second Team. With four starters returning and another proven transfer becoming eligible, coach Greg McDermott, who has averaged more than 23 wins in six seasons in Omaha, is aiming higher in 2016-17.

Who's Back:

Watson Jr. burst on the scene and led the team in scoring with a 14.1 average. He was first in the BIG EAST in assists with a 6.5 mark. Forward Cole Huff averaged 11.3 points and 5.1 rebounds. He is also a 3-point threat, though the top shooter from beyond the arc is senior Isaiah Zierden, who averaged 10.2 points. Khyri Thomas averaged 6.2 points after starting as a freshman at guard. Six-nine senior Zach Hanson (6.8, 3.1), 6-10 junior Toby Hegner (5.3, 3.8) and redshirt freshman Justin Patton will aim for lone opening starting spot at center. Sophomore Ronnie Harrell Jr. (3.2, 2.6) will push for time on the wing. Redshirt freshman forward Martin Krampelj brings strong rebounding skills.

Who's Gone:

Center Geoffrey Groselle, who led the BIG EAST with a 70.2 percent shooting percentage from the field, is the lone departing starter. He averaged 11.2 points and 6.1 rebounds. James Milliken, a top guard reserve who played 26.3 minutes per game, averaged 9.7 points.

Storylines:

All times are Eastern.

Watson Jr.'s partner in the backcourt will be heralded transfer Marcus Foster. The 6-3 junior averaged 12.5 points two seasons ago at Kansas State. He might also be the Bluejays' best defender. The addition of Foster gives the Bluejays one of the better backcourts in the nation. Watson Jr. leads all active players nationally with 639 career assists. Creighton has always been strong on the perimeter under McDermott. Zierden, who led the team in minutes played, and Harrell Jr. offer strong play on the wing. Freshmen Davion Mintz and Kobe Paras along with junior Tyler Clement will add depth in the backcourt. In addition to the solid Huff, the frontcourt is deeper with the addition of Patton and Krampelj.

Creighton

20	15-16 STATIST	'IC	5				TOTAL			3-PTS					RE	BOUN	IDS									
##	Player	GP	GS	Min	Avg	FG	FGA	Pct	3FG	FGA	Pct	FT	FTA	Pct	Off	Def	Tot	Avg	PF	F0	Α	T0	Blk	Stl	Pts	Avg
10	WATSON Jr.,Mo	35	35	1100	31.4	179	377	.475	19	64	.297	115	161	.714	21	98	119	3.4	89	3	229	115	1	34	492	14.1
	Conference-Only	18	18	606	33.7	105	219	.479	10	38	.263	66	91	.725	11	61	72	4.0	48	2	121	69	0	18	286	15.9
13	HUFF,Cole	35	23	777	22.2	135	311	.434	62	171	.363	64	81	.790	21	157	178	5.1	78	2	20	27	10	23	396	11.3
	Conference-Only	18	6	390	21.7	59	149	.396	27	81	.333	38	47	.809	12	87	99	5.5	43	2	10	12	4	15	183	10.2
41	GROSELLE,Geoffrey	35	34	742	21.2	146	208	.702	0	0	.000	101	145	.697	87	128	215	6.1	102	3	15	51	44	17	393	11.2
	Conference-Only	18	17	360	20.0	61	93	.656	0	0	.000	48	70	.686	39	51	90	5.0	51	1	4	29	19	12	170	9.4
21	ZIERDEN,Isaiah	31	31	984	31.7	95	236	.403	70	182	.385	57	68	.838	8	93	101	3.3	42	0	69	29	0	44	317	10.2
	Conference-Only	17	17	575	33.8	48	128	.375	37	101	.366	36	44	.818	3	52	55	3.2	23	0	28	18	0	25	169	9.9
23	MILLIKEN, James	35	11	921	26.3	109	264	.413	50	142	.352	72	102	.706	10	63	73	2.1	47	1	62	29	2	14	340	9.7
	Conference-Only	18	7	492	27.3	62	154	.403	30	83	.361	43	57	.754	7	36	43	2.4	19	0	27	14	2	4	197	10.9
40	HANSON,Zach	35	1	520	14.9	97	148	.655	0	0	.000	44	64	.688	55	55	110	3.1	98	4	5	32	27	7	238	6.8
	Conference-Only	18	1	294	16.3	48	71	.676	0	0	.000	21	29	.724	26	25	51	2.8	53	2	3	16	15	4	117	6.5
02	THOMAS,Khyri	34	28	633	18.6	82	174	.471	23	55	.418	25	48	.521	28	97	125	3.7	63	1	46	37	3	33	212	6.2
	Conference-Only	17	12	244	14.4	19	62	.306	5	25	.200	4	13	.308	8	42	50	2.9	33	1	17	15	0	15	47	2.8
32	HEGNER,Toby	33	12	581	17.6	56	159	.352	42	122	.344	20	32	.625	22	102	124	3.8	74	1	16	18	12	5	174	5.3
	Conference-Only	18	12	351	19.5	26	84	.310	19	66	.288	11	17	.647	7	59	66	3.7	43	1	9	9	6	3	82	4.6
04	HARRELL Jr.,Ronnie	29	0	296	10.2	30	84	.357	10	30	.333	23	37	.622	19	57	76	2.6	33	1	28	25	2	11	93	3.2
4.5	Conference-Only	17	0	148	8.7	15	47	.319	4	17	.235	8	11	.727	12	24	36	2.1	21	1	12	12	0	5	42	2.5
15	KRAMPELJ, Martin	/	0	46	6.6	9	19	.474	1	5	.200	1	6	.167	10	15	25	3.6	8	0	2	2	3	1	20	2.9
10	Conference-Only	0	0	0	0.0	0	0	.000	0	0	.000	0	0	.000	0	0	0	0.0	0	0	0	0	0	0	0	0.0
12	ALBERT, Malik	27	0	220	8.1	26	59	.441	1	14	.071	17	24	.708	4	24	28	1.0	10	0	27	18	4	12	70	2.6
11	Conference-Only	13	0	88	6.8	14	27	.519	0	5	.000	4	10	.571	3	12	15	1.2	3	0	9	8	2	3	32	2.5
11	CLEMENT, Tyler	31	0	140	4.5	12	29	.414	4	14	.286	/	12	.583	2	19	21	0.7	16	0	18	14	0	10	35	1.1
01	Conference-Only	15	0	39	2.6	3	5	.600	1	3	.333	3	5	.600	2	5	7	0.5	4	0	3	1	0	4	10	0.7
01	STEWART, Marlon	13	0	40	3.1	3	13	.231	1	Ь	.167	0	0	.000	1	2	3	0.2	1	0	0	2	0	0	7	0.5
	Conference-Only	5	0	13	2.6	1	2	.500	0	0	.000	0	0	.000	1	0	101	0.2	0	0	0	0	0	0	2	0.4
	Team														46	55 31	101 54	2.9	0			/				
	Conference-Only Total	35				979	2081	.470	283	805	.352	546	700	.700	23 334	965	1 299		661	16	537	2 406	108	211	2787	79.6
	Conference-Only	35 18				461	1041	.470	133	419	.317	282	700 391		334 154		639	35.5	341		243	208	48	108	1337	74.3
	Opponents	35				901	2088	.443	244	705	.346	487	700	.696	341	889	1230		702		459	441	40 111		2533	74.3 72.4
	Conference-Only	งจ 18				457	1052	.434	119	700 352	.338	246	348	.707	162			35.7	357	9	249	219	58		1279	71.1
	contenence-only	10				43/	1002	.434	113	332	.550	240	340	./0/	102	400	042	JJ./	33/	J	243	213	00	113	14/5	/ 1.1

2016-17 ROSTER

No.	Name	Pos.	Ht.	Wt.	CI.	Hometown/Previous School
11	Tyler Clement	G	6-1	185	Jr.	Shawnee, Kan. / St. Thomas Aquinas
0	Marcus Foster	G	6-3	210	Jr.	Wichita Falls, Texas / Kansas State
40	Zach Hanson	С	6-9	245	Sr.	Pierre, S.D. / T.F. Riggs
4	Ronnie Harrell Jr.	G	6-7	195	So.	Denver, Colo./ East
32	Toby Hegner	F	6-10	235	Jr.	Berlin, Wis. / Berlin
13	Cole Huff	F	6-8	220	Sr.	Altadena, Calif. / University of Nevada
15	Martin Krampelj	F	6-9	225	Fr.	Grosuplje, Slovenia / Impact Academy
1	Davion Mintz	G	6-3	175	Fr.	Huntersville, N.C. / North Mecklenburg
24	Kobe Paras	G	6-6	200	Fr.	Manila, Philippines / Los Angeles Cathedral
23	Justin Patton	С	7-0	230	Fr.	Omaha, Neb. / North
5	Jordan Scurry	G	6-2	205	Fr.	Dedham, Mass. / St. Mark's School
2	Khyri Thomas	G	6-3	205	So.	Omaha, Neb. /Benson
10	Maurice Watson Jr.	G	5-10	175	Sr.	Philadelphia, Pa. /Boston University
21	Isaiah Zierden	G	6-3	190	Sr.	Minneapolis, Minn. / Benilde-St. Margaret's

2016-17 NEWCOMERS

Marcus Foster, G, Jr., 6-3, 210 Wichita Falls, Texas/Kansas State

• A transfer, he averaged 12.5 points as a sophomore and 15.5 points as a freshman.

Martin Krampelj, R-Fr., 6-9, 205 Grosuplje, Slovenia/Impact Academy (Fla.)

• Was redshirted last season due to injury.

Davion Mintz, G, Fr., 6-3 Huntersville, N.C./North Mecklenburg

 An honor student, he was named to Top 100 Young Black H.S. Students In Charlotte, N.C.

Kobe Paras, F, Fr., 6-6, 190 Manila, Philippines/Los Angeles Cathedral

• Played twice on FIBA 3-on-3 U18 World Championship Team.

Justin Patton, F, R-Fr., 6-11, 215 Omaha, Neb./North

• Was redshirted last season.





HEAD COACH GREG MCDERMOTT

Hired at Creighton: April 27, 2010

Coaching File: Head coach, Iowa State, 2006-10; Head coach, Northern Iowa, 2001-06; Head coach, North Dakota State, 2000-01; Head coach, Wayne State (Neb.), 1994-2000; Assistant coach, North Dakota, 1989-94.

Highlights: 2016 NIT Quarterfinals; 2014 NCAA Tournament; 2012-13 MVC Coach of the Year and NABC District

16 Coach of the Year; His Creighton team tied a school record for wins with a 29-6 mark. His 2005-06 Northern lowa team earned an AP ranking for the first time in school history; Was '99-00 Northern Sun Coach of the Year; Two of his teams were inducted into the school's Hall of Fame. He was inducted into the Wayne State Hall of Fame in 2006.

Collegiate File: Was a 1,000-point scorer and a four-year letterman as a center at Northern Iowa (*88).

Professional File: Played in Switzerland in 1988-89.

Education: B.A., (1988), Northern Iowa. Master's degree (1994) from the U.S. Sports Academy.

Personal: Native of Cascade, Iowa; Birthdate 11-25-64. He and his wife Theresa have three children: Nick, Doug and Sydney. Doug is a former BIG EAST Player of the Year and plays for the Chicago Bulls.

MCDERMOTT'S RECORD

Career Record (22 years)	421-267 (.612)
Creighton Record (six years)	141-72 (.662)
lowa State (four years)	
Northern Iowa (five years)	90-63 (.588)
North Dakota State (one year)	15-11 (.577)
Wayne State (six years)	
BIG EAST Regular Season Record (three years)	27-27 (.500)
BIG EAST Tournament Record (three years)	3-3 (.500)
BIG EAST Overall Record (three years)	
NCAA Record (six appearances)	3-6 (.333)
NIT Record (one appearance)	2-1 (.667)
CBI Record (one appearance)	

YEAR-BY-YEAR

		Overall	Conference	Conf. Tourn.	Postseason
1994-95	Wayne State	14-13			
1995-96	Wayne State	12-15			
1996-97	Wayne State	21-7			
1997-98	Wayne State	20-7			
1998-99	Wayne State	23-5			NCAA DII
1999-00	Wayne State	26-6			NCAA DII
2000-01	North Dakota State	15-11	7-11		
2001-02	Northern Iowa	14-15	8-10/7th	1-1	
2002-03	Northern Iowa	11-17	7-11/7th	0-1	
2003-04	Northern Iowa	21-10	12-6/T2nd	3-0/1st	NCAA 0-1
2004-05	Northern Iowa	21-11	11-7/T3rd	0-1	NCAA 0-1
2005-06	Northern Iowa	23-10	11-7/t5th	1-1	NCAA 0-1
2006-07	Iowa State	15-16	6-10/T7th	0-1	
2007-08	Iowa State	14-18	4-12/11th	0-1	
2008-09	Iowa State	15-17	4-12/10th	0-1	
2009-10	Iowa State	15-17	4-12/T9th	0-1	
2010-11	Creighton	23-16	10-8/T4th	1-1	CBI 4-2/2nd
2011-12	Creighton	29-6	14-4/2nd	3-0/1st	NCAA 1-1
2012-13	Creighton	28-8	13-5/1st	3-0/1st	NCAA 1-1
2013-14	Creighton	27-8	14-4/2nd	2-1/2nd	NCAA 1-1
2014-15	Creighton	14-19	4-14/T9th	1-1	
2015-16	Creighton	20-15	9-9/6th	0-1	NIT 2-1

REGULAR SEASON GAMES

Home Record: 16-11

Best Home Record: 9-0 in 2013-14
Worst Home Record: 2-7 in 2014-15
Most Consecutive Home Wins: 9 in 2013-14
Most Consecutive Home Losses: 3 twice in 2014-15

Road Record: 11-16

Best Road Record: 5-4 in 2013-14 **Worst Road Record:** 2-7 in 2013

Most Consecutive Road Wins: 3 in 2013-14 Most Consecutive Road Losses: 5 in 2014-15 Longest Winning Streak: 5 in 2013-14 Longest Losing Streak: 8 games in 2014-15

BIG EAST REGULAR SEASON RESULTS

Year	Won-Lost	Home	Away	Finish	Championship Seed
2013-14	14-4	9-0	5-4	2nd (tie)	#2
2014-15	4-14	2-7	2-7	9th (tie)	#10
2015-16	9-9	5-4	4-5	6th	#6

BIG EAST CHAMPIONSHIP RESULTS (2013-16)

VS.	Won	Lost
DePaul	2	0
Georgetown	0	1
Providence	0	1
Seton Hall	0	1
Xavier	1	0
Total	3	3

2015-16 RESULTS (20-15, 9-9 BIG EAST) (HOME: 14-5/AWAY: 4-9/NEUTRAL: 2-1)

NOVEME	r.D			Attendance	High Scorer/Rebounde
Mon Wh		k Up Main Event, Omaha, i	Nah		
14	и эреа	Texas Southern	W, 93-70	16,538	Thomas 18/Krampelj 8
17		Texas-San Antonio	W, 103-70	16,580	Zierden 24/Hegner 7
Gavitt T	inoff G		VV, 103-70	10,500	Ziciucii Z4/iicgiici /
19	at	Indiana	L, 86-65	17,472	Watson Jr. 21/Groselle 7
		k Up Main Event, Las Vega		17,472	Watson Jr. 21/Gloselle /
23	VS.	Rutgers	W, 85-75	1,000	Huff 26/Two with 7
25	VS.	Massachusetts	W, 97-76	1,623	Groselle 20/Groselle 9
28	•0.	Western Illinois	W, 97-67	16,118	Thomas 18/Groselle 9
DECEME	BER				
2		Arizona State	L, 79-77	16,282	Groselle15/Groselle 9
5	at	Loyola (III.)	L, 68-65	3,473	Thomas 22/Groselle 12
9		Nebraska	W, 83-67	17,766	Zierden 17/Thomas 9
12		IUPUI	W, 90-65	16,785	Zierden 17/Thomas 8
19	at	Oklahoma	L, 87-74	9,528	Watson Jr., 19/Groselle 7
21	u c	North Texas	W, 105-82	17,518	Groselle 27/Harrell Jr. 11
28		Coppin State	W, 102-77	17,137	Two with 16/Two with 9
31	at	ST. JOHN'S CA	W, 80-70	4,633	Groselle 22/Huff 11
JANUAR'	V				
2	•	VILLANOVA	L, 85-71	17,375	Watson, Jr. 15/Thomas 7
5		GEORGETOWN	W, 79-66	16,425	Watson Jr. 27/Watson, Jr. 7
9	at	SETON HALL	W, 82-67	8,010	Groselle 20/Thomas 7
12	αt	PROVIDENCE	L, 50-48	17,073	Hegner 11/Watson Jr. 9
17	at	DE PAUL	W, 91-80	5,534	Zierden 31/Hegner 5
23	αt	BUTLER	W, 72-64	16,677	Watson Jr. 20/Groselle 8
26	at	GEORGETOWN	L, 74-73	6,897	Watson Jr. 16/Two with 8
30	at	SETON HALL	L, 75-65	17,294	Milliken 22/Hanson 7
FEBRUA	RY				
3	at	VILLANOVA	L, 83-58	6,500	Watson Jr./16/Zierden 6
6		DE PAUL	W, 88-66	17,139	Huff 28/Groselle 11
9		XAVIER	W, 70-56	17,011	Watson Jr. 32/Two with 7
13	at	MARQUETTE	W, 65-62	15,844	Watson Jr. 18/Two with 6
16	at	BUTLER	L, 88-75	7,330	Watson Jr. 22/Huff 8
24	αt	MARQUETTE	L, 66-61	17,412	Watson Jr. 14/Huff 9
28		ST. JOHN'S	W, 100-59	17,351	Jones 17/Johnson 6
MARCH					
2	at	PROVIDENCE	L, 70-66	9,252	Milliken 26/Huff 9
5	at	XAVIER	L, 98-93	10,633	Milliken 22/Huff 7
10	VS.	Seton Hall (BET)	L, 81-73	13,813	Huff 35/Huff 9
15		Alabama (NIT)	W, 72-54	6,305	Watson Jr. 20/Groselle 14
18		Wagner (NIT)	W, 87-54	6,471	Groselle 18/Groselle 9
22	at	BYU (NIT)	L, 88-82	15,525	Groselle 22/Huff 11
	ut	210 (1111)	L, 50 0L	10,020	GIOSONO ZZ/IIGII II

^{CA} Carnesecca Arena (BET) BIG EAST Tournament

CAREER LEADERS

CAREER LEADERS	
Points	Total-Avg.
Doug McDermott, 2010-14	3,150
Rodney Buford, 1995-99	2,116
Bob Harstad, 1987-91	2,110
Chad Gallagher, 1987-91	1,983
Bob Portman, 1966-69	1,876
Kyle Korver, 1999-03	1,801
Nate Funk, 2002-07	1,754
Rick Apke, 1974-78	1,682
Paul Silas, 1961-64	1,661
Vernon Moore, 1981-85	1,654
Rebounds	Total-Avg.
Paul Silas, 1961-64	1,751
Bob Harstad, 1987-91	1,126
Doug McDermott, 2010-14	1,088
Benoit Benjamin, 1982-85	1,005
Bob Portman, 1966-69	979
Chad Gallagher, 1987-91	891
Kenny Lawson, Jr., 2006-11	762
Rodney Buford, 1995-99	716
Rick Apke, 1974-78	709
Wally Anderzunas, 1965-67, 68-69	696
Assists	Total
Ryan Sears, 1997-01	570
Ralph Bobik, 1971-74	549
Antoine Young, 2008-12	505
Grant Gibbs, 2011-14	498
Austin Chatman, 2011-15	493
Randy Eccker, 1974-78	458
Tyler McKinney, 2001-05	430
Vernon Moore, 1981-85	418
Josh Dotzler, 2005-09	388
Duan Cole, 1987-92	382
Steals	Total
Ryan Sears, 1997-01	283
Josh Dotzler, 2005-09	196
Rodney Buford, 1995-99	195
Duan Cole, 1987-92	186
Kyle Korver, 1999-03	172
Johnny Mathies, 2003-06	157
Latrell Wrightsell, 1998-02	154
Vernon Moore, 1981-85	150
Ben Walker, 1997-01	148
Reggie Morris, 1982-86	129
Blocked Shots	Total
Benoit Benjamin, 1982-85	411
Chad Gallagher, 1987-91	183
Gregory Echenique, 2010-13	174
Kenny Lawson, Jr., 2006-11	153
Brody Deren, 2001-04	138
Anthony Tolliver, 2003-07	136
Doug Swenson, 1997-99	109
Joe Dabbert, 2000-04	103
Adam Reid, 1994-97	79
Livan Pyfrom, 1999-01	76
	70







Location: Chicago, IL Enrollment: 16.153 Founded: 1898 Nickname: Blue Demons Colors: Royal Blue and Scarlet Home Court: Allstate Arena (18,500)

McGrath-Phillips Arena (3,000)

COACHING STAFF

Head Coach

Dave Leitao (Northeastern '83) Office Phone: (773) 325-7521

Associate Head Coach

Rick Carter (Michigan State '02)

Assistant Coaches

Billy Garrett (Indianapolis '91) Patrick Sellers (Cent. Conn. St. '91)

ADMINISTRATION

President

Rev. Dennis H. Holtschneider, C.M.

Director of Athletics

Jean Lenti Ponsetto

Athletics Phone: (773) 325-7504

Director of Athletic Communications

Greg Greenwell

Office Phone: (773) 325-7546 Cell Phone: (773) 343-3722 Email: ggreenwe@depaul.edu

2016-17 SCHEDULE

NUV	FMRFK	
13	Robert Morris MCG (FS1)	7:00
Gavi	itt Tipoff Games	
17	Rutgers (FS1)	8:30
20	Milwaukee (FS1)	1:30
23	Missouri State (FSN)	8:00
30	Drake MCG (FSN)	8:30
DEC	EMBER	
3	at Northwestern (BTN)	TBC
6	Lamar (FSN)	9:00
10	vs. Temple (ESPNU)	
14	Illinois-Chicago MCG (FS1)	
Cont	tinental Tire Classic, Las Vegas, Nev.	
17	Chicago State (FS1)	2:00
19	SE Missouri State (FS1)	
22	vs. Wyoming (FS1)	8:30
23	vs. USC/Missouri State (FS1)	TBC
28	AT VILLANOVA (FS1)	6:30
JANI	JARY	
1	ST. JOHN'S (FS1)	
7	AT SETON HALL (CBSSN)	Noor
10	PROVIDENCE (FS1)	9:00
14	AT MARQUETTE (FSN)	
16	AT ST. JOHN'S CA (FS1)	4:30
21	BUTLER (FS1)	2:00
28	AT CREIGHTON (FS1)	2:30
31	GEORGETOWN (FS1)	9:00
FEB	RUARY	
4	MARQUETTE (FS1)	2:00
8	AT XAVIER (FS1)	6:30
11	CREIGHTON (FS1)	
13	VILLANOVA (CBSSN)	
19	AT BUTLER (FS1)	
22	AT GEORGETOWN (CBSSN)	
25	SETON HALL (CBSSN)	
28	AT PROVIDENCE (CBSSN)	
	•	

BLUE DEMONS PREVIEW

The Big Picture:

In his second year of his second tenure as the DePaul head coach, Dave Leitao welcomes back his starting backcourt and will bring in a large group of newcomers with the emphasis on building a stronger frontcourt. The 2016-17 season will be DePaul's 37th and last in Allstate Arena. They are moving into the Event Center at McCormick Square in downtown Chicago in '17-18, but want to build some positive momentum during the upcoming season before they get to their new digs. The Blue Demons may play with an overall smaller lineup in 2016-17, but believe they are headed in the right direction under Leitao, the last coach to lead DePaul to the NCAA Tournament.

Who's Back:

Senior guard Billy Garrett Jr. averaged 12.6 points and 3.5 assists. Eli Cain started as a freshman with Garrett Jr. in the backcourt and averaged 10.3 points en route to BIG EAST All-Freshman honors. Cain's 42.5 percent 3-point shooting ranked second in the league. Senior Darrick Wood averaged 5.9 points off the bench. Sophomore Erten Gazi and senior R.J. Curington also will vie for playing time in a crowded backcourt. Senior forward Peter Ryckbosch (1.5, 2.5) has been a solid reserve on the boards and defensively.

Who's Gone

Myke Henry is the biggest loss for the Blue Demons. The dependable forward led the team with a 13.7 scoring average and a 6.2 rebounding mark as a senior. Forward Tommy Hamilton. who averaged 8.6 points and 5.5 rebounds while making 16 starts, left the program. Guard Aaron Simpson finished his senior season with a 6.0 scoring mark in 20 starts. Reserve forward Rashaun Stimage (5.7, 4.2) also picked up his diploma.

MARCH

Storylines:

McGrath Arena; CA Carnesecca Arena; All times are Eastern.

> Garrett Jr. will offer his steady veteran presence in addition to his solid production. In BIG EAST games, he has scored 642 career points, which leads all conference players. Chris Harrison-Docks is a graduate transfer from Western Kentucky who averaged 10.0 points last season mostly as a 3-point threat. With Wood and two more new guard candidates. Devin Gage and Brandon Cyrus, the backcourt should be strong. The new faces in the frontcourt include 6-7 junior college transfer Tre'Darius McCallum, 6-7 freshman Al Eichelberger and 6-10 freshman Levi Cook. McCallum brings superior athletic ability. Eichelberger and Cook will play closer to the basket.

20	15-16 STATIST	'IC	5				TOTAL			3-PTS					RE	BOUN	IDS									
##	Player	GP	GS	Min	Avg	FG	FGA	Pct	3FG	FGA	Pct	FT	FTA	Pct	Off	Def	Tot	Avg	PF	F0	Α	TO	Blk	Stl	Pts	Avg
04	HENRY, Myke	31	31	896	28.9	170	317	.536	22	60	.367	63	87	.724	66	126	192	6.2	95	1	31	76	8	26	425	13.7
	Conference-Only	18	18	545	30.3	103	206	.500	15	35	.429	29	44	.659	42	79	121	6.7	55	1	13	46	3	14	250	13.9
05	GARRETT, Billy	30	30	839	28.0	116	294	.395	28	101	.277	118	144	.819	8	80	88	2.9	80	2	106	74	8	20	378	12.6
	Conference-Only	17	17	475	27.9	64	165	.388	16	57	.281	61	76	.803	5	43	48	2.8	48	1	61	47	4	17	205	12.1
11	CAIN, Eli	31	29	877	28.3	111	256	.434	31	73	.425	67	102	.657	17	76	93	3.0	83	2	55	62	12	23	320	10.3
	Conference-Only	18	18	544	30.2	65	154	.422	21	53	.396	49	71	.690	8	38	46	2.6	56	2	39	34	7	16	200	11.1
02	HAMILTON, Tommy	30	16	719	24.0	91	193	.472	26	58	.448	49	67	.731	34	131	165	5.5	59	1	25	52	9	9	257	8.6
	Conference-Only	18	10	408	22.7	56	117	.479	17	40	.425	19	26	.731	21	65	86	4.8	38	1	20	28	4	7	148	8.2
15	SIMPSON, Aaron	30	20	718	23.9	60	160	.375	37	91	.407	22	32	.688	16	64	80	2.7	69	0	49	34	3	22	179	6.0
	Conference-Only	17	12	388	22.8	19	71	.268	13	43	.302	9	10	.900	5	32	37	2.2	40	0	26	18	1	11	60	3.5
01	WOOD, Darrick	29	0	529	18.2	69	193	.358	9	47	.191	23	33	.697	10	70	80	2.8	56	0	47	39	5	24	170	5.9
	Conference-Only	17	0	340	20.0	48	124	.387	6	24	.250	13	20	.650	8	44	52	3.1	36	0	28	30	4	21	115	6.8
03	STIMAGE, Rashuan	29	17	514	17.7	64	111	.577	0	0	.000	38	76	.500	57	64	121	4.2	79	1	2	31	42	10	166	5.7
	Conference-Only	17	8	313	18.4	42	70	.600	0	0	.000	21	42	.500	35	38	73	4.3	42	1	1	20	23	7	105	6.2
00	CURINGTON, R.J.	23	0	191	8.3	20	53	.377	11	36	.306	7	9	.778	18	7	25	1.1	23	0	5	15	3	3	58	2.5
	Conference-Only	15	0	146	9.7	12	34	.353	7	25	.280	5	6	.833	14	5	19	1.3	14	0	4	9	3	2	36	2.4
23	GAZI, Erten	30	5	439	14.6	25	56	.446	4	23	.174	11	16	.688	10	28	38	1.3	55	1	35	30	2	8	65	2.2
	Conference-Only	17	1	171	10.1	10	19	.526	2	6	.333	3	4	.750	4	14	18	1.1	23	0	13	17	0	2	25	1.5
30	RYCKBOSCH, Peter	24	7	233	9.7	14	30	.467	0	0	.000	9	15	.600	29	30	59	2.5	45	0	5	18	2	4	37	1.5
	Conference-Only	12	6	126	10.5	10	18	.556	0	0	.000	5	6	.833	15	18	33	2.8	28	0	3	12	2	2	25	2.1
33	HANEL, Joe	18	0	153	8.5	8	16	.500	0	0	.000	1	4	.250	6	11	17	0.9	28	0	3	4	0	0	17	0.9
	Conference-Only	12	0	88	7.3	4	8	.500	0	0	.000	0	2	.000	4	7	11	0.9	17	0	1	2	0	0	8	0.7
12	PHILLIPS, Develle	10	0	30	3.0	0	0	.000	0	0	.000	6	16	.375	0	5	5	0.5	5	0	1	1	0	1	6	0.6
	Conference-Only	7	0	20	2.9	0	0	.000	0	0	.000	5	10	.500	0	3	3	0.4	4	0	1	0	0	1	5	0.7
13	DOLINS, Cory	13	0	18	1.4	3	5	.600	0	0	.000	0	1	.000	2	2	4	0.3	0	0	0	0	0	0	6	0.5
	Conference-Only	8	0	12	1.5	1	3	.333	0	0	.000	0	0	.000	2	1	3	0.4	0	0	0	0	0	0	2	0.3
10	MOLINARI, David	17	0	30	1.8	0	3	.000	0	1	.000	6	9	.667	0	2	2	0.1	5	0	2	4	0	0	6	0.4
	Conference-Only	9	0	12	1.3	0	2	.000	0	0	.000	4	6	.667	0	0	0	0.0	0	0	1	0	0	0	4	0.4
25	BARRY, Oumar	12	0	30	2.5	1	3	.333	0	0	.000	0	6	.000	0	2	2	0.2	2	0	0	0	1	0	2	0.2
	Conference-Only	8	0	12	1.5	1	2	.500	0	0	.000	0	1	.000	0	2	2	0.3	0	0	0	0	0	0	2	0.3
14	SCOTT, Frederick	4	0	9	2.3	0	1	.000	0	0	.000	0	1	.000	0	2	2	0.5	2	0	0	1	0	0	0	0.0
	Conference-Only	0	0	0	0.0	0	0	.000	0	0	.000	0	0	.000	0	0	0	0.0	0	0	0	0	0	0	0	0.0
	Team														44	42	86	2.8	0			17				
	Conference-Only														25	22	47	2.6	0	_		10				
	Total	31				752	1691	.445	168	490	.343	420		.680	317	742		34.2	686			458	95			
	Conference-Only	18				435	993	.438	97	283	.343	223		.688	188	411		33.3	401	7	211	273	51		1190	66.1
	Opponents	31				756	1711	.442	246	675	.364	567		.740	317	715		33.3	607	-	466	379	93		2325	75.0
	Conference-Only	18				455	981	.464	157	406	.387	338	449	.753	178	414	592	32.9	333	4	307	218	67	131	1405	78.1

2016-17 ROSTER

No.	Name	Pos.	Ht.	Wt.	Yr.	Hometown/Previous School
11	Eli Cain	G	6-6	200	So.	Willingboro, N.J. /St. Benedict's Prep
44	Levi Cook	С	6-10	300	Fr.	Arnett, W.V./Elev8 Sports Institute (Fla.)
0	R.J. Curington	G	6-5	199	Sr.	Dyer, Ind. /Oak Hill Academy (Va.)
3	Brandon Cyrus	G	6-5	187	Fr.	Encinitas, Calif./La Lumiere (Ind.)
23	Algevon Eichelberger	F	6-7	251	Fr.	Saginaw, Mich./Saginaw
4	Devin Gage	G	6-2	177	Fr.	Chicago, III ./Curie
5	Billy Garrett Jr.	G	6-6	210	Sr.	Chicago, III./Morgan Park
12	Erten Gazi	G	6-4	212	So.	Guzelyurt, N. Cyprus/Istanbul Bostanci Doga Coll.
33	Joe Hanel	F	6-7	218	Jr.	Savage, Minn./Holy Family Catholic
21	Chris Harrison-Docks	G	5-10	189	Sr.	Okemos, Mich./ Western Kentucky
32	David Leitao III	F	6-5	221	Jr.	Virginia Beach, Va./ Peru State (Neb.)
10	Tre'Darius McCallum	F	6-7	207	Jr.	Myrtle Beach, S.C./ Indian Hills CC
30	Peter Ryckbosch	F	6-10	234	Sr.	Chicago, III./St. Ignatius
1	Darrick Wood	G	6-5	178	Sr.	Alexandria, Va./ Hutchinson CC

2016-17 NEWCOMERS

Levi Cook, C, Fr., 6-10

Arnett, Va./Elev8 Institute (W.Va.)

• Earned first team all-state honors twice at Liberty HS in W, Va.

Brandon Cyrus, G, Fr., 6-5

Encinitas, Calif./La Lumiere School (Ind.)

• Started on nationally ranked La Lumiere team.

Al Eichelberger, F, Fr., 6-7

Saginaw, Mich./Saginaw

• As a junior at La Lumiere, played with Brandon Cyrus.

Devin Gage, G, Fr., 6-2 Chicago, III./Curie

• Was a Chicago All-Public League First Team selection.

Chris Harrison-Docks, G, Gr.

Okemos, Mich./Western Kentucky U.

• Played three years at Western Kentucky and averaged 10.5 points.

Tre'Darius McCallum, F, Jr.

Myrtle Beach, S.C./Indian Hills JC (Dan.)

• Averaged 11.8 points, 6.3 rebounds and shot 40.5 percent from 3-point range.





HEAD COACH DAVE LEITAO

Hired at DePaul: March 29, 2015

Coaching File: Assistant coach, Tulsa 2014-15; Assistant coach, Missouri, 2012-14; Head coach, Maine Red Claws, 2011-12; Head coach, Virginia, 2005-09; Head coach, DePaul, 2002-05; Associate head coach, Connecticut, 1996-2002; Head coach, Northeastern, 1994-96; Assistant coach, Connecticut, 1986-94; Assistant coach, Northeastern, 1984-86.

Highlights: CBI Semifinals with Virginia, 2008; NCAA Second Round, 2007. ACC Regular Season Co-Champions and ACC Coach of the Year, 2006-07; NIT, 2006; NIT Second Round with DePaul, 2005; NCAA Second Round, 2004. C-USA Regular Season Champions, 2003-04; NIT, 2003; In six seasons at Connecticut, he helped the team to the 2009 NCAA title and two NCAA Elite Eight appearances.

Collegiate File: Was a two-year captain at Northeastern and played in two NCAA Tournaments under coach Jim Calhoun whom he would follow to Connecticut.

Education: B.S., Business Administration, Northeastern, 1983

Personal: A native of New Bedford, Mass.; Birthdate 5-18-60; he and his wife Joyce have three sons, David III, Reese and Tyson.

LEITAO'S RECORD

Career Record (10 years)	152-151 (.502)
Northeastern Record (two years)	22-35 (.386)
DePaul Record (four years)	67-56 (.545)
Virginia Record (four years)	155-116 (.572)
BIG EAST Regular Season Record (one year)	3-15 (.167)
BIG EAST Tournament Record (one year)	0-1 (.000)
BIG EAST Overall Record (one year)	3-16 (.158)
NCAA Record (two appearances)	1-2 (.333)
NIT Record (three appearances)	1-3 (.250)
CBI Record (one appearance)	2-1 (.000)

YEAR-BY-YEAR

		Overall	Conference	Conf. Tourn.	Postseason
1994-95	Northeastern	18-11	10-6/3rd	2-1/2nd	
1995-96	Northeastern	4-24	2-16/10th	1-1	
2002-03	DePaul	16-13	8-8/T6th	0-1	NIT 0-1
2003-04	DePaul	22-10	12-4/1st	2-1/2nd	NCAA 1-1
2004-05	DePaul	20-11	10-6/T4th	1-1	NIT 1-1
2005-06	Virginia	15-15	7-9/T7th	1-1	NIT 0-1
2006-07	Virginia	21-11	11-5/T1st	0-1	NCAA 1-1
2007-08	Virginia	17-16	10th	0-1	CBI 2-1
2008-09	Virginia	10-18	11th	0-1	
2015-16	DePaul	9-22	10th	0-1	

REGULAR SEASON GAMES

Home Record: 25-72

Best Home Record: 6-2 in 2006-07 Worst Home Record: 0-9 in 2008-09 Most Consecutive Home Wins: 5 in 2006-07

Most Consecutive Home Losses: 15, 2008-09 through 2009-10

and 2009-10 through 2010-11

Road Record: 14-83

Best Road Record: 3-5 in 2006-07

Worst Road Record: 0-9 in 2008-09 and 2009-10 Most Consecutive Road Wins: 2 in 2005-06

Most Consecutive Road Losses: 19 over 2007-08 and 2009-10 **Longest Winning Streak:** 3 games in 2006-07 and 2014-15 **Longest Losing Streak:** 30, 2007-08 through 2010-11

BIG EAST REGULAR SEASON RESULTS

Year	Won-Lost	Home	Away	Finish	Championship Seed
2005-06	5-11	3-5	2-6	T-13th	DNQ
2006-07	9-7	6-2	3-5	T-7th	#8
2007-08	6-12	4-5	2-7	T-12th	DNQ
2008-09	0-18	0-9	0-9	16th	#16
2009-10	1-17	1-8	0-9	16th	#16
2010-11	1-17	0-9	1-8	16th	#16
2011-12	3-15	2-7	1-8	16th	#16
2012-13	2-16	1-8	1-8	16th	#14
2013-14	3-15	2-7	1-8	10th	#10
2014-15	6-12	4-5	2-7	T-7th	#7
2015-16	3-15	2-7	1-8	9th	#9

BIG EAST CHAMPIONSHIP RESULTS (2006-16)

VS.	Won	Lost
Cincinnati	1	0
Connecticut	0	2
Creigthton	0	2
DePaul	0	0
Georgetown	1	1
Louisville	0	0
Marquette	0	0
Notre Dame	0	0
Pittsburgh	0	0
Providence	0	1
Rutgers	0	1
St. John's	0	0
Seton Hall	0	0
USF	0	1
Syracuse	0	0
Villanova	0	1
West Virginia	0	0
Total	2	9

2015-16 RESULTS (9-22, 3-15 BIG EAST) (HOME: 5-9/AWAY: 3-10/NEUTRAL: 1-3)

NOVEMB	-D			Attendance	High Scorer/Rebounder
NOVEMB 14	EK	Wastern Michigan MCG	W CO CO	4.001	Commott In 10/Hom: Hom IV 7
14 Gavitt Ti _l	noff Co	Western Michigan MCG	W, 69-63	4,001	Garrett Jr. 18/Hamilton IV 7
17	oon gar at	Penn State	L, 68-62	5,023	Henry 17/Two with 9
		t. Thomas, V.I.	L, 00-02	3,023	Heiliy 1771WO WILLI J
20	VS.	South Carolina	L, 76-61	1,601	Wood 14/Two with 6
21	VS.	Florida State	L, 83-67	2,205	Simpson 20/Cain 6
23	VS.	Norfolk State	W, 82-78	1,433	Garrett Jr. 22/Two with 5
DECEMB	FR				
2	at	Illinois-Chicago	W, 82-55	4,417	Henry 17/Hamilton IV 10
5	at	Chicago State	W, 96-72	5,215	Cain 22/Hamilton IV 7
9	at	Drake	W, 74-71	3,262	Garrett Jr. 19/Hamilton IV 9
12		Arkansas-Little Rock MCG	L, 66-44	1,710	Henry 16/Two with 6
15	at	Stanford	L, 79-60	4,912	Garrett, Jr. 15/Henry 6
19		Northwestern	L, 78-70 ot	6,351	Henry 24/Two with 8
22		George Washington	W, 82-61	5,289	Garrett, Jr. 20/Henry 9
30		GEORGETOWN	L, 70-58	5,873	Garrett Jr. 21/Hamilton IV 9
JANUARY					
2	at	SETON HALL	L, 78-74	8,201	Garrett Jr. 20/Henry 9
5		BUTLER	L, 77-72	5,427	Henry 22/Henry 10
9	at	GEORGETOWN	L, 74-63	8,435	Garrett Jr. 16/Three with 5
12	at	XAVIER	L, 84-64	10,400	Henry 16/Henry 8
17		CREIGHTON	L, 91-80	5,534	Two with 21/Hamilton IV 8
20	at	MARQUETTE	W, 57-56	12,695	Henry 17/Henry 12
27	at	BUTLER	L, 67-53	7,611	Two with 13/Henry 5
30		XAVIER	L, 86-65	6,958	Garrett Jr. 18/Ryckbosch 7
FEBRUAF	RY				
2		PROVIDENCE	W, 77-70	5,114	Henry 27/Henry 11
6	at	CREIGHTON	L, 88-66	17,139	Henry 22/Henry 8
9		VILLANOVA	L, 86-59	6,393	Cain 15/Henry 11
17	at	ST. JOHN'S CA	L, 80-65	5,010	Cain 25/Two with 5
20		MARQUETTE	L, 73-60	8,524	Hamilton IV 20/Stimage 9
25		ST. JOHN'S	W, 83-75	4,817	Garrett Jr. 19/Henry 8
27	at	PROVIDENCE	L, 87-66	12,435	Cain 22/Hamilton IV 6
MARCH					
1	at	VILLANOVA	L, 83-62	6,500	Cain 14/Henry 9
5		SETON HALL	L, 80-66	5,954	Garrett Jr. 18/Stimage 7
9	VS.	Georgetown (BET)	L, 70-53	12,604	Cain 14/Four with 5

^{MCG} McGrath Arena; ^{CA} Carnesecca Arena (BET) BIG EAST Tournament

CAREER LEADERS

CAREER LEADERS	
Points	Total-Avg
Mark Aguirre, 1978-81	2182-24.5
David Booth, 1988-92	1933-15.5
Brandon Young, 2010-14	1899-15.1
Dave Corzine, 1974-78	1896-17.0
George Mikan, 1942-46	1870-19.1
Tom Kleinschmidt, 1991-95	1837-16.3
Cleveland Melvin, 2010-14	1792-16.3
Stephen Howard, 1988-92	1691-12.7
Dallas Comegys, 1983-87	1613-13.7
Terry Davis, 1989-93	1534-12.5
Terry Davis, 1303-33	1334-12.3
Rebounds	Total-Avg.
Dave Corzine, 1974-78	1151-10.4
M.C. Thompson, 1960-63	972-13.7
Tyrone Corbin, 1981-85	893-7.4
Ken Warzynski, 1967-70	890-11.6
Stephen Howard, 1988-92	883-7.0
Errol Palmer, 1964-67	874-11.7
Terry Cummings, 1979-82	857-10.0
Andre Brown, 2000-04	855-8.0
Stanley Brundy, 1985-89 Curtis Watkins, 1975-79	835-7.5 810-7.0
Guitis Watkins, 1373-73	010-7.0
Assists	Total
Kenny Patterson, 1981-85	669
Clyde Bradshaw, 1977-81	606
Rod Strickland, 1985-88	557
Brandon Young, 2010-14	521
Terence Greene, 1985-89	449
Rashon Burno, 1998-02	439
Sammy Mejia, 2003-07	396
Tom Kleinschmidt, 1991-95	386
Gary Garland, 1975-79	385
Cliff Clinkscales, 2004-08	373
omi omikscales, 2004-00	373
Steals	Total
Kenny Patterson, 1981-85	280
Rod Strickland, 1985-88	204
Rashon Burno, 1998-02	201
Brandon Young, 2010-14	188
Stanley Brundy, 1985-89	167
David Booth, 1988-92	165
Willie Coleman, 1997-98	152
Jeremiah Kelly, 2008-12	152
Will Walker, 2006-10	152
Peter Patton, 1992-96	149
100011 40001, 1302 30	143
Blocked Shots	Total
Dallas Comegys, 1983-87	297
George Milkan, 1942-46	154
Cleveland Melvin, 2010-14	131
Steve Hunter, 1999-01	128
Jeff Stern, 1990-92	121
Stanley Brundy, 1985-89	118
David Booth, 1988-92	113
Walter Downing, 1981-83	105
Bryant Bowden, 1992-96	100
, <u></u>	200







Colors: Blue and Gray

Location: Washington, D.C. Enrollment: 6,806 Founded: 1789 Nickname: Hoyas

Home Court: Verizon Center (20,600)

COACHING STAFF

Head Coach

John Thompson III (Princeton '88) Office Phone: (202) 687-2374

Assistant Coaches

Kevin Broadus (Bowie State '90) Anthony Solomon (Virginia '87) Akbar Waheed (Niagara '99)

ADMINISTRATION

President

John J. DeGioia, Ph.D.

Director of Athletics

Lee Reed

Athletics Phone: (202) 687-2435

Assistant Athletic Director / Communications

Mex Carey

Office Phone: (202) 687-2475 Home Phone: (917) 576-7445 Email: mbc32@georgetown.edu

2016-17 SCHEDULE

	16-17 SCHEDULE EMBER
12	USC-Upstate (FSN)Noc
Gavi	tt Tipoff Games
15	Maryland (FS1)
17	Arkansas State MCD (FS1)6:3
Mau	i Invitational
21	vs. Oregon (ESPN2)4:3
22	vs. Tennessee/Wisconsin TB
23	vs. TBD TB
27	Howard (FS1)1:3
30	Coppin State (FSN)6:3
DEC	EMBER
4	Elon (FS1)
10	vs. La Salle (ESPN2) - Miami, Fla2:0
17	at Syracuse (ESPN)Noo
22	UNC Greensboro (FS1)6:3
28	AT MARQUETTE (FS1)8:3
31	XAVIER (FS1)
JANU	JARY
4	AT PROVIDENCE (CBSSN)7:0
7	BUTLER (FOX)Noo
9	ST. JOHN'S (FS1)
14	Connecticut (FOX)Noo
16	PROVIDENCE (FS1)9:0
22	AT XAVIER (CBS)2:0
25	CREIGHTON (FS1)8:3
28	AT BUTLER (CBSSN)8:0
31	AT DEPAUL (FS1)
FEB	RUARY
4	SETON HALL (FS1)Noc
7	AT VILLANOVA (FS1)
11	MARQUETTE (FOX)Noo
19	AT CREIGHTON (FS1)
22	DEPAUL (CBSSN)
25	AT ST. JOHN'S MSG (FSN)Noo
28	AT SETON HALL (FS1)
MAR	СН
4	VILLANOVA (FOX/FS2)Noo

HOYAS PREVIEW

The Big Picture:

Last season, a predominantly young Hoya team was competitive, but came out on the wrong end of several close games. The result was a 15-18 overall record and a 7-11 BIG EAST mark. Ten losses were by six points or less. The 2016-17 Georgetown squad has more experience and expects to turn around some of last year's close defeats. They did lose all-conference guard D'Vauntes Smith-Rivera to graduation, but the eight other players who averaged double figures in minutes are all back. A couple of transfers have been added to help return the Hovas to their accustomed place as a BIG EAST contender.

Who's Back:

Junior forwards L.J. Peak and Isaac Copeland are quality returnees. The 6-5 Peak averaged 12.3 points and made 40.9 percent from 3-point range, second in the BIG EAST. The 6-9 Copeland averaged 11.1 points and 5.4 rebounds. Center Bradley Hayes, who was granted another year of eligibility, averaged 8.7 points and a teamleading 6.7 rebounds. Forward Marcus Derrickson made 27 starts as a freshman and averaged 7.1 points and 4.5 boards. Classmate Jessie Govan, a 6-10 center, averaged 6.8 points and 4.1 boards. Senior Reggie Cameron (5.6, 2.0), sophomore Kaleb Johnson (2.8, 1.8) and junior Trey Mourning (1.5, 1.0) also contribute at forward. Sophomore Tre Campbell started 20 games at point guard and averaged 4.1 points.

Who's Gone:

The Hoyas lost only one starter from last year's regular rotation, but it's a significant departure. D'Vauntes Smith-Rivera finished his career as the all-time Georgetown leading scorer in BIG EAST games with 1,113 points. Last season, he was sixth in the BIG EAST in scoring with a 16.2 average and sixth in assists with a 4.5 mark. Reserve guard Riyan Williams, who saw limited action, also picked up his diploma. Reserve forward Paul White (1.6, 1.6) transferred.

Storylines:

McDonough Arena; MSG Madison Square Garden; All times are Eastern.

Newcomers in the backcourt figure to have an immediate impact. Graduate transfer Rodney Pryor is expected to provide some offensive punch after averaging 18.3 points and 8.0 rebounds last season at Robert Morris. His scoring mark ranked second in the Northeast Conference. Pryor was the MVP of the NEC postseason tournament. Jonathan Mulmore, a 6-4 junior college transfer, was named National Junior College Athletic Administration All-America Second Team. Freshman guard Jagan Mosely, a prep New Jersey State Player of the Year, and freshman forward George Muresan also will be pushing to be noticed.

Georgetown

20	15-16 STATIST				TOTAL			3-PTS					RE	BOUN	IDS											
##	Player	GP	GS	Min	Avg	FG	FGA	Pct	3FG	FGA	Pct	FT	FTA	Pct	Off	Def	Tot	Avg	PF	F0	Α	T0	Blk	Stl	Pts	Avg
04	SMITH-RIVERA, D.	33	33	1168	35.4	172	416	.413	73	221	.330	116	143	.811	22	98	120	3.6	78	2	150	69	10	48	533	16.2
	Conference-Only	18	18	665	36.9	99	239	.414	41	117	.350	74	88	.841	16	60	76	4.2	45	2	94	46	7	25	313	17.4
00	PEAK, L.J.	33	12	823	24.9	136	277	.491	38	93	.409	95	127	.748	23	85	108	3.3	117	8	56	57	21	25	405	12.3
	Conference-Only	18	0	453	25.2	84	161	.522	25	58	.431	54	68	.794	15	53	68	3.8	62	2	36	32	11	18	247	13.7
11	COPELAND, Isaac	33	33	1057	32.0	130	303	.429	34	125	.272	71	90	.789	47	132	179	5.4	68	0	66	54	20	25	365	11.1
	Conference-Only	18	18	579	32.2	70	173	.405	14	66	.212	49	59	.831	24	82	106	5.9	40	0	34	27	13	15	203	11.3
42	HAYES, Bradley	27	27	578	21.4	98	181	.541	0	0	.000	40	67	.597	48	133	181	6.7	86	2	32	43	28	9	236	8.7
	Conference-Only	12	12	230	19.2	38	74	.514	0	0	.000	11	15	.733	13	43	56	4.7	45	1	10	17	12	4	87	7.3
24	DERRICKSON, Marcus	32	27	697	21.8	68	167	.407	38	101	.376	53	61	.869	47	97	144	4.5	100	4	36	51	19	14	227	7.1
	Conference-Only	17	13	372	21.9	37	92	.402	19	53	.358	22	26	.846	28	49	77	4.5	51	2	17	23	10	7	115	6.8
15	GOVAN, Jessie	33	6	581	17.6	71	148	.480	14	28	.500	69	83	.831	28	107	135	4.1	102	4	26	58	33	13	225	6.8
	Conference-Only	18	6	355	19.7	49	94	.521	10	20	.500	37	47	.787	14	61	75	4.2	64	3	11	36	23	10	145	8.1
05	CAMERON, Reggie	32	6	556	17.4	57	142	.401	36	101	.356	28	36	.778	14	51	65	2.0	46	0	39	27	3	5	178	5.6
	Conference-Only	18	5	305	16.9	32	85	.376	19	60	.317	8	13	.615	7	27	34	1.9	29	0	26	15	2	2	91	5.1
01	CAMPBELL, Tre	30	20	627	20.9	40	131	.305	20	74	.270	24	31	.774	13	41	54	1.8	42	0	50	26	2	22	124	4.1
	Conference-Only	18	17	358	19.9	28	77	.364	12	41	.293	7	10	.700	6	19	25	1.4	25	0	32	13	1	12	75	4.2
32	JOHNSON, Kaleb	32	1	358	11.2	29	50	.580	7	13	.538	26	50	.520	17	38	55	1.7	63	4	16	20	4	11	91	2.8
	Conference-Only	17	1	195	11.5	11	22	.500	5	8	.625	10	23	.435	8	18	26	1.5	37	2	10	10	3	8	37	2.2
13	WHITE, Paul	7	0	67	9.6	5	13	.385	0	5	.000	1	2	.500	1	10	11	1.6	6	0	11	5	1	1	11	1.6
	Conference-Only	0	0	0	0.0	0	0	.000	0	0	.000	0	0	.000	0	0	0	0.0	0	0	0	0	0	0	0	0.0
33	MOURNING, Trey	20	0	117	5.9	12	23	.522	1	6	.167	4	7	.571	7	13	20	1.0	29	0	6	9	5	4	29	1.5
0.1	Conference-Only	12	0	78	6.5	8	15	.533	1	4	.250	4	5	.800	4	10	14	1.2	18	0	5	6	3	4	21	1.8
21	WILLIAMS, Riyan	23	0	46	2.0	2	7	.286	0	3	.000	2	/	.286	1	4	5	0.2	18	0	4	4	0	3	6	0.3
10	Conference-Only	12	0	35	2.9	1	4	.250	0	2	.000	1	4	.250	0	4	4	0.3	14	0	4	3	0	0	3	0.3
10	HINES, RA'MOND	1	0	0	0.0	0	0	.000	0	0	.000	0	0	.000	0	0	0	0.0	0	0	0	0	0	0	0	0.0
	Conference-Only	0	0	0	0.0	0	0	.000	0	0	.000	0	0	.000	0	0	0	0.0	0	0	0	0	0	0	0	0.0
	TEAM														48	56	104	3.3	0			19				
	Conference-Only	00				000	1050	4.44	001	770	000		704	754	32	27	59	3.5	0	0.4	400	10	140	100	0400	70.0
	Total	33				820	1858	.441	261	770	.339	529		.751	316	865	1181	35.8	755		492	442	146		2430	
	Conference-Only	18				457	1036	.441	146	429	.340	277		.774	167	453		34.4	430	12	279	238	85		1337	74.3
	Opponents	33				758	1839	.412	199	571	.349	655		.722	343	800		34.6	637	11	408	376	91		2370	71.8
	Conference-Only	18				427	991	.431	95	286	.332	387	J23	.740	1/3	442	פוט	34.2	327	П	242	194	54	108	1336	74.2

2016-17 ROSTER

No.	Name	Pos.	Ht.	Wt.	Yr.	Hometown /Previous School
22	Akoy Agau	F	6-8	235	Jr.	Omaha, Neb./Louisville
5	Reggie Cameron II	F	6-7	225	Sr.	Hackensack, N.J./Hudson Catholic
1	Tre Campbell	G	6-2	170	Jr.	Washington, D.C./St. John's College HS
11	Isaac Copeland	F	6-9	220	Jr.	Raleigh, N.C./Brewster Academy (N.H.)
24	Marcus Derrickson	F	6-7	250	So.	Bowie, Md./Brewster Academy (N.H.)
15	Jessie Govan	С	6-10	270	So.	Queens Village, N.Y./Wings Academy
42	Bradley Hayes	C	7-0	275	Gr.	Jacksonville, Fla./Sandalwood
32	Kaleb Johnson	G/F	6-6	205	So.	South Hill, Va./The Carlisle School
4	Jagan Mosely	G	6-3	205	Fr.	Morganville, N.J./St. Anthony's
33	Trey Mourning	F	6-9	230	Jr.	Miami, Fla./Ransom Everglades
2	Jonathan Mulmore	G	6-4	185	Jr.	New Orleans, La./Redemption Christian
20	George Muresan	F	6-9	210	Fr.	Potomac, Md./St. Andrew's
0	L.J. Peak	G	6-5	215	Jr.	Gaffney, S.C./Gaffney
23	Rodney Pryor	G	6-5	205	Gr.	Evanston, III./Robert Morris

2016-17 NEWCOMERS

Akoy Agau, F, So., 6-8, 230

Omaha, Neb./Univ. of Louisville

- A transfer from Louisville, he sat out last season.
- Saw limited action for Louisville in 2014-15.

Jagan Mosely

Morganville, N.J./St. Anthony

- Was named New Jersey Player of the Year by NJ.com.
- Led St. Anthony to a 32-0 record, a state title and a No. 4 national ranking.

Jonathan Mulmore, Jr.

New Orleans, La./Allegany JC (Md.)

- Was named NJCAA All-America Second Team last season.
- Averaged 26.1 points, 5.9 assists and 4.3 rebounds.

Rodney Pryor, Gr.

Evanston, III./Robert Morris U.

- A transfer from Robert Morris, he was an All-NEC First Team selection.
- Averaged 18.3 points and 8.0 rebounds two seasons ago.





HEAD COACH JOHN THOMPSON III

Hired at Georgetown: April 20, 2004

Coaching File: Head coach, Princeton (2000-04). Led team to three Ivy League titles. Assistant coach, Princeton (1995-2000). Team made postseason play each season and was ranked in the top 10 in 1997-98.

Highlights: 2015 NCAA (third round); 2014 NIT (second round); 2013 NCAA; 2013 BIG EAST Coach of the Year;

2012 NCAA (second round); 2011 NCAA; 2010 NCAA; 2009 NIT; 2008 NCAA (second round); 2008 BIG EAST regular-season champions; 2007 NCAA Final Four; 2007 BIG EAST Championship and regular-season champions; 2006 NCAA Sweet 16; 2005 NIT quarterfinals; While at Princeton, 2004 NCAA Tournament; 2002 NIT; 2001 NCAA.

Collegiate File: A forward at Princeton, he still ranks fourth on the school's all-time assist list with 347. He was a team co-captain as a senior. Played for Hall of Fame coach Pete Carril.

Education: B.S. in Politics, Princeton, 1988.

Personal: Native of Washington, D.C. Birthdate: 12-4-61. He and his wife Monica have three children, Morgan, John and Matthew. His father, John Thompson, Jr., coached Georgetown to a 231-123 record and the 1984 NCAA Championship over 20 seasons.

THOMPSON'S RECORD

Career Record (16 years)	332-175 (.655)
Georgetown Record (12 years)	256-126 (.671)
Princeton Record (four years)	68-42 (.618)
BIG EAST Regular Season Record (12 years)	126-84 (.600)
BIG EAST Tournament Record (12 years)	15-11 (.577)
BIG EAST Overall Record (12 years)	141-95 (.597)
NCAA Record (nine appearances)	9-10 (.474)
NIT Record (four appearances)	3-4 (.429)

YEAR-BY-YEAR

		uveraii	Conterence	Cont. Tourn	. Postseason
2000-01	Princeton	16-11	11-3/1st	NA	0-1 NCAA
2001-02	Princeton	16-12	11-3/T1st	NA	0-1 NIT
2002-03	Princeton	16-11	10-4/3rd	NA	
2003-04	Princeton	20-8	13-1/1st	NA	0-1 NCAA
2004-05	Georgetown	19-13	8-8/Tie 7th	1-1	2-1 NIT
2005-06	Georgetown	23-10	10-6/Tie 4th	2-1	2-1 NCAA
2006-07	Georgetown	30-7	13-3/1st	3-0/1st	4-1 NCAA/Final 4
2007-08	Georgetown	28-6	15-3/1st	2-1/2nd	1-1 NCAA
2008-09	Georgetown	16-15	7-11/T12th	0-1	0-1 NIT
2009-10	Georgetown	23-11	10-8/T7th	3-1/2nd	0-1 NCAA
2010-11	Georgetown	21-11	10-8/8th	0-1	0-1 NCAA
2011-12	Georgetown	24-9	12-6/T4th	1-1	1-1 NCAA
2012-13	Georgetown	25-7	14-4/T1st	1-1	0-1 NCAA
2013-14	Georgetown	18-15	8-10/7th	0-1	1-1 NIT
2014-15	Georgetown	22-11	12-6/T2nd	1-1	1-1 NCAA
2015-16	Georgetown	15-18	7-11/8th	1-1	

REGULAR SEASON GAMES

Home Record: 219-87

Best Home Record: 9-0 in 1995-96 and 2007-08

Worst Home Record: 3-6 in 1998-99, 3-5 in 2002-03 and 2003-04

Most Consecutive Home Wins: 16 over 1987-88/88-89/89-90 seasons

Most Consecutive Home Losses: 3 in 1998-99, 2008-09, 2013-14, 2015-16

Road Record: 146-160

Best Road Record: 8-0 in 1983-84

Worst Road Record: 1-8 in 1997-98, 1-7 in 2004-05 Most Consecutive Road Wins: 11 over 1983-84/84-85 seasons Most Consecutive Road Losses: 6 in 1992-93 and 1997-98 Longest Winning Streak: 10 games over 1983-84/84-85 seasons Longest Winning Streak (single season): 9 games in 1983-84 Longest Losing Streak: 5 games in 1992-93, 2002-03, 2004-05

BIG EAST REGULAR SEASON RESULTS

Year	Won-Lost	Home	Away	Finish	Championship Seed
1979-80	5-1	2-1	3-0	1st (3 tied)	#3
1980-81	9-5	6-1	3-4	2nd	#2
1981-82	10-4	6-1	4-3	2nd	#2
1982-83	11-5	7-1	4-4	4th	#4
1983-84	14-2	6-2	8-0	1st	#1
1984-85	14-2	7-1	7-1	2nd	#2
1985-86	11-5	7-1	4-4	3rd	#3
1986-87	12-4	7-1	5-3	1st (3 tied)	#1
1987-88	9-7	7-1	2-6	3rd (tie)	#3
1988-89	13-3	8-0	5-3	1st	#1
1989-90	11-5	6-2	5-3	3rd	#3
1990-91	8-8	6-2	2-6	6th	#6
1991-92	12-6	6-3	6-3	1st (tie)	#2
1992-93	8-10	6-3	2-7	8th	#8
1993-94	10-8	7-2	3-6	4th (tie)	#6
1994-95	11-7	7-2	4-5	4th	#4
1995-96	13-5	9-0	4-5	1st, BE 7	#2
1996-97	11-7	6-3	5-4	1st, BE 7	#2
1997-98	6-12	5-4	1-8	5th (tie), BE 7	#13
1998-99	6-12	3-6	3-6	10th	#10
1999-00	6-10	4-4	2-6	8th (tie)	#9
2000-01	10-6	5-3	5-3	2nd (tie), West	#2 West
2001-02	9-7	4-4	5-3	3rd (tie), West	#3 West
2002-03	6-10	3-5	3-5	5th, West	#5 West
2003-04	4-12	3-5	1-7	12th (tie)	#12
2004-05	8-8	5-3	3-5	7th (tie)	#7
2005-06	10-6	7-1	3-5	5th (tie)	#5
2006-07	13-3	7-1	6-2	1st	#1
2007-08	15-3	9-0	6-3	1st	#1
2008-09	7-11	4-5	3-6	11th (tie)	#12
2009-10	10-8	6-3	4-5	7th (tie)	#8
2010-11	10-8	5-4	5-4	8th	#8
2011-12	12-6	8-1	4-5	4th (tie)	#5
2012-13	14-4	8-1	6-3	1st (tie)	#1
2013-14	8-10	6-3	2-7	7th	#7
2014-15	12-6	7-2	5-4	2nd (tie)	#2
2015-16	7-11	4-5	3-6	8th	#8

2015-16 RESULTS (15-18, 7-11 BIG EAST) (HOME: 9-8/AWAY: 4-8/NEUTRAL: 2-2)

		_		Attendance	High Scorer/Rebounder
	EMBE		1 00 00 0-1	0.107	U 10 /U 10
14	T:	Radford	L, 82-80 2ot	8,187	Hayes 19/Hayes 12
		off Games	I 7E 71	17.050	Hayaa 16 /Hayaa 9
17	at Vassis	Maryland	L, 75-71	17,950	Hayes 16/Hayes 8
∠n u 20		, New York, N.Y. Wisconsin ^{MSG}	W 71 C1	10 220	Canaland 1E/Canaland 9
22	VS. VS.	Duke MSG	W, 71-61 L, 86-84	18,238 17,287	Copeland 15/Copeland 8 Copeland 21/Copeland 6
28	٧٥.	Bryant	L, 60-64 W, 77-47	7,876	Peak 20/Derrickson 12
20		Diyant	W, 77-47	7,070	T Cak 20/ Defficasoff 12
	EMBE				
1		MdEastern Shore	W, 68-49	4,062	Smith-Rivera 30/Hayes 9
5		Syracuse	W, 79-72	18,231	Hayes 21/Hayes 8
7		Brown	W, 74-57	4,690	Peak 13/Hayes 11
12		UNC Wilmington	W, 87-82	8,132	Smith-Rivera 27/Govan 8
15		Monmouth	L, 83-68	5,258	Smith-Rivera 18/Hayes 11
19		UNC Asheville	L, 79-73	7,596	Johnson 16/Hayes 18
22	at	Charlotte	W, 62-59	6,448	Copeland 12/Hayes 10
30	at	DE PAUL	W, 70-58	5,873	Two with 15/Two with 6
JANU	JARY				
2		MARQUETTE	W, 80-70	10,253	Smith-Rivera 15/Copeland 7
5	at	CREIGHTON	L, 79-66	16,425	Two with 17/Two with 6
9		DE PAUL	W, 74-63	8,435	Two with 17/Two with 7
13	at	ST. JOHN'S MSG	W, 93-73	7,837	Smith-Rivera 33/Smith-Rivera 6
16		VILLANOVA	L, 55-50	15,535	Smith-Rivera 15/Two with 6
19	at	XAVIER	W, 81-72	9,906	Campbell 21/Peak 10
23	at	Connecticut	L, 68-62	15,564	Cameron 13/Hayes 9
26		CREIGHTON	W, 74-73	6,897	Smith-Rivera 19/Copeland 10
30		PROVIDENCE	L, 73-69	14,481	Peak 19/Hayes 10
FEB	RUARY	ſ			
2	at	BUTLER	L, 87-76	8,080	Peak 22/Two with 5
6		SETON HALL	L, 69-61	9,167	Copeland 18/Copeland 9
8		ST. JOHN'S	W, 92-67	5,369	Smith-Rivera 24/Copeland 8
13	at	PROVIDENCE	L, 75-72	12,582	Derrickson 18/Derrickson 9
17		SETON HALL	L, 72-64	5,278	Govan 27/Three with 7
20		XAVIER	L, 88-70	10,652	Smith-Rivera 18/Govan 6
27		BUTLER	L, 90-87 ot	10,142	Smith-Rivera 26/Govan 10
MAR	CH				
1	at	MARQUETTE	L, 88-87	12,957	Copeland 32/Copeland 9
5	at	VILLANOVA WF	L, 84-71	20,173	Peak 31/Copeland 13
9	VS.	DePaul (BET)	W, 70-53	12,604	Smith-Rivera 20/Hayes 7
10	VS.	Villanova (BET)	L, 81-67	14,863	Peak 18/Hayes 9

^{MSG} Madison Square Garden; WF Wells Fargo Center (BET) BIG EAST Tournament

BIG EAST CHAMPIONSHIP RESULTS (1980-2016)

VS.	Won	Lost	VS.	Won	Lost	vs.	Won	Lost
Boston College	3	2	Pittsburgh	4	1	USF	1	0
Cincinnati	1	1	Providence	7	1	Villanova	5	1
Connecticut	2	6	Rutgers	0	1	Virginia Tech	0	0
DePaul	1	1	St. John's	5	1	West Virginia	2	1
Marquette	2	0	Seton Hall	5	3	Xavier	0	1
Miami	6	2	Syracuse	7	7	Total	52	29
Notre Dame	2	0	,					

CAREER LEADERS

CAREER LEADERS	
Points	Total-Avg.
Eric Floyd, 1978-82	2304-17.7
Patrick Ewing, 1981-85	2184-15.3
Reggie Williams, 1983-87	2117-15.3
Alonzo Mourning, 1988-92	2001-16.7
D'Vauntes Smith-Rivera, 2012-16	1,898-14.7
Othella Harrington, 1992-96	1839-13.9
David Wingate, 1982-86	1781-12.8
Austin Freeman, 2007-11	1761-13.6
Mike Sweetney, 2000-03	1750-18.2
Kevin Braswell, 1998-02	1735-13.5
Rebounds	Total-Avg.
Patrick Ewing, 1981-85	1316-9.2
Merlin Wilson, 1972-76	1230-11.4
Alonzo Mourning, 1988-92	1032-8.6
Othella Harrington, 1992-96	983-7.4
Mike Sweetney, 2000-03	887-9.2
Reggie Williams, 1983-87	886-6.4
Mike Laughna, 1969-72	833-10.8
Dikembe Mutombo, 1988-91	823-8.6
Roy Hibbert, 2004-08	808-5.9
Bill Martin, 1981-85	740-5.2
Assists	Total
Kevin Braswell, 1998-02	695
Joey Brown, 1990-94	677
Michael Jackson, 1982-86	671
John Duren, 1976-80	583
Dwayne Bryant, 1986-90	527
Chris Wright, 2007-11	442
Jim Brown, 1963-66	408
Fred Brown, 1980-84	390
D'Vauntes Smith-Rivera, 2012-16	380
Jonathan Wallace, 2004-08	378
Johannan Wanace, 2004-00	370
Steals	Total
Kevin Braswell, 1998-02	349
Eric Floyd, 1978-82	253
Joey Brown, 1990-94	236
Allen Iverson, 1994-96	213
David Wingate, 1982-86	209
Reggie Williams, 1983-87	206
Fred Brown, 1980-84	199
Gene Smith, 1980-84	191
Dwayne Bryant, 1986-90	187
John Duren, 1976-80	184
Blocked Shots	Total
Patrick Ewing, 1981-85	493
Alonzo Mourning, 1988-92	453
Dikembe Mutombo, 1988-91	354
Roy Hibbert, 2004-08	259
Ruben Boumtje Boumtje, 1997-01	255
Othella Harrington, 1992-96	201
Mike Sweetney, 2000-03	180
Jahidi White, 1994-98	152
Jameel Watkins, 1996-00	150
22331 Hadiiiio, 2000 00	100







Location: Milwaukee, WI Enrollment: 12,000 Founded: 1881 Nickname: Golden Eagles

Nickname: Golden Eagles Colors: Blue and Gold

Home Court: BMO Harris Bradley Center (18,600)

COACHING STAFF

Head Coach

Steve Wojciechowski (Duke '98) Office Phone: (414) 288-7130

Assistant Coaches

Chris Carrawell (Duke '00) Stan Johnson (Southern Utah '03) Brett Nelson (Florida '04)

ADMINISTRATION

President

Dr. Michael R. Lovell

Vice President/Director of Athletics

Bill Scholl

Athletics Phone: (414) 288-6303

Associate AD/Media Relations

Scott Kuykendall

Office Phone: (414) 288-4794 Cell Phone: (414) 807-3490

Email: scott.kuykendall@marquette.edu

2016-17 SCHEDULE

NOVEMBER

Vete	rans Classic, Annapolis, Md.	
11	vs. Vanderbilt (CBSSN)	6:3
14	Howard (FS1)	8:30
2K (Classic, Madison Square Garden	
17	vs. Michigan (ESPN2)	9:3
18	vs. SMU/Pittsburgh (ESPN2)	TBI
22	IUPUI (FS1)	
26	Houston Baptist (FS2)	7:30
30	Western Carolina (FS2)	8:30
DEC	EMBER	
4	at Georgia (ESPNU)	2:00
6	Fresno State (CBSSN)	
10	Wisconsin (FS1)	
19	St. Francis, Pa. (FS1)	
21	SIU-Edwardsville (FS1)	8:30
28	GEORGETOWN (FS1)	
JANI	JARY	
1	AT SETON HALL (FS1)	4:30
7	AT VILLANOVA WF (FS1)	
11	SETON HALL (FS1)	
14	DEPAUL (FSN)	
16	AT BUTLER (FS1)	Nooı
21	AT CREIGHTON (FS1)	4:30
24	VILLANOVA (FS1)	8:00
28	PROVIDENCE (FSN)	2:00
FEB	RUARY	
1	AT ST. JOHN'S MSG (FS2)	7:00
4	AT DEPAUL (FS1)	2:00
7	BUTLER (CBSSN)	9:00
11	AT GEORGETOWN (FOX)	Nooı
18	XAVIER (CBSSN)	8:00
21	ST. JOHN'S (FS1)	8:00
25	AT PROVIDENCE (CBSSN)	4:00
MAR	CH	
1	AT XAVIER (FS1)	
4	CREIGHTON (FOX/FS2/FSN)	2:30
MSG NA	adison Squaro Cardon, WF Walls Fargo Contor, All times are	Eactorn

GOLDEN EAGLES PREVIEW

The Big Picture:

With one of the youngest rosters in the nation last year and no scholar-ship seniors, Marquette put together a 20-13 season overall and was 8-10 in conference play. The Golden Eagles will be more experienced this season with four starters and a total of nine letterwinners returning. The only loss is a significant one, however. NBA first-round draft choice Henry Ellenson was taken 18th overall by the Detroit Pistons. Marquette has not been to the postseason since an NCAA Elite Eight appearance in 2013.

Who's Back:

Four double-figure scorers are back for third-year coach Steve Wojciechowski. Senior center Luke Fischer averaged 12.1 points and 6.2 rebounds. Senior guard Jajuan Johnson posted averages of 10.2 points and 3.2 rebounds. Primarily a perimeter shooter, he made 51.0 percent from the field. Guard Haanif Cheatham started every game in his freshman season and averaged 11.8 points, 3.4 rebounds and 2.2 assists. He was a BIG EAST All-Freshman pick. Guard Traci Carter also earned a starting spot as a freshman and averaged 5.4 points and 4.6 assists. Junior guard Duane Wilson averaged 11.6 points while making 15 starts. Junior forward Sandy Cohen III also made 15 starts and averaged 5.9 points, mostly on the wing. Sophomores Sacar Anim (1.1) and Matt Heldt add depth up front.

Who's Gone:

Ellenson, the BIG EAST Freshman of the Year, was the 18th player chosen in the first round, going to the Detroit Pistons. He was third in the BIG EAST in scoring with a 17.0 average and led the conference in rebounding with a 9.7 mark. Reserve forwards Wally Ellenson, Henry's brother, and Michael Mache also have departed.

Storylines:

Six of the returnees started at least 15 games last season. Transfer guards Andrew Rowsey and Katin Reinhardt add more experience and some proven scoring ability. Rowsey, from UNC Asheville, averaged 19.2 points two seasons ago and was third in the nation in free throw shooting, making 92.1 percent en route to all-league honors. Reinhardt, a graduate transfer from USC, averaged 11.4 points last season for the Trojans. Highly-touted freshman guard candidates Markus Howard and San Hauser will push to make the regular rotation.

Marquette

20	2015-16 STATISTICS						TOTAL	3-PTS						REBOUNDS												
##	Player	GP	GS	Min	Avg	FG	FGA	Pct	3FG	FGA	Pct	FT	FTA	Pct	Off	Def	Tot	Avg	PF	F0	Α	T0	Blk	Stl	Pts	Avg
13	ELLENSON, Henry	33	33	1107	33.5	194	435	.446	30	104	.288	143	191	.749	71	250	321	9.7	84	1	59	79	49	27	561	17.0
	Conference-Only	18	18	643	35.7	106	236	.449	15	57	.263	80	109	.734	32	143	175	9.7	52	0	25	41	31	18	307	17.1
40	FISCHER, Luke	33	33	932	28.2	158	260	.608	0	0	.000	83	122	.680	100	103	203	6.2	97	6	32	57	47	15	399	12.1
	Conference-Only	18	18	505	28.1	83	136	.610	0	0	.000	29	45	.644	40	49	89	4.9	60	3	19	33	20	10	195	10.8
25	CHEATHAM, Haanif	33	33	974	29.5	131	268	.489	29	75	.387	100	122	.820	13	98	111	3.4	67	1	73	88	1	34	391	11.8
	Conference-Only	18	18	575	31.9	73	161	.453	17	50	.340	59	69	.855	9	55	64	3.6	41	1	38	55	1	21	222	12.3
01	WILSON, Duane	33	15	939	28.5	131	307	.427	54	156	.346	68			10	75	85	2.6	76	1	84	67	6	43	384	11.6
	Conference-Only	18	9	505	28.1	67	162	.414	25	74	.338	43	64	.672	3	35	38	2.1	42	0	39	37	2	21	202	11.2
23	JOHNSON, Jajuan	32	16	757	23.7	123	241	.510	25	65	.385	55	69	.797	24	79	103	3.2	48	0	63	50	8	51	326	10.2
0.5	Conference-Only	17	12	428	25.2	64	119	.538	13	29	.448	21	30	.700	13	43	56	3.3	30	0	38	29	3	25	162	9.5
05	COHEN III, Sandy	32	15	745	23.3	61	139	.439	27	76	.355	40	54	.741	9	94	103	3.2	83	2	57	35	14	24	189	5.9
01	Conference-Only	17	6	360	21.2	21	54	.389	6	24	.250	23	29	.793	3	47	50	2.9	43	1	18	19	6	/	71	4.2
21	CARTER, Traci	33	19	790	23.9	54	157	.344	22	70	.314	48	65	.738	14	68	82	2.5	99	4	153	77	5	48	178	5.4
00	Conference-Only	18	8	429	23.8	34	89	.382	14	40	.350	20	31	.645	6	30	36	2.0	58	4	87	42	3	29	102	5.7
22	ELLENSON, Wally	29	1	254	8.8	20	51	.392	5	20	.250	10	18	.556	19	46	65	2.2	39	0	10	8	4	10	55	1.9
00	Conference-Only	17	1	124	7.3	10	27	.370	3	9	.333	9	13	.692	11	17	28	1.6	22	0	2	5	1	4	32	1.9
02	ANIM, Sacar	17	0	83	4.9	8	17	.471	2	5	.400	1	6	.167	5	2	1	0.4	9	0	1	5	0	4	19	1.1
10	Conference-Only	20	0	26	3.7	2	5	.400	1	3	.333	1	3	.333	I	0	17	0.1	2	0	1	0	0	0	6	0.9
12	HELDT, Matt	20 11	0	101 53	5.1 4.8	4 2	10 5	.400	0	0	.000	5	9	.556	6 3	11	17	0.9	18 9	0	1	8 4	3 2	2	13 5	0.7
E 2	Conference-Only	11	0	23 8		0	2	.000	0	0	.000	1	2	.500	0	0	10	0.9	0	0	1	0	0	0	1	0.5
52	MAROTTA, Cam Conference-Only	ა 0	0	0	2.7 0.0	•	_	.000	0	1	.000	0	2	.000	•	0	0	0.0	0	0	0	0	0	0	1	0.0
42	MACHE. Michael	4	0	10	2.5	0	0	.000	0	0	.000	1	0	.500	0	0	2	0.0	0	0	0	0	0	0	0	0.0
42	Conference-Only	2	0	2	1.0	0	0	.000	0	0	.000	0	0	.000	0	0	0	0.0	0	0	0	0	0	0	0	0.0
	TEAM	2	U	L	1.0	U	U	.000	U	U	.000	U	U	.000	38	43	81	2.5	1	U	U	11	U	U	U	0.0
	Conference-Only														24	19	43	2.4	1			7				
	Total	33				884	1888	.468	194	572	.339	555	764	.726	311	869	1180		621	15	533	485	137	258	2517	76.3
	Conference-Only	18				462	994	.465	94	286	.329	286		.724	145	445	590	32.8	360		267	272	69		1304	72.4
	Opponents	33				886	2073	.427	246	718	.343	430	580	.741	385	796	1181	35.8	674	-	534	462	108		2448	74.2
	Conference-Only	18				485	1082	.448	127	356	.357	278	371	.749	189	443	632	35.1	359	7	299	245	69	123	1375	76.4
	comoronoc omy	.0				. 50	.002		.21	000	.007	210	071	., 10	.00	. 10	502	00.1	500	•	200	210	00	.20	.070	70.7

2016-17 ROSTER

No.	Name	Pos.	Ht.	Wt.	Yr.	Hometown /Previous School)
2	Sacar Anim	G	6-5	205	So.	Minneapolis, Minn. / DeLaSalle
21	Traci Carter	G	6-0	175	So.	Philadelphia, Pa. / Life Center Academy
25	Haanif Cheatham	G	6-5	195	So.	Fort Lauderdale, Fla. / Pembroke Pines
5	Sandy Cohen, III	F	6-6	200	Jr.	Seymour, Wis. / Seymour
40	Luke Fischer	С	6-11	250	Sr.	Germantown, Wis. / Germantown
10	Sam Hauser	G	6-7	225	Fr.	Stevens Point, Wis. / Stevens Point Area
12	Matt Heldt	С	6-10	245	So.	Neenah, Wis. / Neenah
0	Markus Howard	G	5-11	175	Fr.	Chandler, Ariz. / Findlay Prep
23	Jajuan Johnson	G	6-5	205	Sr.	Memphis, Tenn. / Southwind
52	Cam Marotta	G	5-10	165	So.	Mequon, Wis. / Homestead
22	Katin Reinhardt	G	6-6	210	Gr.	Dana Point, Calif. / USC
30	Andrew Rowsey	G	5-10	180	Jr.	Lexington, Va. / UNC Asheville
1	Duane Wilson	G	6-2	185	Jr.	Milwaukee, Wis. / Dominican

2016-17 NEWCOMERS

Sam Hauser, G, Fr., 6-6, 210 Stevens Point, Wis./Stevens Point

• Led his high school team to two state titles.

Markus Howard, G, Fr., 5-11, 185 Chandler, Ariz./Findlay Prep (Nev.)

• Helped USA Basketball teams win gold medals each of the past two summers.

Katin Reinhardt, G, Gr., 6-6, 220 Dana Point, Calif./Mater Dei

• A graduate transfer from USC, he averaged 11.4 points last season.

Andrew Rousey, G, Jr., 5-10, 180 Lexington, Va./UNC Asheville

- A transfer from UNC Asheville, he averaged 19.2 points two seasons ago.
- Was fourth in the nation in free throw shooting, making 92.1 percent.





HEAD COACH STEVE WOJCIECHOWSKI

Hired at Marquette: April 1, 2014

Coaching File: Assistant/Associate head coach, Duke (1999-2014).

Highlights: During his coaching tenure at Duke, the Blue Devils won two NCAA national championships (2010, 2001) and compiled a 441-92 record. Duke played in the NCAA Tournament every season. Served as court coach and scout for the USA Basketball Men's Senior National Team (2006-12), including the gold medal teams in the 2008 Beijing Olympics and the 2012 London Olympics.

Collegiate File: At Duke, he was named the top defensive player in the country as a senior. Was a two-time AII-ACC selection and honorable mention Associated Press AII-America.

Education: B.S. Duke, 1998. Major: Sociology.

Personal: Native of Severna Park, Md.; Birthdate: 8-11-76. Steve and his wife Lindsay have two sons, Jack and Charlie.

WOJCIECHOWSKI'S RECORD

Career Record (two years)	
BIG EAST Regular Season Record (two years)	2-2 (.500)
NCAA Record	

YEAR-BY-YEAR

	Overall	Conference	Conf. Tourn.	Postseason
2014-15	13-19	4-14	1-1	
2015-16	20-13	8-10	1-1	

REGULAR SEASON GAMES

Home Record: 70-27

Best Home Record: 9-0 in 2011-12 and 2012-13

Worst Home Record: 3-6 in 2014-15

Most Consecutive Home Wins: 20 in 2011-12 through 2013-14

Most Consecutive Home Losses: 6 in 2014-15

Road Record: 42-55

Best Road Record: 5-4 in 2008-09, 2009-10, 2011-12, 2012-13

Worst Road Record: 1-8 in 2014-15 Most Consecutive Road Wins: 5 in 2009-10

Most Consecutive Road Losses: 7, 2 in 2013-14 and 5 in 2014-15

Longest Winning Streak: 9 games in 2008-09 **Longest Losing Streak:** 6 twice in 2014-15

BIG EAST REGULAR SEASON RESULTS

Year	Won-Lost	Home	Away	Finish	Championship Seed
2005-06	10-6	7-1	3-5	T-4th	#4
2006-07	10-6	6-2	4-4	T-5th	#6
2007-08	11-7	7-2	4-5	T-5th	#6
2008-09	12-6	7-2	5-4	5th	#5
2009-10	11-7	6-3	5-4	T-5th	#5
2010-11	9-9	6-3	3-6	T-9th	#11
2011-12	14-4	9-0	5-4	2nd	#2
2012-13	14-4	9-0	5-4	T-1st	#3
2013-14	9-9	6-3	3-6	6th	#6
2014-15	4-14	3-6	1-8	T9th	#9
2015-16	8-10	4-5	4-5	7th	#7

BIG EAST CHAMPIONSHIP RESULTS (1980-2016)

VS.	Won	Lost
Cincinnati	0	0
Connecticut	0	0
DePaul	0	0
Georgetown	0	2
Louisville	0	2
Notre Dame	1	1
Pittsburgh	0	2
Providence	1	0
Rutgers	0	0
St. John's	4	0
Seton Hall	2	0
USF	0	0
Syracuse	0	0
Villanova	1	2
West Virginia	1	0
Xavier	0	2
Total	10	11

2015-16 RESULTS (20-13, 8-10 BIG EAST) (HOME: 12-7/AWAY: 6-5/NEUTRAL: 2-1)

NOV	TMDE	D.		Attendance	High Scorer/Rebounder
	EMBE	K lassic, Milwaukee, Wis.			
13	ilius Gi	Belmont	L, 83-80	12,268	H. Ellenson 21/Ellenson 16
16		IUPUI	W, 75-71 ot	11,597	H. Ellenson 18/Fischer 10
	itt Tina	ff Games	VV, 75-71 UL	11,557	II. LIICIISUII 10/11SCIICI 10
19	ιι πρυ	lowa	L, 89-61	13,297	Cheatham 12/Ellenson 8
	nds C	lassic, Brooklyn, N.Y.	L, 0J-01	13,237	Offication 12/ Elicison o
23	VS.	LSU BC	W, 81-80	5,775	Fischer 19/H. Ellenson 11
24	VS.	Arizona State BC	W, 78-73 ot	4,777	Two with 18/H. Ellenson 11
29	٧٥.	Jackson State	W, 80-61	11,764	Cheatham 24/H. Ellenson 10
DEC	EMBEI	R			
2		Grambling State	W, 95-49	11,618	Johnson 20/H. Ellenson 8
5		Maine	W. 104-67	12,304	H. Ellenson 23/Two with 7
8		San Jose State	W, 80-62	11,696	Cohen III 24/Fischer 13
12	at	Wisconsin	W, 57-55	17,287	H. Ellenson 15/H. Ellenson 11
21		Chicago State	W, 91-74	11,917	H. Ellenson 19/H. Ellenson 13
27		Presbyterian	W, 84-66	12,226	Two with 17/H. Ellenson 15
30		SETON HALL	L, 83-63	13,314	Two with 13/H. Ellenson 14
JANI	JARY				
2	at	GEORGETOWN	L, 80-70	10,253	Wilson 17/Fischer 9
5	at	PROVIDENCE	W, 65-64	10,446	Cheatham 16/H. Ellenson 10
9		ST. JOHN'S	W, 81-75	13,468	Fischer 18/H. Ellenson 10
13	at	VILLANOVA	L, 83-68	6,500	Cheatham 17/H. Ellenson 8
16		XAVIER	L, 74-66	14,864	H. Ellenson 20/W. Ellenson 8
20		DE PAUL	L, 57-56	12,695	Wilson 19/H. Ellenson 6
23	at	ST. JOHN'S CA	W, 78-73	1,032	Wilson 17/H. Ellenson 18
27		Stetson	W, 74-60	11,756	Johnson 22/H. Ellenson 11
30		BUTLER	W, 75-69	15,234	H. Ellenson 32/H. Ellenson 10
FEB	RUARY	1			
3	at	SETON HALL	L, 79-62	6,008	Fischer 17/H. Ellenson 10
6	at	XAVIER	L, 90-82	10,509	H. Ellenson 22/Cohen III 9
10		PROVIDENCE	W, 81-75 2ot	14,616	H. Ellenson 26/H. Ellenson 16
13		CREIGHTON	L, 65-62	15,844	H. Ellenson 16/H. Ellenson 8
20	at	DE PAUL	W, 73-60	8,524	Cheatham 20/H. Ellenson 9
24	at	CREIGHTON	W, 66-61	17,412	H. Ellenson 22/H. Ellenson 10
27		VILLANOVA	L, 89-79	19,043	Two with 19/H. Ellenson 6
MAR	CH				
1		GEORGETOWN	W, 88-87	12,957	Fischer 23/H. Ellenson 11
5	at	BUTLER	L, 95-74	9,244	H. Ellenson 29/H. Ellenson 8
9	at	St. John's (BET)	W, 101-93	12,604	H. Ellenson 27/H. Ellenson 14
10	VS.	Xavier (BET)	L, 90-72	13,813	Johnson 19/Fischer 9

MSG Madison Square Garden; BC Barclays Center; CA Carnesecca Arena (BET) BIG EAST Tournament

REER	

CAREER LEADERS	
Points	Total-Avg.
Jerel McNeal, 2005-09	1985-15.3
Lazar Hayward, 2006-10	1859-13.5
George Thompson, 1966-69	1773-20.4
Dominic James, 2005-09	1749-13.6
Butch Lee, 1974-78	1735-15.1
Travis Diener, 2001-05	1691-14.1
Brian Wardle, 1997-01	1690-14.4
Tony Smith, 1986-90	1688-14.8
Wesley Matthews, 2005-09	1673-13.2
Bo Ellis, 1973-77	1663-14.0
Dahamata	Tatal Assa
Rebounds	Total-Avg.
Don Kojis, 1958-61	1222-15.1
Bo Ellis, 1973-77	1085-9.1
Terry Rand, 1953-56	978-12.7
Walt Mangham, 1957-60	938-12.3
Lazar Hayward, 2006-10	910-6.6
Tom Flynn, 1963-66	771-9.9
Paul Carbins, 1963-67	768-9.7
Trevor Powell, 1987-91	765-6.8
John Glaser, 1955-58	753-10.6
Damon Key, 1990-94	739-6.39
Assists	Total
Tony Miller, 1992-95	956
Dominic James, 2005-09	632
Travis Diener, 2001-05	617
Aaron Hutchins, 1995-98	550
Lloyd Walton, 1974-76	480
Tony Smith, 1987-90	469
Jerel McNeal, 2005-09	455
Junior Cadougan, 2009-13	435
Cordell Henry, 1999-02	430
Glenn Rivers, 1981-83	409
Ctania	Total
Steals	Total
Jerel McNeal, 2005-09	287
Michael Wilson, 1979-82	272
Mandy Johnson, 1982-85	253
Dominic James, 2005-09	238
Glenn Rivers, 1981-83	203
Tony Smith, 1987-90	190
Michael Sims, 1985-88	188
Tony Miller, 1992-95	185
Aaron Hutchins, 1995-98	165
Travis Diener, 2001-05	158
Lazar Hayward, 2006-10	158
Kerry Trotter, 1983-86	158
Blocked Shots	Total
Jim McIlavine, 1991-94	399
Amal McCaskill 1992, 94-96	175
Faisal Abraham, 1994-97	172
Chris Otule, 2008-12	145
Michael Wilson, 1979-82	119
Scott Merritt, 2000-04	113
Walter Downing, 1985-86	103
	_ ,,







Location: Providence, RI Enrollment: 3,866 Founded: 1917 Nickname: Friars

Colors: Black, White and Silver

Home Court: Dunkin' Donuts Center (12,993)

COACHING STAFF

Head Coach

Ed Cooley (Stonehill '94) Office Phone: (401) 865-2266

Assistant Coaches

Jeff Battle (Marshall '85) Brian Blaney (Roanoke '94)

ADMINISTRATION

President

Rev. Brian J. Shanley, O.P.

Director of Athletics

Robert Driscoll, Jr.

Athletics Phone: (401) 865-2265

Associate AD/Communications

Arthur Parks

Office Phone: (401) 865-2759 Cell Phone: (401) 378-7334 Email: aparks@providence.edu

2016-17 SCHEDULE

NOVEMBER								
14 Vermont (FS2)	7:00							
Gavitt Tipoff Games								
17 at Ohio State (BTN)) 7:00							
19 Grambling State (F	S2)Noon							
21 St. Francis, N.Y. (F	S1)6:30							
Emerald Coast Classic, D	estin, Fla.							
25 vs. Memphis (CBS)	SN)9:30							
26 vs. Iowa/Virginia (U	CBSSN) TBD							
	S2)6:30							
DECEMBER								

Massachusetts (FS1)......Noon

Wagner (FS1)Noon

10

17

23

JANU	JARY	
1	AT BUTLER (CBSSN)	3:00
4	GEORGETOWN (CBSSN)	7:00
7	CREIGHTON (CBSSN)	2:00
10	AT DEPAUL (FS1)	9:00
14	SETON HALL (FSN)	Noor
16	AT GEORGETOWN (FS1)	9:00
21	AT VILLANOVA WF (FOX)	Noor
25	ST. JOHN'S (FS1)	6:30
28	AT MARQUETTE (FSN)	8:30

FEBRUARY

LEDI	IOANI	
1	VILLANOVA (FS1)	7:00
8	AT SETON HALL (FS1)	8:30
11	BUTLER (CBSSN)	4:00
15	XAVIER (FS1)	6:30
22	AT CREIGHTON (FSN)	8:00
25	MARQUETTE (CBSSN)	4:00
28	DEPAUL (FS1)	8:30

MARCH

4 AT ST. JOHN'S - MSG (FOX or FS2)Noon

FRIARS PREVIEW

The Big Picture:

The Friars have made the NCAA Tournament in each of the last three seasons under coach Ed Cooley. It's the first time the Friar program has been to three straight NCAA tourneys since 1972-74. Last year's victory total of 24 was the highest in 19 seasons. The challenge for a fourth straight bid will be significant after losing Kris Dunn and Ben Bentil to the NBA. The Friars do have some solid experience on hand and they have established a winning tradition. Some dependence on newcomers may be critical to keep the postseason streak alive.

Who's Back:

Bullock emerged as a quality BIG EAST performer last season. The 6-8 junior forward became a full time starter and averaged 11.4 points and 6.8 rebounds. Jalen Lindsey, a 6-7 junior guard, made 17 starts and averaged 7.0 points. Kyron Cartwright provided support to Dunn's lead guard role, but still led the BIG EAST in assist/turnover ratio with a 2.9 mark. Six-eight Ryan Fazekas earned a starting position on the wing as a freshman, though he was slowed by illness and injury. A sharp 3-point threat, he still averaged 5.1 points in 12 starts. Drew Edwards played 10.4 minutes per game as a freshman guard and averaged 2.4 points.

Who's Gone:

No league team lost what the Friars lost. Kris Dunn, the BIG EAST Player of the Year and Defensive Player of the Year, and Ben Bentil, the BIG EAST Most Improved Player, were drafted by the NBA. Dunn, who was chosen fifth overall by the Minnesota Timberwolves, was ranked in the top five of the BIG EAST in points (16.4-4th), assists (6.2-2nd), and steals (2.5-1st). Bentil was first in scoring with a 21.1 average and fourth in rebounding with a 7.7 mark. Guard Junior Lomomba (5.3, 2.5), a starter who also excelled defensively, also departed along with reserve forward Quadree Smith and guard Tyree Chambers.

Storylines:

The Friars will welcome some of their returnees taking on leadership roles this season. Bullock, Lindsey, Cartwright, Edwards and Fazekas all have BIG EAST experience. Without Dunn and Bentil, they also will have more of an opportunity to step up in production. Newcomers could have chances to make some immediate contributions. Sophomore guard Isaiah Jackson is a transfer from George Mason. Six-seven Emmitt Holt, a junior college transfer, is a power forward candidate. The other new faces are freshmen — 6-7 guard Alpha Diallo, 6-2 guard Maliek White and 6-9 forward Kalif Young.

WF Wells Fargo Center; All times are Eastern.

Providence

20	15-16 STATIST	'IC	3						TOTAL			3-PTS				REBOUNDS											
##	Player	GP	GS	Min	Avg	FG	FGA	Pct	3FG	FGA	Pct	FT	FTA	Pct	Off	Def	Tot	Avg	PF	F0	Α	T0	Blk	Stl	Pts	Avg	
00	BENTIL, Ben	35	33	1198	34.2	246	533	.462	52	158	.329	194	248		94	174	268	7.7	97	3	40	67	36	30	738	21.1	
	Conference-Only	18	17	650	36.1	128	285	.449	30	93	.323	127	158	.804	51	87	138	7.7	52	1	22	40	19	15	413	22.9	
03	DUNN, Kris	33	32	1088	33.0	184	411	.448	42	113	.372	132	190		36	140	176	5.3	93	3	206	116	20	82	542	16.4	
	Conference-Only	18	17	625	34.7	94	221	.425	26	69	.377	77	111	.694	19	79	98	5.4	55	3	106	71	8	44	291	16.2	
05	BULLOCK, Rodney	35	35	1149	32.8	145	327	.443	34	101	.337	76	106		77	162	239	6.8	104	2	34	63	47	24	400	11.4	
	Conference-Only	18	18	602	33.4	60	152	.395	21	60	.350	38	54	.704	33	79	112	6.2	55	2	19	33	23	10	179	9.9	
21	LINDSEY, Jalen	33	17	861	26.1	80	210	.381	39	145	.269	33	45	.733	46	98	144	4.4	49	0	24	23	4	17	232	7.0	
	Conference-Only	17	9	398	23.4	34	96	.354	17	66	.258	21	23	.913	27	39	66	3.9	22	0	9	12	1	9	106	6.2	
24	CARTWRIGHT, Kyron	35	10	847	24.2	73	201	.363	20	55	.364	39	58	.672	11	67	78	2.2	72	1	139	49	2	32	205	5.9	
	Conference-Only	18	8	479	26.6	41	120	.342	13	38	.342	27	37	.730	8	46	54	3.0	39	1	76	28	0	21	122	6.8	
32	LOMOMBA, Junior	35	35	855	24.4	63	156	.404	15	47	.319	43	64	.672	28	60	88	2.5	63	0	68	44	1	13	184	5.3	
	Conference-Only	18	18	405	22.5	27	79	.342	9	28	.321	19	32	.594	17	34	51	2.8	34	0	32	24	0	9	82	4.6	
35	FAZEKAS, Ryan	28	12	526	18.8	47	129	.364	34	99	.343	14	19	.737	21	46	67	2.4	36	0	9	8	6	11	142	5.1	
	Conference-Only	16	3	267	16.7	23	76	.303	16	59	.271	6	8	.750	16	27	43	2.7	22	0	5	6	4	6	68	4.3	
25	EDWARDS, Drew	33	0	342	10.4	26	79	.329	10	36	.278	17	28	.607	17	35	52	1.6	43	1	23	7	4	12	79	2.4	
	Conference-Only	18	0	183	10.2	9	41	.220	3	16	.188	14	20	.700	8	24	32	1.8	25	1	11	5	3	5	35	1.9	
10	SMITH, Quadree	19	1	96	5.1	10	19	.526	0	0	.000	13	17	.765	7	13	20	1.1	21	0	1	5	1	3	33	1.7	
	Conference-Only	8	0	33	4.1	5	8	.625	0	0	.000	2	3	.667	1	3	4	0.5	7	0	1	1	0	2	12	1.5	
22	COUNCIL, Ricky	14	0	46	3.3	4	19	.211	3	18	.167	3		1.000	0	6	6	0.4	3	0	1	4	2	2	14	1.0	
	Conference-Only	5	0	7	1.4	0	4	.000	0	4	.000	3	-	1.000	0	1	1	0.2	1	0	0	0	0	0	3	0.6	
34	PLANEK, Tom	14	0	32	2.3	2	3	.667	0	0	.000	2	3	.667	2	0	2	0.1	4	0	1	0	0	1	6	0.4	
	Conference-Only	6	0	13	2.2	0	0	.000	0	0	.000	2		1.000	2	0	2	0.3	3	0	0	0	0	1	2	0.3	
14	CHAMBERS, Tyree	11	0	24	2.2	1	2	.500	0	1	.000	0	0	.000	0	3	3	0.3	5	0	4	3	0	2	2	0.2	
	Conference-Only	6	0	10	1.7	0	0	.000	0	0	.000	0	0	.000	0	0	0	0.0	4	0	0	2	0	2	0	0.0	
12	WOODRING, Casey	6	0	11	1.8	0	4	.000	0	3	.000	0	0	.000	1	2	3	0.5	1	0	0	0	0	0	0	0.0	
	Conference-Only	2	0	3	1.5	0	0	.000	0	0	.000	0	0	.000	1	0	1	0.5	0	0	0	0	0	0	0	0.0	
	TEAM														62	54	116	3.3	2			8					
	Conference-Only														37	31	68	3.8	2			4					
	Total	35				881	2093	.421	249	776	.321	566			402	860	1262		593		550	397	123		2577	73.6	
	Conference-Only	18				421	1082	.389	135	433	.312	336			220		670	37.2	321	8	281	226	58	124	1313	72.9	
	Opponents	35				909	2067	.440	221	685	.323	416	578		373			36.9	700		460	509	116		2455	70.1	
	Conference-Only	18				477	1094	.436	98	344	.285	248	335	.740	204	492	696	38.7	382	11	225	260	65	119	1300	72.2	

2016-17 ROSTER

No.	Name	Pos.	Ht.	Wt.	Yr.	Hometown/Previous School
5	Rodney Bullock	F	6-8	225	Jr.	Hampton, Va./Kecoughtan
24	Kyron Cartwright	G	5-11	185	Jr.	Compton, Calif./Compton
22	Ricky Council II	G	6-5	200	So.	Durham, N.C./Moravian Prep
11	Alpha Diallo	G	6-7	205	Fr.	New York, N.Y./Brewster Academy
2	Bryan Donovan	G	6-0	180	Fr.	Gainesville, Fla./Bishop McGuinness
25	Drew Edwards	G	6-4	190	So.	Perry Hall, Md./Calvert Hall
35	Ryan Fazekas	G	6-8	215	So.	Chesterton, Ind./Marquette Catholic
15	Emmitt Holt	F	6-7	230	Jr.	Webster, N.Y./ Indian Hills CC
44	Isaiah Jackson	G	6-6	225	So.	Gainesville, Fla./George Mason
21	Jalen Lindsey	G	6-7	220	Jr.	Murfreesboro, Tenn./Huntington Prep
34	Tom Planek	F	6-6	210	Jr.	Oak Park, III./Fenwick High School
4	Maliek White	G	6-2	180	Fr.	Richmond, Va./George Wythe
12	Casey Woodring	G	6-2	190	Sr.	Darien, Conn./Cushing Academy
13	Kalif Young	F	6-9	250	Fr.	Vaughan, Ontario/Orangeville Prep

2016-17 NEWCOMERS

Alpha Diallo, G, Fr., 6-7, 205

New York, N.Y./Brewster Academy (N.H.)

• Last summer, averaged 20.5 points while playing for Team Africa in adidas National Tournament.

Bryan Donovan, G, Fr., 6-0, 180 Gainesville, Fla./Bishop McGuinness

• Walk-on who is the son of former Friar and Oklahoma City Thunder coach Billy Donovan.

Emmitt Holt, F, Jr., 6-7, 230 Webster, N.Y./Indian Hills JC (Iowa)

- Averaged 68.9 percent from the floor at Indian HIIs JC.
- Started his playing career at Indiana.

Maliek White, G, Fr., 6-2, 180 Richmond, Va./George Wythe

• Led his high school team to a state title as a junior.

Kalif Young, F, Fr., 6-9, 250 Vaughn, Ontario/Orangeville Prep

• Played in the Biosteel Games, which features the top 24 players in Canada.





HEAD COACH

Hired at Providence: March 22, 2011

Coaching File: Fairfield, Head coach (2007-11); Boston College, Assistant coach (1997-06); Rhode Island, Assistant coach (1996-97); Stonehill College, Assistant coach (1995-96); UMass-Dartmouth, Assistant coach (1994-95).

Highlights: 2016 NCAA (Second Round); 2015 NCAA; 2014 NCAA; 2014 BIG EAST Tournament title; 2013 NIT quarterfinals; 2011 NIT second round;

Collegiate File: Was a four-year player at Stonehill College and a three-time captain.

Education: B.A., History, Stonehill, 1994.

Personal: A native of Providence, attended Central High School and earned two Rhode Island High School player of the Year honors before attending Stonehill. He and his wife, Nurys, have one daughter Olivia, and one son, Isaiah.

COOLEY'S RECORD

Career Record (10 years)	103-67 (.606)
BIG EAST Regular Season Record (five years)	5-4 (.556)
NCAA Record (three appearances)	

YEAR-BY-YEAR

		O verall	Conference	Conf. Tourn.	Postseason
2006-07	Fairfield	13-19	10-8/T5th	0-1	
2007-08	Fairfield	14-16	11-7/T5th	0-1	
2008-09	Fairfield	17-15	9-9/T4th	1-1	
2009-10	Fairfield	23-11	13-5/2nd	2-1/2nd	
2010-11	Fairfield	25-8	15-3/1st	1-1	1-1 NIT
2011-12	Providence	15-17	4-14/15th	0-1	
2012-13	Providence	19-15	9-9/T9th	0-1	2-1 NIT
2013-14	Providence	23-12	10-8/T3rd	3-0/1st	0-1 NCAA
2014-15	Providence	22-12	11-7/4th	1-1	0-1 NCAA
2015-16	Providence	24-11	10-8/T4th	1-1	1-1 NCAA

REGULAR SEASON GAMES

Home Record: 153-144

Best Home Record: 8-1 in 1993-94 **Worst Home Record:** 0-3 in 1979-80

Most Consecutive Home Wins: 8 over 1995-96 and 1996-97 seasons
Most Consecutive Home Losses: 7 over 1979-80/80-81 seasons

Road Record: 89-208

Best Road Record: 6-2 in 2003-04 Worst Road Record: 0-9 in 2010-11

Most Consecutive Road Wins: 3 in 1988-89, 1989-90 and 2000-01

Most Consecutive Road Losses: 15 over 2009-10 and 2010-11 seasons

Longest Winning Streak: 6 games in 1986-87

Longest Losing Streak: 11 games over 1979-80/80-81 seasons **Longest Losing Streak (single season)**: 10 games in 2009-10

BIG EAST REGULAR SEASON RESULTS

		· · · · · · · · · · · · · · · · · · ·			
Year	Won-Lost	Home	Away	Finish	Championship Seed
1979-80	0-6	0-3	0-3	7th	#7
1980-81	3-11	2-5	1-6	8th	#8
1981-82	2-12	2-5	0-7	7th (tie)	#7
1982-83	4-12	2-6	2-6	8th	#8
1983-84	5-11	4-4	1-7	7th (tie)	#8
1984-85	3-13	2-6	1-7	8th	#8
1985-86	7-9	4-4	3-5	5th	#5
1986-87	10-6	6-2	4-4	4th (tie)	#4
1987-88	5-11	5-3	8-0	8th	#8
1988-89	7-9	4-4	3-5	5th (tie)	#6
1989-90	8-8	4-4	4-4	5th (tie)	#6
1990-91	7-9	6-2	1-7	7th (tie)	#7
1991-92	6-12	4-5	2-7	9th	#9
1992-93	9-9	6-3	3-6	4th (tie)	#5
1993-94	10-8	8-1	2-7	4th (tie)	#4
1994-95	7-11	5-4	2-7	6th (tie)	#6
1995-96	9-9	5-4	4-5	3rd, BE 7	#6
1996-97	10-8	7-2	3-6	2nd BE 7	#4
1997-98	7-11	4-5	3-6	4th, BE 7	#8
1998-99	9-9	4-5	5-4	6th (tie)	#7
1999-00	4-12	2-6	2-6	12th	#12
2000-01	11-5	6-2	5-3	2nd, East	#2 East
2001-02	6-10	5-3	1-7	6th, East	#6 East
2002-03	8-8	5-3	3-5	3rd (tie), East	#3 East
2003-04	11-5	5-3	6-2	3rd (tie)	#3
2004-05	4-12	2-6	2-6	9th	#9
2005-06	5-11	3-5	2-6	13th	(DNQ)
2006-07	8-8	6-2	2-6	10th	#10
2007-08	6-12	4-5	2-7	12th (tie)	#2
2008-09	10-8	6-3	4-5	7th (tie)	#8
2009-10	4-14	2-7	2-7	15th	#15
2010-11	4-14	4-5	0-9	14th	#14
2011-12	4-14	3-6	1-8	15th	#15
2012-13	9-9	5-4	4-5	9th (tie)	#9
2013-14	10-8	6-3	4-5	3rd (tie)	#4
2014-15	11-7	6-3	5-4	4th	#4
2015-16	10-8	5-4	5-4	4th (tie)	#4

BIG EAST CHAMPIONSHIP RESULTS (1980-2016)

VS.	Won	Lost
Butler	1	0
Boston College	1	1
Cincinnati	0	1
Connecticut	2	2
Creighton	1	0
DePaul	1	0
Georgetown	1	7
Louisville	0	1
Marquette	0	1
Notre Dame	1	0
Pittsburgh	0	1
Rutgers	1	0
St. John's	5	2
Seton Hall	3	5
Syracuse	1	2
Villanova	1	8
West Virginia	2	3
Total	21	34


2015-16 RESULTS (24-11, 10-8 BIG EAST) (HOME: 13-4/AWAY: 7-4/NEUTRAL: 4-3)

NOVEMBER A	NOV	FMDF			Attendance	High Scorer/Rebounder
Bartil Tipoff Games Brown W, 60-59 8,069 Bentil 18/Bentil 12		FMRF		W 7C C4	0.477	D 20/Dantil 11
18		+ Tina		W, 76-64	9,477	Dunn 32/Bentii 11
21 Brown W, 94-73 8,706 Bullock 24/Bullock 10 23 NJIT W, 83-76 5,009 Dunn 22/Bullock 12 Wooden Legacy, Fullerton & Anaheim, Ca. 26 vs. Evansville W, 74-64 2,460 Bentil 24/Bentil 8 27 vs. Arizona W, 69-65 2,873 Bentil 21/Bullock 4 29 vs. Michigan State L, 77-64 4,393 Dunn 21/Bentil 7 DECEMBER 2 Hartford W, 89-66 5,196 Bentil 21/Dunn 10 5 at Rhode Island W, 74-72 7,678 Bentil 23/Bentil 8 9 Boston College W, 66-51 8,425 Bullock 17/Lindsey 9 12 Bryant W, 74-67 7,369 Edwards 17/Bullock 14 19 Rider W, 73-65 7,352 Bentil 19/Lindsey 13 11 at Bustler W, 81-73 9,100 Bullock 25/Bullock 10 JANUARY 2 ST. JOHN'S W, 83-65 12,410 Dunn 26/Two with 9 5 MARQUETTE L, 65-64 10,446 Bentil 28/Two with 9 12 at CREIGHTON W, 50-48 17,073 Dunn 20/Two with 8 16 SETON HALL L, 81-72 11,148 Bentil 21/Bentil 19 19 BUTLER W, 71-68 10,918 Bentil 21/Bentil 19 19 BUTLER W, 71-68 10,918 Bentil 21/Bentil 13 26 XAVIER L, 75-68 12,804 Bentil 21/Bentil 13 26 XAVIER L, 75-68 12,804 Bentil 26/Bullock 10 FEBRUARY 2 at DE PAUL L, 77-70 5,114 Bentil 31/Bentil 13 30 at GEORGETOWN W, 73-69 14,481 Bentil 26/Bullock 10 FEBRUARY 2 at DE PAUL L, 77-70 5,114 Dunn 14/Dunn 8 6 VILLANOVA W W, 82-76 ot 7,191 Bentil 31/Bentil 13 31 GEORGETOWN W, 73-69 14,481 Bentil 26/Bullock 10 FEBRUARY 2 at DE PAUL L, 77-70 5,114 Dunn 14/Dunn 8 6 VILLANOVA L, 72-60 12,883 Bentil 20/Cartwright 6 10 at MARQUETTE L, 96-91 2ot 14,616 Bentil 42/Bentil 12 31 GEORGETOWN W, 75-72 12,582 Bullock 23/Bullock 10 31 AVIER L, 85-74 10,336 Dunn 23/Dunn 24/Dunn 24/Dunn 24/Dunn 23/Dunn 24/Dunn 24/D		ιι πρυ		W 60 50	2 060	Pontil 19/Pontil 12
Note						
Wooden Legacy, Fullerton & Anaheim, Ca.						
26 vs. Evansville W, 74-64 2,460 Bentil 21/Bentil 8 27 vs. Arizona W, 69-65 2,873 Bentil 21/Bullock 4 29 vs. Michigan State L, 77-64 4,393 Dunn 21/Bentil 7 DECEMBER 2 Hartford W, 89-66 5,196 Bentil 21/Dunn 10 5 at Rhode Island W, 74-72 7,678 Bentil 23/Bentil 8 9 Boston College W, 66-51 8,425 Bullock 17/Lindsey 9 12 Bryant W, 74-67 7,369 Edwards 17/Bullock 14 19 Rider W, 73-65 7,352 Bentil 19/Lindsey 13 21 at Massachusetts W, 90-66 4,411 Bentil 21/Pundsey 13 21 at Massachusetts W, 90-66 4,411 Bentil 21/Pundsey 13 22 ST. JOHN'S W, 81-73 9,100 Bullock 25/Bullock 10 JANUARY 2 ST. JOHN'S M, 83-65 12,410 Dunn 26/Two with 9 3 </td <td></td> <td>don Lo</td> <td></td> <td>W, 03-70</td> <td>5,009</td> <td>DUIIII ZZ/DUIIOCK 1Z</td>		don Lo		W, 03-70	5,009	DUIIII ZZ/DUIIOCK 1Z
DECEMBER				W 71 G1	2.460	Pontil 21/Pontil 9
December Part						
DECEMBER 2						
2 Hartford W, 89-66 5,196 Bentil 21/Dunn 10 5 at Rhode Island W, 74-72 7,678 Bentil 23/Bentil 8 9 Boston College W, 66-51 8,425 Bullock 17/Lindsey 9 12 Bryant W, 74-67 7,369 Edwards 17/Bullock 14 19 Rider W, 73-65 7,352 Bentil 19/Lindsey 13 21 at Massachusetts W, 90-66 4,411 Bentil 32/Bentil 12 31 at BUTLER W, 81-73 9,100 Bullock 25/Bullock 10 JANUARY ST. JOHN'S W, 83-65 12,410 Dunn 26/Two with 9 5 MARQUETTE L, 65-64 10,446 Bentil 28/Two with 9 12 at CREIGHTON W, 50-48 17,073 Dunn 20/Two with 8 16 SETON HALL L, 81-72 11,148 Bentil 21/Bentil 9 19 BUTLER W, 71-68 10,918 Bentil 20/Carlwright 6 2 XAVIER L, 75-68 <	23	۷5.	Wildingan State	L, //-04	4,393	Dulili 21/ Delitii /
5 at Rhode Island W, 74-72 7,678 Bentil 23/Bentil 8 9 Boston College W, 66-51 8,425 Bullock 17/Lindsey 9 12 Bryant W, 74-67 7,369 Edwards 17/Bullock 14 19 Rider W, 73-65 7,352 Bentil 19/Lindsey 13 21 at Massachusetts W, 90-66 4,411 Bentil 32/Bentil 12 31 at BUTLER W, 81-73 9,100 Bullock 25/Bullock 10 JANUARY 2 ST. JOHN'S W, 83-65 12,410 Dunn 26/Two with 9 5 MARQUETTE L, 65-64 10,446 Bentil 28/Two with 9 16 SETON HALL L, 81-72 11,148 Bentil 21/Bentil 9 19 BUTLER W, 71-68 10,918 Bentil 21/Bentil 9 19 BUTLER W, 71-68 10,918 Bentil 20/Bullock 8 23 at VILLANOVA ** W, 82-76 ot 7,191 Bentil 20/Bullock 10 FEBRUARY <		EMBEI				
9 Boston College W, 66-51 8,425 Bullock 17/Lindsey 9 12 Bryant W, 74-67 7,369 Edwards 17/Bullock 14 19 Rider W, 73-65 7,352 Bentil 19/Lindsey 13 21 at Massachusetts W, 90-66 4,411 Bentil 32/Bentil 12 31 at BUTLER W, 81-73 9,100 Bullock 25/Bullock 10 JANUARY 2 ST. JOHN'S W, 83-65 12,410 Dunn 26/Two with 9 5 MARQUETTE L, 65-64 10,446 Bentil 28/Two with 9 12 at CREIGHTON W, 50-48 17,073 Dunn 20/Two with 9 16 SETON HALL L, 81-72 11,148 Bentil 21/Bentil 9 19 BUTLER W, 71-68 10,918 Bentil 21/Bentil 9 19 BUTLER W, 71-68 10,918 Bentil 21/Bentil 9 23 at VILLANOVA WF W, 82-76 ot 7,191 Bentil 31/Bentil 13 26 XAVIER L, 75-68 12,804 Bentil 25/Dunn 8 30 at GEORGETOWN W, 73-69 14,481 Bentil 26/Bullock 10 FEBRUARY 2 at DE PAUL L, 77-70 5,114 Dunn 14/Dunn 8 6 VILLANOVA L, 72-60 12,883 Bentil 20/Cartwright 6 10 at MARQUETTE L, 96-91 2ot 14,616 Bentil 42/Bentil 12 13 GEORGETOWN W, 75-72 12,582 Bullock 23/Bullock 10 16 AVIER L, 85-74 10,336 Dunn 23/Dunn 11 17 at XAVIER L, 85-74 10,336 Dunn 23/Dunn 11 18 SETON HALL L, 70-52 8,600 Bentil 31/Two with 6 27 DEPAUL W, 87-66 12,435 Bentil 28/Bentil 8 MARCH 2 CREIGHTON W, 70-66 9,252 Bentil 27/Bentil 10 2 S BUTLER W, 74-60 14,863 Bentil 28/Bentil 10 3 VS BUTLER W, 74-60 14,863 Bentil 38/Bullock 9 11 VS VIII AIROVA W, 70-69 17,387 Bentil 19/Bullock 10						Bentil 21/Dunn 10
12		at				
19						
21 at Massachusetts W, 90-66 4,411 Bentil 32/Bentil 12 31 at BUTLER W, 81-73 9,100 Bullock 25/Bullock 10 JANUARY 2 ST. JOHN'S W, 83-65 12,410 Dunn 26/Two with 9 5 MARQUETTE L, 65-64 10,446 Bentil 28/Two with 9 12 at CREIGHTON W, 50-48 17,073 Dunn 20/Two with 8 16 SETON HALL L, 81-72 11,148 Bentil 21/Bentil 9 19 BUTLER W, 71-68 10,918 Bentil 20/Bullock 8 23 at VILLANOVA W, 82-76 ot 7,191 Bentil 31/Bentil 13 26 XAVIER L, 75-68 12,804 Bentil 25/Dunn 8 30 at GEORGETOWN W, 73-69 14,481 Bentil 20/Cartwright 6 FEBRUARY 2 at DE PAUL L, 77-70 5,114 Dunn 14/Dunn 8 6 VILLANOVA L, 72-60 12,883 Bentil 20/Cartwright 6 </td <td>12</td> <td></td> <td></td> <td></td> <td></td> <td></td>	12					
ST. JOHN'S W, 81-73 9,100 Bullock 25/Bullock 10			******			
ST. JOHN'S W, 83-65 12,410 Dunn 26/Two with 9	21	at	Massachusetts	W, 90-66	4,411	Bentil 32/Bentil 12
2 ST. JOHN'S W, 83-65 12,410 Dunn 26/Two with 9 5 MARQUETTE L, 65-64 10,446 Bentil 28/Two with 9 12 at CREIGHTON W, 50-48 17,073 Dunn 20/Two with 8 16 SETON HALL L, 81-72 11,148 Bentil 21/Bentil 9 19 BUTLER W, 71-68 10,918 Bentil 20/Bullock 8 23 at VILLANOVA WF W, 82-76 ot 7,191 Bentil 31/Bentil 13 26 XAVIER L, 75-68 12,804 Bentil 25/Dunn 8 30 at GEORGETOWN W, 73-69 14,481 Bentil 26/Bullock 10 FEBRUARY 2 at DE PAUL L, 77-70 5,114 Dunn 14/Dunn 8 6 VILLANOVA L, 72-60 12,883 Bentil 20/Cartwright 6 10 at MARQUETTE L, 96-91 2ot 14,616 Bentil 42/Bentil 12 13 GEORGETOWN W, 75-72 12,582 Bullock 23/Bullock 10 17 at XAVIER L, 85-74 10,336 Dunn 23/Dunn 11 25 at SETON HALL L, 70-52 8,600 Bentil 31/Two with 6 27 DEPAUL W, 87-66 12,435 Bentil 28/Bentil 8 MARCH 2 CREIGHTON W, 70-66 9,252 Bentil 27/Bentil 10 5 at ST. JOHN'S MSG W, 90-76 10,079 Lindsey 30/Bentil 10 10 vs. Butler (BET) W, 74-60 14,863 Bentil 38/Bullock 9 11 vs. Villanova (BET) L, 76-68 17,130 Bullock 18	31	at	BUTLER	W, 81-73	9,100	Bullock 25/Bullock 10
2 ST. JOHN'S W, 83-65 12,410 Dunn 26/Two with 9 5 MARQUETTE L, 65-64 10,446 Bentil 28/Two with 9 12 at CREIGHTON W, 50-48 17,073 Dunn 20/Two with 8 16 SETON HALL L, 81-72 11,148 Bentil 21/Bentil 9 19 BUTLER W, 71-68 10,918 Bentil 20/Bullock 8 23 at VILLANOVA WF W, 82-76 ot 7,191 Bentil 31/Bentil 13 26 XAVIER L, 75-68 12,804 Bentil 25/Dunn 8 30 at GEORGETOWN W, 73-69 14,481 Bentil 26/Bullock 10 FEBRUARY 2 at DE PAUL L, 77-70 5,114 Dunn 14/Dunn 8 6 VILLANOVA L, 72-60 12,883 Bentil 20/Cartwright 6 10 at MARQUETTE L, 96-91 2ot 14,616 Bentil 42/Bentil 12 13 GEORGETOWN W, 75-72 12,582 Bullock 23/Bullock 10 17 at XAVIER L, 85-74 10,336 Dunn 23/Dunn 11 25 at SETON HALL L, 70-52 8,600 Bentil 31/Two with 6 27 DEPAUL W, 87-66 12,435 Bentil 28/Bentil 8 MARCH 2 CREIGHTON W, 70-66 9,252 Bentil 27/Bentil 10 5 at ST. JOHN'S MSG W, 90-76 10,079 Lindsey 30/Bentil 10 10 vs. Butler (BET) W, 74-60 14,863 Bentil 38/Bullock 9 11 vs. Villanova (BET) L, 76-68 17,130 Bullock 18	JANL	JARY				
5 MARQUETTE L, 65-64 10,446 Bentil 28/Two with 9 12 at CREIGHTON W, 50-48 17,073 Dunn 20/Two with 8 16 SETON HALL L, 81-72 11,148 Bentil 21/Bentil 9 19 BUTLER W, 71-68 10,918 Bentil 20/Bullock 8 23 at VILLANOVA WF W, 82-76 ot 7,191 Bentil 31/Bentil 13 26 XAVIER L, 75-68 12,804 Bentil 25/Dunn 8 30 at GEORGETOWN W, 73-69 14,481 Bentil 26/Bullock 10 FEBRUARY 2 at DE PAUL L, 77-70 5,114 Dunn 14/Dunn 8 6 VILLANOVA L, 72-60 12,883 Bentil 20/Cartwright 6 10 at MARQUETTE L, 96-91 2ot 14,616 Bentil 42/Bentil 12 13 GEORGETOWN W, 75-72 12,582 Bullock 23/Bullock 10 17 at XAVIER L, 85-74 10,336 Dunn 23/Dunn 11 25 at SETON HALL L, 70-52 8,600 Bentil 31/Two with 6 <t< td=""><td></td><td></td><td>ST. JOHN'S</td><td>W, 83-65</td><td>12,410</td><td>Dunn 26/Two with 9</td></t<>			ST. JOHN'S	W, 83-65	12,410	Dunn 26/Two with 9
12 at CREIGHTON W, 50-48 17,073 Dunn 20/Two with 8 16 SETON HALL L, 81-72 11,148 Bentil 21/Bentil 9 19 BUTLER W, 71-68 10,918 Bentil 20/Bullock 8 23 at VILLANOVA WF W, 82-76 ot 7,191 Bentil 31/Bentil 13 26 XAVIER L, 75-68 12,804 Bentil 25/Dunn 8 30 at GEORGETOWN W, 73-69 14,481 Bentil 26/Bullock 10 FEBRUARY 2 at DE PAUL L, 77-70 5,114 Dunn 14/Dunn 8 6 VILLANOVA L, 72-60 12,883 Bentil 20/Cartwright 6 10 at MARQUETTE L, 96-91 2ot 14,616 Bentil 42/Bentil 12 13 GEORGETOWN W, 75-72 12,582 Bullock 23/Bullock 10 17 at XAVIER L, 85-74 10,336 Dunn 23/Dunn 11 25 at SETON HALL L, 70-52 8,600 Bentil 31/Two with 6 <td< td=""><td>5</td><td></td><td></td><td></td><td>10,446</td><td>Bentil 28/Two with 9</td></td<>	5				10,446	Bentil 28/Two with 9
16 SETON HALL L, 81-72 11,148 Bentil 21/Bentil 9 19 BUTLER W, 71-68 10,918 Bentil 20/Bullock 8 23 at VILLANOVA WF W, 82-76 ot 7,191 Bentil 31/Bentil 13 26 XAVIER L, 75-68 12,804 Bentil 25/Dunn 8 30 at GEORGETOWN W, 73-69 14,481 Bentil 26/Bullock 10 FEBRUARY 2 at DE PAUL L, 77-70 5,114 Dunn 14/Dunn 8 6 VILLANOVA L, 72-60 12,883 Bentil 20/Cartwright 6 10 at MARQUETTE L, 96-91 2ot 14,616 Bentil 42/Bentil 12 13 GEORGETOWN W, 75-72 12,582 Bullock 23/Bullock 20 17 at XAVIER L, 85-74 10,336 Dunn 23/Dunn 11 25 at SETON HALL L, 70-52 8,600 Bentil 31/Two with 6 27 DEPAUL W, 87-66 12,435 Bentil 27/Bentil 10 5 at	12	at	CREIGHTON			Dunn 20/Two with 8
19 BUTLER W, 71-68 10,918 Bentil 20/Bullock 8 23 at VILLANOVA WF W, 82-76 ot 7,191 Bentil 31/Bentil 13 26 XAVIER L, 75-68 12,804 Bentil 25/Dunn 8 30 at GEORGETOWN W, 73-69 14,481 Bentil 26/Bullock 10 FEBRUARY 2 at DE PAUL L, 77-70 5,114 Dunn 14/Dunn 8 6 VILLANOVA L, 72-60 12,883 Bentil 20/Cartwright 6 10 at MARQUETTE L, 96-91 2ot 14,616 Bentil 42/Bentil 12 13 GEORGETOWN W, 75-72 12,582 Bullock 23/Bullock 10 17 at XAVIER L, 85-74 10,336 Dunn 23/Dunn 11 25 at SETON HALL L, 70-52 8,600 Bentil 31/Two with 6 27 DEPAUL W, 87-66 12,435 Bentil 28/Bentil 8 MARCH 2 CREIGHTON W, 70-66 9,252 Bentil 27/Bentil 10	16		SETON HALL			Bentil 21/Bentil 9
23 at VILLANOVA WF W, 82-76 ot 7,191 Bentil 31/Bentil 13 26 XAVIER L, 75-68 12,804 Bentil 25/Dunn 8 30 at GEORGETOWN W, 73-69 14,481 Bentil 26/Bullock 10 FEBRUARY 2 at DE PAUL L, 77-70 5,114 Dunn 14/Dunn 8 6 VILLANOVA L, 72-60 12,883 Bentil 20/Cartwright 6 10 at MARQUETTE L, 96-91 20t 14,616 Bentil 42/Bentil 12 13 GEORGETOWN W, 75-72 12,582 Bullock 23/Bullock 10 17 at XAVIER L, 85-74 10,336 Dunn 23/Dunn 11 25 at SETON HALL L, 70-52 8,600 Bentil 31/Two with 6 27 DEPAUL W, 87-66 12,435 Bentil 27/Bentil 10 5 at ST. JOHN'S MSG W, 90-76 10,079 Lindsey 30/Bentil 10 10 vs. Butler (BET) W, 74-60 14,863 Bentil 38/Bullock 7	19		BUTLER			Bentil 20/Bullock 8
26 XAVIER L, 75-68 12,804 Bentil 25/Dunn 8 30 at GEORGETOWN W, 73-69 14,481 Bentil 26/Bullock 10 FEBRUARY 2 at DE PAUL L, 77-70 5,114 Dunn 14/Dunn 8 6 VILLANOVA L, 72-60 12,883 Bentil 20/Cartwright 6 10 at MARQUETTE L, 96-91 20t 14,616 Bentil 42/Bentil 12 13 GEORGETOWN W, 75-72 12,582 Bullock 23/Bullock 10 17 at XAVIER L, 85-74 10,336 Dunn 23/Dunn 11 25 at SETON HALL L, 70-52 8,600 Bentil 31/Two with 6 27 DEPAUL W, 87-66 12,435 Bentil 28/Bentil 8 MARCH 2 CREIGHTON W, 70-66 9,252 Bentil 27/Bentil 10 5 at ST. JOHN'S MSG W, 90-76 10,079 Lindsey 30/Bentil 10 10 vs. Butler (BET) W, 74-60 14,863 <td< td=""><td>23</td><td>at</td><td></td><td></td><td></td><td></td></td<>	23	at				
30 at GEORGETOWN W, 73-69 14,481 Bentil 26/Bullock 10 FEBRUARY 2 at DE PAUL L, 77-70 5,114 Dunn 14/Dunn 8 6 VILLANOVA L, 72-60 12,883 Bentil 20/Cartwright 6 10 at MARQUETTE L, 96-91 20t 14,616 Bentil 42/Bentil 12 13 GEORGETOWN W, 75-72 12,582 Bullock 23/Bullock 10 17 at XAVIER L, 85-74 10,336 Dunn 23/Dunn 11 25 at SETON HALL L, 70-52 8,600 Bentil 31/Two with 6 27 DEPAUL W, 87-66 12,435 Bentil 28/Bentil 8 MARCH 2 CREIGHTON W, 70-66 9,252 Bentil 27/Bentil 10 5 at ST. JOHN'S MSG W, 90-76 10,079 Lindsey 30/Bentil 10 10 vs. Butler (BET) W, 74-60 14,863 Bentil 38/Bullock 9 11 vs. Villanova (BET) L, 76-68 17,130 Bullock 18/Bullock 7 17 vs. USC (NCAA) W, 70-69 17,387 Bentil 19/Bullock 10	26					Bentil 25/Dunn 8
2 at DE PAUL L, 77-70 5,114 Dunn 14/Dunn 8 6 VILLANOVA L, 72-60 12,883 Bentil 20/Cartwright 6 10 at MARQUETTE L, 96-91 20t 14,616 Bentil 42/Bentil 12 13 GEORGETOWN W, 75-72 12,582 Bullock 23/Bullock 10 17 at XAVIER L, 85-74 10,336 Dunn 23/Dunn 11 25 at SETON HALL L, 70-52 8,600 Bentil 31/Two with 6 27 DEPAUL W, 87-66 12,435 Bentil 28/Bentil 8 MARCH 2 CREIGHTON W, 70-66 9,252 Bentil 27/Bentil 10 5 at ST. JOHN'S MSG W, 90-76 10,079 Lindsey 30/Bentil 10 10 vs. Butler (BET) W, 74-60 14,863 Bentil 38/Bullock 9 11 vs. Villanova (BET) L, 76-68 17,130 Bullock 18/Bullock 7 17 vs. USC (NCAA) W, 70-69 17,387 Bentil 19/Bullock 10 </td <td>30</td> <td>at</td> <td>GEORGETOWN</td> <td></td> <td></td> <td>Bentil 26/Bullock 10</td>	30	at	GEORGETOWN			Bentil 26/Bullock 10
2 at DE PAUL L, 77-70 5,114 Dunn 14/Dunn 8 6 VILLANOVA L, 72-60 12,883 Bentil 20/Cartwright 6 10 at MARQUETTE L, 96-91 20t 14,616 Bentil 42/Bentil 12 13 GEORGETOWN W, 75-72 12,582 Bullock 23/Bullock 10 17 at XAVIER L, 85-74 10,336 Dunn 23/Dunn 11 25 at SETON HALL L, 70-52 8,600 Bentil 31/Two with 6 27 DEPAUL W, 87-66 12,435 Bentil 28/Bentil 8 MARCH 2 CREIGHTON W, 70-66 9,252 Bentil 27/Bentil 10 5 at ST. JOHN'S MSG W, 90-76 10,079 Lindsey 30/Bentil 10 10 vs. Butler (BET) W, 74-60 14,863 Bentil 38/Bullock 9 11 vs. Villanova (BET) L, 76-68 17,130 Bullock 18/Bullock 7 17 vs. USC (NCAA) W, 70-69 17,387 Bentil 19/Bullock 10 </td <td>FFRI</td> <td>RIIARY</td> <td>1</td> <td></td> <td></td> <td></td>	FFRI	RIIARY	1			
6 VILLANOVA L, 72-60 12,883 Bentil 20/Cartwright 6 10 at MARQUETTE L, 96-91 2ot 14,616 Bentil 42/Bentil 12 13 GEORGETOWN W, 75-72 12,582 Bullock 23/Bullock 10 17 at XAVIER L, 85-74 10,336 Dunn 23/Dunn 11 25 at SETON HALL L, 70-52 8,600 Bentil 31/Two with 6 27 DEPAUL W, 87-66 12,435 Bentil 28/Bentil 8 MARCH 2 CREIGHTON W, 70-66 9,252 Bentil 27/Bentil 10 5 at ST. JOHN'S MSG W, 90-76 10,079 Lindsey 30/Bentil 10 10 vs. Butler (BET) W, 74-60 14,863 Bentil 38/Bullock 9 11 vs. Villanova (BET) L, 76-68 17,130 Bullock 18/Bullock 7 17 vs. USC (NCAA) W, 70-69 17,387 Bentil 19/Bullock 10				1.77-70	5.114	Dunn 14/Dunn 8
10 at MARQUETTE L, 96-91 2ot 14,616 Bentil 42/Bentil 12 13 GEORGETOWN W, 75-72 12,582 Bullock 23/Bullock 10 17 at XAVIER L, 85-74 10,336 Dunn 23/Dunn 11 25 at SETON HALL L, 70-52 8,600 Bentil 31/Two with 6 27 DEPAUL W, 87-66 12,435 Bentil 28/Bentil 8 MARCH 2 CREIGHTON W, 70-66 9,252 Bentil 27/Bentil 10 5 at ST. JOHN'S MSG W, 90-76 10,079 Lindsey 30/Bentil 10 10 vs. Butler (BET) W, 74-60 14,863 Bentil 38/Bullock 9 11 vs. Villanova (BET) L, 76-68 17,130 Bullock 18/Bullock 7 17 vs. USC (NCAA) W, 70-69 17,387 Bentil 19/Bullock 10		ut				
13 GEORGETOWN W, 75-72 12,582 Bullock 23/Bullock 10 17 at XAVIER L, 85-74 10,336 Dunn 23/Dunn 11 25 at SETON HALL L, 70-52 8,600 Bentil 31/Two with 6 27 DEPAUL W, 87-66 12,435 Bentil 28/Bentil 8 MARCH 2 CREIGHTON W, 70-66 9,252 Bentil 27/Bentil 10 5 at ST. JOHN'S MSG W, 90-76 10,079 Lindsey 30/Bentil 10 10 vs. Butler (BET) W, 74-60 14,863 Bentil 38/Bullock 9 11 vs. Villanova (BET) L, 76-68 17,130 Bullock 18/Bullock 7 17 vs. USC (NCAA) W, 70-69 17,387 Bentil 19/Bullock 10		at				_
17 at XAVIER L, 85-74 10,336 Dunn 23/Dunn 11 25 at SETON HALL L, 70-52 8,600 Bentil 31/Two with 6 27 DEPAUL W, 87-66 12,435 Bentil 28/Bentil 8 MARCH 2 CREIGHTON W, 70-66 9,252 Bentil 27/Bentil 10 5 at ST. JOHN'S MSG W, 90-76 10,079 Lindsey 30/Bentil 10 10 vs. Butler (BET) W, 74-60 14,863 Bentil 38/Bullock 9 11 vs. Villanova (BET) L, 76-68 17,130 Bullock 18/Bullock 7 17 vs. USC (NCAA) W, 70-69 17,387 Bentil 19/Bullock 10		-				
25 at SETON HALL L, 70-52 8,600 Bentil 31/Two with 6 27 DEPAUL W, 87-66 12,435 Bentil 28/Bentil 8 MARCH 2 CREIGHTON W, 70-66 9,252 Bentil 27/Bentil 10 5 at ST. JOHN'S MSG W, 90-76 10,079 Lindsey 30/Bentil 10 10 vs. Butler (BET) W, 74-60 14,863 Bentil 38/Bullock 9 11 vs. Villanova (BET) L, 76-68 17,130 Bullock 18/Bullock 7 17 vs. USC (NCAA) W, 70-69 17,387 Bentil 19/Bullock 10		at				
MARCH W, 87-66 12,435 Bentil 28/Bentil 8 2 CREIGHTON W, 70-66 9,252 Bentil 27/Bentil 10 5 at ST. JOHN'S MSG W, 90-76 10,079 Lindsey 30/Bentil 10 10 vs. Butler (BET) W, 74-60 14,863 Bentil 38/Bullock 9 11 vs. Villanova (BET) L, 76-68 17,130 Bullock 18/Bullock 7 17 vs. USC (NCAA) W, 70-69 17,387 Bentil 19/Bullock 10						
2 CREIGHTON W, 70-66 9,252 Bentil 27/Bentil 10 5 at ST. JOHN'S MSG W, 90-76 10,079 Lindsey 30/Bentil 10 10 vs. Butler (BET) W, 74-60 14,863 Bentil 38/Bullock 9 11 vs. Villanova (BET) L, 76-68 17,130 Bullock 18/Bullock 7 17 vs. USC (NCAA) W, 70-69 17,387 Bentil 19/Bullock 10		-				
2 CREIGHTON W, 70-66 9,252 Bentil 27/Bentil 10 5 at ST. JOHN'S MSG W, 90-76 10,079 Lindsey 30/Bentil 10 10 vs. Butler (BET) W, 74-60 14,863 Bentil 38/Bullock 9 11 vs. Villanova (BET) L, 76-68 17,130 Bullock 18/Bullock 7 17 vs. USC (NCAA) W, 70-69 17,387 Bentil 19/Bullock 10	млр	ru				
5 at ST. JOHN'S MSG W, 90-76 10,079 Lindsey 30/Bentil 10 10 vs. Butler (BET) W, 74-60 14,863 Bentil 38/Bullock 9 11 vs. Villanova (BET) L, 76-68 17,130 Bullock 18/Bullock 7 17 vs. USC (NCAA) W, 70-69 17,387 Bentil 19/Bullock 10		UII	CDEICHTON	W 70 66	0.252	Pontil 27/Pontil 10
10 vs. Butler (BET) W, 74-60 14,863 Bentil 38/Bullock 9 11 vs. Villanova (BET) L, 76-68 17,130 Bullock 18/Bullock 7 17 vs. USC (NCAA) W, 70-69 17,387 Bentil 19/Bullock 10		2+				
11 vs. Villanova (BET) L, 76-68 17,130 Bullock 18/Bullock 7 17 vs. USC (NCAA) W, 70-69 17,387 Bentil 19/Bullock 10						=
17 vs. USC (NCAA) W, 70-69 17,387 Bentil 19/Bullock 10						
13 vs. Multil Galullila (NGAA) L, 00-00 15,455 DUIIII 29/LIIIUSEY 4					,	
	13	٧٥.	NULLII GATUIIIIA (NGAA)	L, 00-00	13,433	Duilli 23/Lillusey 4

^{MSG} Madison Square Garden; WF Wells Fargo Center (BET) BIG EAST Tournament

CAREER LEADERS	
Points	Total-Avg.
Ryan Gomes, 2001-05	2138-18.4
LaDontae Henton, 2011-15	2059-15.3
Jimmy Walker, 1963-67	2045-25.2
Eric Murdock, 1987-91	2021-17.3
Bryce Cotton, 2010-14	1975-15.2
Jamel Thomas, 1995-99	1971-15.9
Marvin Barnes, 1970-74	1839-20.7
Joe Hassett, 1973-77 Bruce Campbell, 1974-78	1828-14.7 1809-14.8
Ernie DiGregorio, 1969-73	1760-20.5
Rebounds	Total Ave
Marvin Barnes, 1970-74	Total-Avg. 1592-17.9
Jim Hadnot, 1958-62	1299-15.5
John Thompson, 1960-64	1061-13.4
Geoff McDermott, 2005-09	1055-8.7
LaDontae Henton, 2011-15	1,054-7.8
Michael Smith, 1991-94	1038-11.4
Ryan Gomes, 2001-05	1028-8.9
Bruce Campbell, 1974-78	949-7.8
Otis Thorpe, 1980-84	902-7.8
Bill Eason, 1974-78	800-6.9
Dickey Simpkins, 1990-94	790-6.3
Assists	Total
Vincent Council, 2009-13	725
Ernie DiGregorio, 1969-73	662
Kris Dunn, 2012-16	552
Billy Donovan, 1983-87	546
Carlton Screen, 1986-90	532
Ricky Tucker, 1979-83	520
Bob Misevicius, 1974-78	490
Eric Murdock, 1987-91	487
Vinnie Ernst, 1959-63 Geoff McDermott, 2005-09	487 478
Sharaud Curry. 2005-10	476
Ot a la	T.1.1
Steals	Total
John Linehan, 1997-02 Eric Murdock, 1987-91	385
Carlton Screen, 1986-90	376 228
Kris Dunn, 2012-16	208
Harold Starks, 1982-86	207
Geoff McDermott, 2005-09	205
Corey Wright, 1996-99	181
Ryan Gomes, 2001-05	181
Joe Hassett, 1973-77	176
Michael Brown, 1992-96	174
Blocked Shots	Total
Marvin Barnes, 1970-74	333
Marcus Douthit, 2000-04	295
Bob Cooper, 1973-77	284
Herbert Hill, 2004-07	189
Steve Wright, 1984-88	184
Carson Desrosiers, 2011-15	161
Randall Hanke, 2004-09	155
Rich Hunger, 1977-81	144
Bilal Dixon, 2009-12	141
Bob Misevicius, 1974-78	121





Location: Queens, NY Enrollment: 20,729 Founded: 1870 Nickname: Red Storm Colors: Red and White

Home Courts: Carnesecca Arena (5,602) Madison Square Garden (19,786)

COACHING STAFF

Head Coach

Chris Mullin (St. John's '85) Office Phone: (718) 990-6225

Assistant Coaches

Matt Abdelmassih (St. John's '07) Greg St. Jean (Wesleyan '13)

ADMINISTRATION

President

Conrado "Bobby" Gempesaw, Ph.D.

Interim Director of Athletics

Kathy Meehan

Athletics Phone: (718) 990-622



2016-17 SCHEDULE

	16-17 SCHEDULE	
	EMBER (FOO)	TDD
11 14	Bethune-Cookman (FS2)	
	Binghamton (FS1)	6:30
Gavi 18	itt Tipoff Games at Minnesota (BTN)	0.00
		9:00
23	le 4 Atlantis, Nassau, Bahamas	7.00
23 24	Michigan State (AXS) Baylor/VCU (ESPN/AXS)	7:00 DDT
24 25		
29 29	TBD Delaware State (FS2)	
		0:30
	EMBER	0.00
2	at Tulane (ESPNEWS)	8:00
5	Cal-State Northridge (FS1)	
8	Fordham (FS1)	b:30
11	vs. LIU-Brooklyn BC (FS1)	N00N
	Holiday Festival Penn State ^{MSG} (FS1)	11 00 a m
<i>18</i> 21		
29	at Syracuse (ESPNU) BUTLER (FS1)	
29	DUILER (F31)	7:00
JANU	JARY	
1	AT DEPAUL (FS1)	
4	CREIGHTON (FS1)	
7	AT XAVIER (FS1)	
9	AT GEORGETOWN (FS1)	6:30
14	VILLANOVA MSG (FS1)	Noon
16	DEPAUL (FS1)	
22	AT SETON HALL (FS1)	Noon
25	AT PROVIDENCE (FS1)	6:30
29	XAVIER MSG (FS1)	6:00
	RUARY	
1	MARQUETTE MSG (FS2)	7:00
4	AT VILLANOVA (CBSSN)	8:00
11	SETON HALL MSG (CBSSN)	Noon
15	AT BUTLER (FS1)	8:30
21	AT MARQUETTE (FS1)	8:00
25	GEORGETOWN MSG (FSN)	Noon
28	AT CREIGHTON (CBSSN)	8:00
MAR		
4	PROVIDENCE MSG (FOX or FS2)	
MCC AA		

RED STORM PREVIEW

The Big Picture:

Head coach Chris Mullin had to start almost completely from scratch last year in his first season as head coach. Four freshmen, who had to be thrown immediately into the BIG EAST fire, gained from the experience and look like they will become solid BIG EAST performers. The Red Storm want to keep laying the foundation for their program in 2016-17. A strong recruiting class along with a talented transfer, who is eligible this season, should help add to the foundation.

Who's Back:

Federico Mussini, a 6-2 guard, was second on the team in scoring with a 10.7 scoring average. He is a good 3-point shooter and his 86.2 percent clip from the foul line ranked first in the BIG EAST. He made 24 starts and led the team in minutes played with 29.3 per game. Kassoum Yakwe, a 6-7 forward, made the BIG EAST All-Freshman Team after averaging 7.1 points and 5.3 rebounds. His 2.5 blocked shot average led the league. Yankuba Sima, a 6-11 center, averaged 7.3 points, a team-leading 5.7 rebounds and was second on the conference blocked shot list behind Yakwe at 2.4. Guard Malik Ellison started nine games and averaged 7.3 points. Forward Amar Alibegovic, a 6-9 junior, helped off the bench with a 5.1 scoring average.

Who's Gone:

The Red Storm lost two full-time starters, wing Durand Johnson and guard Ron Mvouika, who were both graduate transfers. Johnson made 25 starts and averaged a team-high 12.0 points. Mvouika averaged 8.5 points while starting 30 of 32 games. Johnson and Mvouika combined 104 3-point baskets. Forward Christian Jones, who averaged 8.4 points and a team-high 5.2 rebounds, graduated. He started 19 games. Guard Felix Balamou averaged 6.8 points coming off the bench.

Storylines:

MSG Madison Square Garden; BC Barclays Center; All times are Eastern.

The Red Storm coaching staff is high on its second recruiting class and the newcomers will have some immediate opportunities to shine. Bashir Ahmed, a 6-7 junior college transfer, was a first team all-America selection last season, averaging 20.1 points and 8.1 rebounds. Freshman guard Shamorie Ponds is a consensus top 50 recruit who scored more than 2,000 points in high school. Marcus LoVett. a redshirt freshman point guard, was a highly-regarded prep recruit a year ago. Forward Tariq Owens, a 6-11 transfer from Tennessee, will contend for immediate playing time at forward along with freshman Richard Freudenberg.

20	15-16 STATIST	CIC	5				TOTAL			3-PTS					RE	BOUN	IDS									
##	Player	GP	GS	Min	Avg	FG	FGA	Pct	3FG	FGA	Pct	FT	FTA	Pct	Off	Def	Tot	Avg	PF	F0	Α	T0	Blk	Stl	Pts	Avg
05	JOHNSON, Durand	32	25	886	27.7	131	351	.373	56	170	.329	67	91	.736	17	106	123	3.8	92	1	55	58	9	39	385	12.0
	Conference-Only	18	11	469	26.1	77	210	.367	34	103	.330	33	45	.733	8	50	58	3.2	58	1	31	34	7	22	221	12.3
04	MUSSINI, Federico	32	24	938	29.3	103	304	.339	56	184	.304	81	94	.862	14	64	78	2.4	40	0	70	73	1	39	343	10.7
	Conference-Only	18	11	453	25.2	40	144	.278	25	90	.278	41	47	.872	7	31	38	2.1	24	0	34	31	0	22	146	8.1
24	MVOUIKA, Ron	32	30	855	26.7	88	221	.398	48	125	.384	47	71	.662	21	108	129	4.0	94	2	58	56	7	22	271	8.5
	Conference-Only	18	18	482	26.8	51	135	.378	29	80	.363	19	28	.679	14	58	72	4.0	53	1	35	29	5	15	150	8.3
02	JONES, Christian	32	19	807	25.2	110	230	.478	1	3	.333	48	79	.608	46	121	167	5.2	67	0	44	61	17	27	269	8.4
	Conference-Only	18	5	400	22.2	54	114	.474	1	3	.333	21	33	.636	23	64	87	4.8	36	0	22	32	7	19	130	7.2
00	ELLISON, Malik	24	9	511	21.3	48	130	.369	14	44	.318	66	101	.653	14	44	58	2.4	64	4	62	63	2	9	176	7.3
	Conference-Only	18	6	377	20.9	38	97	.392	11	29	.379	51	76	.671	11	33	44	2.4	46	3	48	47	2	6	138	7.7
35	SIMA, Yankuba	25	18	585	23.4	77	158	.487	1	2	.500	27	70	.386	59	84	143	5.7	76	2	30	30	60	15	182	7.3
	Conference-Only	11	5	224	20.4	31	68	.456	0	0	.000	11	33	.333	21	29	50	4.5	34	2	12	13	14	7	73	6.6
14	YAKWE, Kassoum	26	16	609	23.4	66	145	.455	0	0	.000	53	102	.520	57	81	138	5.3	84	1	10	40	66	17	185	7.1
	Conference-Only	18	15	455	25.3	50	110	.455	0	0	.000	35	69	.507	47	68	115	6.4	55	0	5	32	51	13	135	7.5
10	BALAMOU, Felix	26	13	591	22.7	71	161	.441	1	5	.200	35	59	.593	29	57	86	3.3	71	1	62	48	5	18	178	6.8
01	Conference-Only	18	13	402	22.3	49	104	.471	1	3	.333	22	42	.524	15	32	47	2.6	55	1	38	29	4	13	121	6.7
01	ALIBEGOVIC, Amar	32	6	510	15.9	56	142	.394	26	86	.302	24	39	.615	19	58	77	2.4	80	2	24	49	9	15	162	5.1
4.5	Conference-Only	18	6	307	17.1	33	95	.347	14	55	.255	12	21	.571	9	29	38	2.1	42	1	11	29	2	10	92	5.1
45	WILLIAMS, Darien	3	0	49	16.3	2	6	.333	2	6	.333	3	4	.750	1	8	9	3.0	4	0	0	3	2	0	9	3.0
00	Conference-Only	0	0	0	0.0	0	0	.000	0	0	.000	0	0	.000	0	0	0	0.0	0	0	0	0	0	0	0	0.0
23	DIAL, Abdul	6	0	20	3.3	3	5	.600	0	0	.000	2		1.000	1	3	4	0.7	4	0	2	0	0	0	8	1.3
10	Conference-Only	3	0	16 39	5.3	1	3	.333	0	0	.000	2		1.000	1	2	3	1.0	3	0	1	0	0	0	4	1.3
12	HOLIFIELD, Elijah	10	0		3.9	2	12	.167	1	/	.143	1	2	.500	1	Ū	4	0.4	3	0	1	0	0	0	6 3	0.6
	Conference-Only	4	0	15	3.8	1	8	.125	1	3	.200	0	U	.000	0	0 60	0 126	3.9	4	U	U	9	U	U	3	8.0
	TEAM Conference-Only														66 36	26	62	3.4	4 1			9				
	Total	32				757	1865	.406	206	632	.326	454	714	.636	345	7 97	1142	35.7	683	14	418	4 91	178	202	2174	67.9
	Conference-Only	18				425	1088	.391	116	368	.315	247	396	.624	192	422	614	34.1	410		237	282	92	127	1213	67.4
	Opponents	32				835	1855	.450	238	643	.370	564			355			39.5	664		464	468	111		2472	77.2
	Conference-Only	18				486	1030	.472	130	355	.366	356		.737	192			41.3	383		276	290	67	152	1458	81.0
	ounierende-uniy	10				400	1030	.4/2	130	333	.500	330	403	.131	132	JJZ	144	41.3	503	J	210	230	07	132	1730	01.0

2016-17 ROSTER

No.	Name	Pos.	Ht.	Wt.	Yr.	Hometown/Previous School
1	Bashir Ahmed	G/F	6-7	210	Jr.	Bronx, N.Y./ Hutchinson CC (Kan.)
3	Amar Alibegovic	F	6-9	240	Jr.	Rome Italy/Istituto Tecnico Minerva
0	Malik Ellison	G	6-6	205	So.	Voorhees, N.J./Life Center Academy
20	Richard Freudenberg	F	6-9	200	Fr.	Munich Germany/Luitpold-Gymnasium Muchen
12	Elijah Holifield	G	6-3	185	So.	Atlanta, Ga./Pace Academy
15	Marcus LoVett	G	6-0	175	Fr.	Fort Wayne, Ind./Morgan Park (III.)
4	Federico Mussini	G	6-2	170	So.	Reggio Emilia, Italy/Liceo Scientifico Aldo Moro
11	Tariq Owens	F	6-11	200	So.	Odenton, Md./Tennessee
2	Shamorie Ponds	G	6-1	165	Fr.	Brooklyn, N.Y./Thomas Jeffereson
35	Yankuba Sima	C	6-11	220	So.	Girona, Spain/Elev8 Institute
45	Darien Williams	F	6-8	235	Sr.	San Francisco, Calif./City College of San Francisco
14	Kassoum Yakwe	F	6-7	210	So.	Bamako, Mali/Our Savior New American (N.Y.)

2016-17 NEWCOMERS

Bashir Ahmed, G, Jr., 6-7 Bronx, N.Y./Hutchinson JC (Kan.)

 Only player in Hutchinson JC history to win NJCAA All-America honors twice.

Richard Freudenberg, Fr., F, 6-9 Heidelberg, Germany/Bayern Munich

• Played for Bayern Munich in Germany's top divisions for the last three years.

Marcus LoVett, G, R-Fr., 6-0, 170 Chicago, III./Morgan Park

• Sat out last season, but was a top-25 rated point guard candidate as a high school senior.

Tariq Owens, F, So., 6-10, 190* Odenton, Md./U. of Tennessee

• A transfer from Tennessee, he sat out last season.





HEAD COACH CHRIS MULLIN

Hired at St. John's: March 31, 2015

Coaching File: Second year as a head coach.

Professional Administrative File:

Special Advisor, Sacramento Kings, 2013-15; Executive Vice President of Basketball Operations, Golden State Warriors, 2004-09; Special Assistant, Golden State Warriors, 2002-04.

Professional Playing File: Inducted into the Naismith Memorial Hall of Fame as

a player and as a member of the 1992 Olympic Team ("Dream Team"). Was a five-time NBA All-Star. Scored 17,911 career points and average 18.2 ppg during his 11-year career with Golden State and the Indiana Pacers. Was drafted seventh overall by Golden State in the 1985 draft.

Collegiate File: At St. John's (1981-85), he is still the school's all-time scorer with 2,440 points. Was a consensus first team All-America selection as a senior. Led St. John's to four NCAA Tournament bids, including the 1985 Final Four. Is the only player in BIG EAST history to be named BIG EAST Player of the Year three times (1983-85). His jersey number 20 has been retired by the school.

Education: B.S. Management, St. John's, 1998.

Personal: Birthdate: 7-30-63; He and his wife, Liz, have four children: Sean, Christopher, Liam and Kiera.

MULLIN'S RECORD

Career Record (one year)	
BIG EAST Regular Season Record (one year)	1-17 (.056)
BIG EAST Tournament Record (one year)	0-1 (.000)
BIG EAST Overall Record (one year)	1-18 (.053)

YEAR-BY-YEAR

		Overall	Conference	Conf. Tourn.	Postseason
2015-16	St. John's	8-24	1-17/10th	0-1	

BIG EAST CHAMPIONSHIP RESULTS (1980-2016)

/S.	Won	Lost
Boston College	4	2
Connecticut	4	2
Georgetown	1	5
Marquette	0	4
Miami	2	1
Notre Dame	1	1
Pittsburgh	2	2
Providence	2	5
Rutgers	2	0
Seton Hall	2	1
Syracuse	1	4
/illanova	5	3
Total .	26	30

REGULAR SEASON GAMES

Home Record: 187-120

Best Home Record: 8-0 in 1985-86, 1999-00; 7-0 in 1980-81

Worst Home Record: 1-8 in 2015-16

Most Consecutive Home Wins: 16 over 1998-99/99-00/00-01 seasons Most Consecutive Home Losses: 7 games over 1993-94/94-95 seasons

Road Record: 120-185

Best Road Record: 8-0 in 1984-85 Worst Road Record: 0-9 in 2015-16

Most Consecutive Road Wins: 9 over 1984-85/85-86 seasons Most Consecutive Road Losses: 16 games over 2003-04 and 2004-05

Longest Winning Streak: 14 games in 1984-85 **Longest Losing Streak:** 13 games in 2015-16

BIG EAST REGULAR SEASON RESULTS

Year	Won-Lost	Home	Away	Finish	Championship Seed
1979-80	5-1	2-1	3-0	1st (3 tied)	#2
1980-81	8-6	7-0	1-6	3rd (3 tied)	#3
1981-82	9-5	4-3	5-2	3rd	#3
1982-83	12-4	7-1	5-3	1st (3 tied)	#3
1983-84	8-8	5-3	3-5	4th (tie)	#5
1984-85	15-1	7-1	8-0	1st	#1
1985-86	14-2	8-0	6-2	1st (tie)	#1
1986-87	10-6	6-2	4-4	4th (tie)	#5
1987-88	8-8	4-4	4-4	5th (tie)	#5
1988-89	6-10	5-3	1-7	7th (tie)	#8
1989-90	10-6	4-4	6-2	4th	#4
1990-91	10-6	7-1	3-5	2nd	#2
1991-92	12-6	8-1	4-5	1st (tie)	#3
1992-93	12-6	8-1	4-5	2nd	#2
1993-94	5-13	3-6	2-7	9th	#9
1994-95	7-11	4-5	3-6	6th (tie)	#8
1995-96	5-13	4-5	1-8	5th, BE 6	#11
1996-97	8-10	3-6	5-4	4th, BE 6	#10
1997-98	13-5	6-3	7-2	2nd, BE 6	#3
1998-99	14-4	7-2	7-2	3rd	#3
1999-00	12-4	8-0	4-4	3rd	#3
2000-01	8-8	6-2	2-6	3rd (tie), East	#3 East
2001-02	9-7	7-1	2-5	3rd, East	#3 East
2002-03	7-9	3-5	4-4	5th, East	#5 East
2003-04	1-15	1-7	8-0	14th	DNQ
2004-05	3-13	3-5	8-0	11th	N/A
2005-06	5-11	3-5	2-6	13th (tie)	DNQ
2006-07	7-9	6-2	1-7	11th	#11
2007-08	5-13	3-6	2-7	14th	DNQ
2008-09	6-12	5-4	1-8	13th	#13
2009-10	6-12	3-6	3-6	13th	#13
2010-11	12-6	7-2	5-4	3rd (tie)	#5
2011-12	6-12	4-5	2-7	11th (tie)	#12
2012-13	8-10	5-4	3-6	11th	#11
2013-14	10-8	6-3	4-5	T3rd	#5
2014-15	10-8	7-2	3-6	5th	#5
2015-16	1-17	1-8	0-9	10th	#10

2015-16 RESULTS (8-24, 1-17 BIG EAST) (HOME: 7-11/AWAY: 0-10/NEUTRAL: 1-3)

NOVEMBER Continental Tire Las Vegas Invitational 13 Wagner CA W, 66-57 4,677 Mussini 18/Two 16 UMBC CA W, 75-53 4,098 Mussini 18/. Gavitt Tipoff Games 19 Rutgers CA W, 61-59 4,540 Two with 13/Mvo Maui Invitational	Jones 7
13 Wagner CA W, 66-57 4,677 Mussini 18/Two 16 UMBC CA W, 75-53 4,098 Mussini 18/Two Gavitt Tipoff Games W, 61-59 4,540 Two with 13/Mvo	Jones 7
16 UMBC CA W, 75-53 4,098 Mussini 18/. Gavitt Tipoff Games W, 61-59 4,540 Two with 13/Mvo	Jones 7
Gavitt Tipoff Games 19 Rutgers ^{CA} W, 61-59 4,540 Two with 13/Mvo	
19 Rutgers ^{CA} W, 61-59 4,540 Two with 13/Mvo	uika 10
	ulka 10
Maui IIIvitationai	
22 vs Vandarbilt 1 02.55 2.400 Mussini 14/	longs 5
23 vs. Vanderbilt L, 92-55 2,400 Mussini 14/. 24 vs. Indiana L, 83-73 2,400 Two with 17/	
25 vs. Chaminade W, 100-93 2,400 Mussini 24/Jo	JII62 II
DECEMBER	
2 at Fordham L, 73-57 3,068 Balamou 14/Two	with 5
MSG Holday Festival	
6 St. Francis, N.Y. MSG W, 63-56 7,196 Johnson 19/S	Sima 10
9 Niagara ^{CA} W, 48-44 5,602 Mussini 11/Mv	ouika 8
13 Syracuse MSG W, 84-72 13,473 Mussini 17/Alibe	govic 9
18 Incarnate Word ^{CA} L, 73-51 4,120 Johnson 15/Joh	nnson 6
20 NJIT ^{CA} L, 83-74 4,414 Mussini 20/S	Sima 14
Half of Fame Shootout, Mohegan Sun, Conn.	
22 vs. South Carolina L, 75-61 2,355 Johnson 16/Joh	nnson 5
31 CREIGHTON ^{CA} L, 80-70 4,633 Ellison 17/.	Jones 9
JANUARY	
2 at PROVIDENCE L, 83-65 12,410 Sima 14/	/Sima 8
6 XAVIER ^{CA} L, 74-66 4,168 Two with 19/Three	
9 at MARQUETTE L, 81-75 13,468 Johnson 18/Ya	akwe 11
13 GEORGETOWN MSG L, 93-73 7,837 Mvouika 15/Y	/akwe 8
16 at BUTLER L, 78-58 9,144 Mussini 14/Y	/akwe 8
23 MARQUETTE MSG L, 78-73 1,032 Johnson 20/Y	/akwe 8
27 at SETON HALL L, 79-60 6,767 Jones 15/Ya	akwe 10
31 VILLANOVA MSG L, 68-53 12,713 Johnson 13/Mvo	uika 10
FEBRUARY	
3 at XAVIER L, 90-83 12,250 Balamou 20/Y	akwe 9
6 BUTLER ^{CA} L, 89-56 5,602 Yakwe 11/	
8 at GEORGETOWN L, 92-67 5,369 Jones 14/.	
13 at VILLANOVA WF L, 73-63 18,052 Albegovic 18/Albe	govic 6
17 DE PAUL ^{CA} W, 80-65 5,010 Johnson 18/Ya	_
21 SETON HALL MSG L, 62-61 13,204 Yakwe 16/Ya	
25 at DE PAUL L, 83-75 4,817 Mvouika 20/Two	
28 at CREIGHTON L, 100-59 17,351 Groselle 22/Gros	
MARCH MARCH	
5 PROVIDENCE MSG L, 90-76 10,079 Johnson 15/Jo	ones 12
9 vs. Marquette (BET) L, 101-93 12,604 Jones 297.	

^{MSG} Madison Square Garden; WF Wells Fargo Center; ^{CA} Carnesecca Arena (BET) BIG EAST Tournament

CAREER LEADERS

CAREER LEADERS	
Points	Total-Avg.
Chris Mullin, 1981-85	2440-19.5
Malik Sealy, 1988-92	2402-18.9
D'Angelo Harrison, 2011-15	2178-17.4
Felipe Lopez, 1994-98	1927-16.9
Bob Zawoluk, 1949-52	1826-20.1
Zendon Hamilton, 1994-98	1810-15.9
George Johnson, 1974-78	1763-15.1
David Russell, 1979-83	1753-14.6
Glenn Williams, 1973-77	1727-14.9
Tony Jackson, 1958-61	1603-21.1
Rebounds	Total-Avg.
George Johnson, 1974-78	1240-10.6
Lloyd "Sonny" Dove, 1964-67	1036-12.5
Tony Jackson, 1958-61	991-13.0
Zendon Hamilton, 1994-98	949-8.3
LeRoy Ellis, 1959-62	927-12.2
Malik Sealy, 1988-92	880-6.9
Mel Davis, 1970-72	845-15.6
David Russell, 1979-83	832-6.9
Wayne McKoy, 1977-81	824-7.0
Charles Minlend, 1992-97	784-6.9
Assists	Total
Mark Jackson, 1983-87	738
Jason Buchanan, 1989-92	665
Eugene Lawrence, 2004-08	520
Frank Alagia, 1972-76	478
Chris Mullin, 1981-85	449
Malik Booth, 2007-11	370
Bernard Rencher, 1977-80	352
Mel Utley, 1972-75	345
Kevin Cluess, 1972-75	319
David Cain, 1989-92	312
Steals	Total
Malik Sealy, 1988-92	238
Jason Buchanan, 1988-92	220
Chris Mullin, 1981-85	213
Marcus Hatten, 2001-03	205
Sir'Dominic Pointer, 2011-15	200
Eugene Lawrence, 2005-08	196
D.J. Kennedy, 2008-11	183
Mark Jackson, 1983-87	174
Erick Barkley, 1998-00	167
D'Angelo Harrison, 2011-15	158
Blocked Shots	Total
Chris Obekpa, 2012- 15	321
Robert Werdann, 1988-92	188
Sir'Dominic Pointer, 2011-15	173
Wayne McKoy, 1977-81	173
Bill Wennington, 1981-85	152
George Johnson, 1974-78	130
Walter Berry, 1984-86	121
Lamont Hamilton, 2003-07	118
Malik Sealy, 1988-92	114







Location: South Orange, NJ Enrollment: 5,800 Founded: 1856 Nickname: Pirates

Colors: Blue, Silver and Grey

Home Courts: Prudential Center (18,500)

COACHING STAFF

Head Coach

Kevin Willard (Pittsburgh '97) Office Phone: (973) 761-9070

Associate Head Coach

Shaheen Holloway (Seton Hall, '00)

Assistant Coaches

Fred Hill (Montclair State '81) Grant Billmeier (Seton Hall '07)

ADMINISTRATION

President

Dr. A. Gabriel Esteban

Director of Athletics

Patrick Lyons

Athletics Phone: (973) 761-9492

Associate AD/Communications

Thomas Chen

Office Phone: (973) 761-9694 Email: Thomas.Chen@shu.edu Cell Phone: (914) 843-7185

2016-17 SCHEDULE

NOVEMBER Gavitt Tipoff Games Advocare Invitational, Orlando, Fla. vs. Florida (ESPN2)......TBD **DECEMBER** Pearl Harbor Invitational Under Armour Reunion, Madison Square Garden South Carolina (FS1).......7:00 17 Delaware (FSN)6:00 23 AT CREIGHTON (FS2)......8:00 JANUARY MARQUETTE (FS1).......4:30 1 DEPAUL (CBSSN).....Noon AT PROVIDENCE (FSN)Noon ST. JOHN'S (FS1)Noon BUTLER (FS1).......8:30 **FEBRUARY** AT GEORGETOWN (FS1)Noon AT ST. JOHN'S MSG (CBSSN).....Noon 11 CREIGHTON (CBSSN) 8:00 15 25 AT DEPAUL (FSN)......Noon 28

PIRATES PREVIEW

The Big Picture:

Last year, the Pirates stormed down the stretch in BIG EAST play, winning nine of their last 11 regular-season games. The momentum continued into the BIG EAST Tournament and the Pirates captured their first tourney crown since 1993. An NCAA Tournament berth was the school's first since 2006. Coach Kevin Willard's club rode the shoulders of guard Isaiah Whitehead, who earned All-BIG EAST First Team recognition and won the Dave Gavitt Trophy as the Most Outstanding Player of the BIG EAST Tournament. Whitehead left for the NBA, but a cluster of experienced iuniors will anchor the Pirates for 2016-17 and another successful season is expected.

Who's Back:

Khadeen Carrington, Angel Delgado and Desi Rodriguez are three juniors who have been in the middle of the Pirates' rise over the past two seasons. Carrington is the team's top returning scorer with a 14.1 average. One of the league's best penetrating guards, he also averaged 3.1 rebounds and 2.5 assists. Delgado was All-BIG EAST Honorable Mention after averaging 9.9 points, 9.3 rebounds while shooting 56.7 percent from the floor. Rodriguez, an athletic 6-6 forward, averaged 12.4 points and was third in the BIG EAST in steals with a 1.4 mark. Six-eight Ismael Sanogo, another junior, patrolled the paint defensively and averaged 5.0 points and 7.2 rebounds. Sophomores Veer Singh (2.2) and Michael Nzei (3.5, 3.0) along with junior Rashed Anthony give the Hall a deep bench.

Who's Gone:

Isaiah Whitehead, who spearheaded the successful stretch run last season, was taken in the second round of the NBA Draft and will play for his hometown Brooklyn Nets. Whitehead was second in the BIG EAST in scoring with an 18.2 mark and third in assists with a 5.1 average. He also was third in the league with 81 3-pointers made. Guard Derrick Gordon, who came to the Pirates as a graduate transfer, was a very valuable contributor off the bench. He averaged 8.0 points and 3.3 rebounds, excelled defensively and offered veteran leadership to a young squad.

Storylines:

MSG Madison Square Garden; WG Walsh Gymnasium; All times are Eastern.

While the Pirates certainly will miss Whitehead, the group of juniors is battle-tested and has experienced success in the BIG EAST. Carrington should be one of the top guards in the league. Delgado, Rodriguez and Sanogo form an athletic and balanced frontcourt. Freshman guards Myles Powell and Eron Gordon may have their eyes on the open starting position. Singh's outside shooting ability will help offensively. The Pirates ranked first in the BIG EAST in field goal defense, allowing opponents only 40.2 percent shooting from the floor. They ranked second in scoring defense, yielding only 67.8 points per game. Willard would like to see the defensive prowess continue.

20	15-16 STATIST	'IC	5				TOTAL			3-PTS					RE	BOUN	IDS									
##	Player	GP	GS	Min	Avg	FG	FGA	Pct	3FG	FGA	Pct	FT	FTA	Pct	Off	Def	Tot	Avg	PF	F0	Α	T0	Blk	Stl	Pts	Avg
15	WHITEHEAD, Isaiah	34	33	1098	32.3	194	512	.379	81	222	.365	149	196	.760	18	104	122	3.6	78	1	173	119	49	40	618	18.2
	Conference-Only	18	18	593	32.9	111	268	.414	52	122	.426	86	108	.796	7	56	63	3.5	49	1	99	66	30	21	360	20.0
00	CARRINGTON, Khadeen	1 34	31	1051	30.9	163	390	.418	56	167	.335	97	129	.752	15	92	107	3.1	60	0	84	68	4	40	479	14.1
	Conference-Only	18	16	564	31.3	84	217	.387	29	96	.302	56	71	.789	10	52	62	3.4	28	0	49	35	1	16	253	14.1
20	RODRIGUEZ, Desi	34	33	883	26.0	151	300	.503	32	83	.386	87	126	.690	51	120	171	5.0	65	1	47	59	7	54	421	12.4
	Conference-Only	18	18	482	26.8	85	168	.506	14	40	.350	53	76	.697	32	67	99	5.5	36	0	23	28	6	25	237	13.2
31	DELGADO, Angel	34	34	1025	30.1	139	245	.567	0	2	.000	60	112	.536	103	214	317	9.3	94	5	33	63	28	19	338	9.9
	Conference-Only	18	18	546	30.3	79	136	.581	0	1	.000	34	56	.607	54	115	169	9.4	48	2	18	33	14	10	192	10.7
32	GORDON, Derrick	34	4	802	23.6	98	242	.405	15	54	.278	61	104		38	73	111	3.3	67	1	56	63	8	35	272	8.0
	Conference-Only	18	2	409	22.7	52	139	.374	6	23	.261	30	50	.600	21	47	68	3.8	35	1	31	28	2	17	140	7.8
14	SANOGO, Ismael	33	31	922	27.9	61	122	.500	0	1	.000	42	73	.575	90	148	238	7.2	106	6	44	39	35	46	164	5.0
	Conference-Only	18	18	497	27.6	31	67	.463	0	0	.000	25	44	.568	50	75	125	6.9	64	6	24	19	20	25	87	4.8
01	NZEI, Michael	34	3	458	13.5	50	79	.633	0	0	.000	18	37	.486	51	50	101	3.0	59	0	6	23	19	6	118	3.5
	Conference-Only	18	0	241	13.4	15	29	.517	0	0	.000	2	7	.286	23	19	42	2.3	36	0	3	13	8	2	32	1.8
33	SINGH, Veer	30	1	267	8.9	21	70	.300	17	55	.309	6	10	.600	8	28	36	1.2	42	1	4	12	0	3	65	2.2
	Conference-Only	17	0	126	7.4	8	33	.242	7	27	.259	5	5	1.000	6	15	21	1.2	19	0	1	8	0	2	28	1.6
21	SOFFER, Dalton	12	0	22	1.8	4	9	.444	4	9	.444	0	0	.000	0	3	3	0.3	2	0	1	0	0	1	12	1.0
	Conference-Only	7	0	7	1.0	2	3	.667	2	3	.667	0	0	.000	0	0	0	0.0	2	0	0	0	0	1	6	0.9
04	ANDERSON, Braeden	19	0	113	5.9	3	12	.250	0	0	.000	8	12	.667	9	17	26	1.4	20	0	1	4	1	3	14	0.7
	Conference-Only	8	0	30	3.8	2	2	1.000	0	0	.000	0	2	.000	2	6	8	1.0	6	0	0	1	0	0	4	0.5
23	CARTER, Myles	9	0	32	3.6	2	2	1.000	0	0	.000	1	4	.250	3	3	6	0.7	5	0	1	3	1	0	5	0.6
	Conference-Only	5	0	15	3.0	1	1	1.000	0	0	.000	0	2	.000	0	3	3	0.6	2	0	0	2	0	0	2	0.4
25	ANTHONY, Rashed	28	0	138	4.9	5	11	.455	0	0	.000	3	4	.750	2	18	20	0.7	38	2	5	5	3	4	13	0.5
	Conference-Only	16	0	85	5.3	3	7	.429	0	0	.000	1	2	.500	2	15	17	1.1	22	1	3	3	3	3	7	0.4
13	DOWDY, Michael	10	0	14	1.4	1	5	.200	1	1	1.000	0	1	.000	1	3	4	0.4	0	0	0	0	0	0	3	0.3
	Conference-Only	4	0	5	1.3	0	3	.000	0	0	.000	0	0	.000	1	1	2	0.5	0	0	0	0	0	0	0	0.0
	TEAM														49	44	93	2.7	1			11				
	Conference-Only														20	25	45	2.5	0			5				
	Total	34				892	1999	.446	206	594	.347	532			438	917		39.9	637		455	469	155		2522	74.2
	Conference-Only	18				473	1073	.441	110	312	.353	292		.690	228		724	40.2	347	11	251	241	84			74.9
	Opponents	34				814	2027	.402	212	669	.317	465			409		1233		720	-	414	470	137		2305	67.8
	Conference-Only	18				436	1088	.401	109	351	.311	276	392	.704	214	444	658	36.6	377	10	221	233	89	139	1257	69.8

2016-17 ROSTER

No.	Name	Pos.	Ht.	Wt.	Yr.	Hometown/Previous School
35	Manny Anderson	G	6-4	190	Fr.	Franklin, N.J./Worcester Academy
25	Rashed Anthony	F	6-9	235	Jr.	Orangeburg, S.C./Flora Macdonald Academy
0	Khadeen Carrington	G	6-4	195	Jr.	Brooklyn, N.Y./Bishop Loughlin
23	Myles Carter	F	6-9	220	So.	Chicago, III. / St. Rita's
31	Angel Delgado	F	6-10	240	Jr.	Bajos De Haina, Dominican Republic/Patrick School
22	Michael Dowdy Jr.	G	6-0	190	Sr.	Chicago, III./ University of Chicago Laboratory
4	Eron Gordon	G	6-3	190	Fr.	Indianapolis, Ind. /North Central
30	Madison Jones	G	6-2	160	Sr.	Raleigh, N.C./Wake Forest
1	Michael Nzei	F	6-8	205	So.	Makurdi, Nigeria / Our Savior New American
13	Myles Powell	G	6-2	205	Fr.	Trenton, N.J. /Trenton Catholic
20	Desi Rodriguez	F	6-6	215	Jr.	Bronx, N.Y. / Abraham Lincoln
14	Ismael Sanogo	F	6-8	215	Jr.	Newark, N.J./East Side High School
33	Veer Singh	G/F	6-8	190	So.	New York, N.Y./ St. Peter's Prep
21	Dalton Soffer	G	6-6	195	So.	San Diego, Calif./Poway
2	Jevon Thomas	G	6-1	185	Jr.	Queens, N.Y./Kansas State

2016-17 NEWCOMERS

Eron Gordon, G, Fr., 6-3

Indianapolis, Ind./Cathedral

- Was MVP of the Kentucky Derby Festival Classic.
- A finalist for Mr. Basketball in Indiana, he is the younger brother of NBA player Eric Gordon, Jr.

Madison Jones, G, Sr., 6-2, 160 Raleigh, N.C./Wake Forest

• A graduate transfer, he averaged 4.7 points and 3.0 assists in his final season at Wake Forest.

Myles Powell, G, Fr.

Trenton N.J./South Kent School (Conn.)

- Played in the Jordan Brand Classic.
- Participated in the National H.S. 2-Point Championship.

Jevon Walker, G, Jr., 6-1, 185 Queens, N.Y./Kansas State

- A transfer from Kansas State, he will be eligible at the end of the fall semester.
- Made 25 starts at Kansas State in 2014-15 and led the team in assists (3.3).





HEAD COACH KEVIN WILLARD

Hired at Seton Hall: March 29, 2010

Coaching File: Head coach, Iona, 2007-10; Associate head coach and assistant coach, Louisville, 2001-2007; Coaching associate, Boston Celtics, 1997-2001.

Highlights: 2016 NCAA; 2016 BIG EAST Coach of the Year with Villanova's Jay Wright; 2012 NIT (second round); 2010 MAAC Coach of the Year; Louisville posted a record of 142-58 during his six seasons as an assistant and made the 2005 Final Four.

Playing File: Played three years at Pittsburgh after competing as a freshman at Western Kentucky. He played for his father, head coach Ralph Willard, at both schools. At Pitt, he played 75 career games and earned BIG EAST All-Academic honors.

Education: B.A. University of Pittsburgh, 1997.

Personal: Birthdate: 4-6-75. He and his wife, Julie, have two sons, Colin and Chase.

WILLARD'S RECORD

Career Record (nine years)	107-90 (.543)
BIG EAST Regular Season Record (six years)	42-66 (.389)
NCAA Record (one appearance)	

YEAR-BY-YEAR

		Overall	Conference	Conf. Tourn.	Postseason
2007-08	lona	12-20	8-10	0-1	
2008-09	lona	12-19	7-11	0-1	
2009-10	lona	21-10	12-6	0-1	
2010-11	Seton Hall	13-18	7-11/12th	0-1	
2011-12	Seton Hall	21-13	8-10/T9th	1-1	1-1 NIT
2012-13	Seton Hall	15-18	3-15/T12th	1-1	
2013-14	Seton Hall	17-17	6-12/8th	2-1	
2014-15	Seton Hall	16-15	6-12/T7th	0-1	
2015-16	Seton Hall	25-9	12-6/3rd	3-0/1st	0-1 NCAA

BIG EAST CHAMPIONSHIP RESULTS (1980-2016)

			•		,
VS.	Won	Lost	VS.	Won	Lost
Boston College	1	4	Pittsburgh	1	1
Butler	1	0	Providence	5	3
Connecticut	2	5	Rutgers	0	2
Creighton	1	1	St. John's	1	2
Georgetown	4	4	USF	2	0
Louisville	0	1	Syracuse	2	5
Marquette	0	1	Villanova	3	2
Miami	2	0	West Virginia	1	1
Notre Dame	1	1	Xavier	1	0
			Total	28	33

REGULAR SEASON GAMES

Home Record: 156-150

Best Home Record: 9-0 in 1992-93

Worst Home Record: 1-7 in 1984-85 and 1982-83

Most Consecutive Home Wins: 15 over 1991-92/92-93 seasons

Most Consecutive Home Losses: 7 in 1984-85

Road Record: 87-219

Best Road Record: 6-3 in 2015-16

Worst Road Record: 0-8 in 1984-85, 1983-84, 1982-83 and 2006-07

Most Consecutive Road Wins: 4 in 1992-93

Most Consecutive Road Losses: 40 from 1980-81 to 1985-86 seasons Longest Winning Streak: 8 games over 1991-92/92-93 seasons and 2002-03

Longest Losing Streak: 16 games over 1981-82/82-83 seasons **Longest Losing Streak (single season)**: 15 games in 1984-85

BIG EAST REGULAR SEASON RESULTS

Year	Won-Lost	Home	Away	Finish	Championship See
1979-80	1-5	1-2	0-3	6th	#6
1980-81	4-10	3-4	1-6	7th	#7
1981-82	2-12	2-5	0-7	7th (tie)	#8
1982-83	1-15	1-7	0-8	9th	#9
1983-84	2-14	2-6	0-8	9th	#9
1984-85	1-15	1-7	8-0	9th	#9
1985-86	3-13	2-6	1-7	8th (tie)	#9
1986-87	4-12	2-6	2-6	7th	#7
1987-88	8-8	5-3	3-5	5th (tie)	#6
1988-89	11-5	6-2	5-3	2nd	#2
1989-90	5-11	3-5	2-6	7th (tie)	#7
1990-91	9-7	7-1	2-6	3rd (tie)	#4
1991-92	12-6	7-2	5-4	1st (tie)	#1
1992-93	14-4	9-0	5-4	1st	#1
1993-94	8-10	5-4	3-6	7th	#7
1994-95	7-11	4-5	3-6	6th (tie)	#7
1995-96	7-11	6-3	1-8	5th, BE 7	#9
1996-97	5-13	3-6	2-7	6th, BE 6 (tie)	#13
1997-98	9-9	5-4	4-5	3rd, BE 7	#6
1998-99	8-10	6-3	2-7	8th (tie)	#8
1999-00	10-6	5-3	5-3	4th (tie)	#5
2000-01	5-11	4-4	1-7	6th, West	#6 West
2001-02	5-11	3-5	2-6	6th, West	#6 West
2002-03	10-6	7-1	3-5	3rd (tie), West	#3 West
2003-04	10-6	6-2	4-4	5th (tie)	#6
2004-05	4-12	3-5	1-7	9th (tie)	#10
2005-06	9-7	5-3	4-4	7th	#7
2006-07	4-12	4-4	8-0	13th	DNQ
2007-08	7-11	4-5	3-6	11th	#11
2008-09	7-11	4-5	3-6	11th (tie)	#11
2009-10	9-9	6-3	3-6	9th (tie)	#10
2010-11	7-11	4-5	3-6	12th	#12
2011-12	8-10	6-3	2-7	9th (tie)	#10
2012-13	3-15	2-7	1-8	12th (tie)	#12
2013-14	6-12	3-6	3-6	8th	#8
2014-15	6-12	4-5	2-7	7th (tie)	#8
2015-16	12-6	6-3	6-3	3rd	#3

2015-16 RESULTS (25-9, 12-6 BIG EAST) (HOME: 14-3/AWAY: 6-4/NEUTRAL: 5-2)

		_		Attendance	High Scorer/Rebounder
	EMBE		W 04 C7	C 114	WIL: 1-1
13		Dartmouth	W, 84-67	6,114	Whitehead 18/Delgado 9
15	an Ch	Wagner WG	W, 69-59	1,800	Whitehead 18/Sanogo 11
		arleston Classic, Charleston, S.C.	1 00 77	2.427	WIL:1-1 1 01 /0 10
19	VS.	Long Beach State	L, 80-77	3,437	Whitehead 21/Sanogo 10
20 22	VS.	Bradley	W, 67-59 W, 75-63	2,820 1,553	Rodriguez 18/Delgado 9 Whitehead 17/Rodriguez 12
	VS.	Mississippi			
28		Georgia	W, 69-62	6,553	Carrington 20/Delgado 11
	EMBE				
2	at	George Washington	L, 72-64	2,280	Carrington 21/Delgado 10
5	at	Rutgers	W, 84-55	5,631	Carrington 18/Delgado 13
10		Troy	W, 78-69	5,549	Whitehead 20/Two with 11
13		Saint Peter's	W, 72-46	6,443	Carrington 14/Delgado 10
19		Wichita State	W, 80-76 ot	7,596	Rodriguez 18/Delgado 11
22		South Florida	W, 66-49	5,700	Delgado 14/Delgado 11
30	at	MARQUETTE	W, 83-63	13,314	Rodriguez 19/Delgado 11
JANU	JARY				
2		DE PAUL	W, 78-74	8,201	Whitehead 18/Delgado 12
6	at	VILLANOVA	L, 72-63	6,500	Whitehead 20/Gordon 10
9		CREIGHTON	L, 82-67	8,010	Carrington 17/Sanogo 9
16	at	PROVIDENCE	W, 81-72	11,148	Carrington 22/Delgado 11
20		VILLANOVA	L, 72-71	8,788	Whitehead 21/Two with 8
23	at	XAVIER	L, 84-76	10,368	Rodriguez 21/Rodriguez 8
27		ST. JOHN'S	W, 79-60	6,767	Whitehead 19/Delgado 17
30	at	CREIGHTON	W, 75-65	17,924	Whitehead 22/Delgado 12
FEB	RUAR	Υ			
3		MARQUETTE	W, 79-62	6,008	Whitehead 21/Delgado 13
6		GEORGETOWN	W, 69-61	9,167	Delgado 19/Delgado 13
10		BUTLER	L, 81-75	7,476	Whitehead 26/Rodriguez 7
17	at	GEORGETOWN	W, 72-64	5,278	Whitehead 22/Delgado 11
21	at	ST. JOHN'S MSG	W, 62-61	13,204	Rodriguez 24/Nzei 8
25		PROVIDENCE	W, 70-52	8,600	Whitehead 25/Delgado 10
28		XAVIER	W, 90-81	10,353	Rodriguez 27/Rodriguez 12
MAR	СН				
2	at	BUTLER	L, 85-78	7,392	Whitehead 27/Sanogo 8
5	at	DE PAUL	W, 80-66	5,954	Whitehead 33/Delgado 10
10	VS.	Creighton (BET)	W, 81-73	13,813	Carrington 27/Whitehead 12
11	VS.	Xavier (BET)	W, 87-83	17,130	Carrington 23/Two with 7
12	VS.	Villanova (BET)	W, 69-67	19,812	Whitehead 26/Sanogo 9
17	VS.	Gonzaga (NCAA)	L, 68-52	19,500	Two with 10/Sanogo 9

^{WG} Walsh Gymnasium; ^{MSG} Madison Square Garden (BET) BIG EAST Tournament

CAREER	TEADEDC
CARLLR	LEADERS

CAREER LEADERS	
Points Terry Dehere, 1989-93 Nick Werkman, 1961-64 Jeremy Hazell, 2007-11 Greg Tynes, 1974-78	Total-Avg. 2494-19.5 2273-32.0 2146-18.8 2059-18.7
Dan Callandrillo, 1978-82 Andre McCloud, 1982-86 Mark Bryant, 1984-88 Andre Barrett, 2000-04	1985-18.4 1976-16.9 1906-16.2 1861-15.3
Walter Dukes, 1950-53 Ken House, 1969-72	1789-19.9 1670-21.7
Rebounds Walter Dukes, 1950-53 Glenn Mosley, 1973-77 Ken House, 1969-72 Nick Werkman, 1961-64 Herb Pope, 2009-12 Mark Bryant, 1984-88 Richie Dec, 1962-65 Adrian Griffin, 1992-96 Kelly Whitney, 2002-06 Richie Long, 1953-56	Total-Avg. 1697-18.9 1263-15.2 1149-14.9 1036-14.6 922-9.7 912-7.7 830-11.4 803-6.3 763-6.8 749-10.1
Assists	Total
Shaheen Holloway, 1996-00 Andre Barrett, 2000-04	681 662
Eugene Harvey, 2006-10	576
Jordan Theodore, 2008-12	541
Gerald Greene, 1985-89	528 452
John Morton, 1985-89 Richie Regan, 1950-53	432 443
Sonny Sunkett, 1961-64	439
Danny Hurley, 1991-96 Nick Galis, 1975-79	437 410
Steals	Total
Fuquan Edwin, 2010-14 Dan Callandrillo, 1978-82	295 260
Paul Gause, 2005-09	256
Shaheen Holloway, 1996-00	231
John Morton, 1985-89	207
Adrian Griffin, 1992-96 Eugene Harvey, 2006-10	207 203
Levell Sanders, 1994-98	202
Jeremy Hazell, 2007-11	191
Jordan Theodore, 2008-12 (records first tabulated in 1976-77)	180
Blocked Shots	Total
Samuel Dalembert, 1999-01	167
Howard McNeil, 1978-82 Herb Pope, 2009-12	156 153
John Garcia, 2006-10	149
Ramon Ramos, 1985-89	146
Eddie Griffin, 2000-01	133
Glen Mosley, 1973-77 Anthony Avent, 1988-91	125 121
Arturas Karnishovas, 1990-94	121
Luther Wright, 1991-93 (records first tabulated in 1976-77)	118





Location: Villanova, PA Enrollment: 6,584 Founded: 1842 Nickname: Wildcats Colors: Blue and White

Home Court: The Pavilion (6,500) Wells Fargo Center (21,000)

COACHING STAFF

Head Coach

Jay Wright (Bucknell '83) Office Phone: (610) 519-4140

Associate Head Coach

Baker Dunleavy (Villanova '96)

Assistant Coaches

Ashley Howard (Drexel '03) Kyle Neptune (Lehigh '07)

ADMINISTRATION

President

Rev. Peter Donohue, O.S.A.

Director of Athletics

Mark Jackson

Athletics Phone: (610) 519-4110

Director of Athletic Communications

Mike Sheridan

Office Phone: (610) 519-4145 Cell Phone: (610) 999-7558

Email: michael.sheridan@villanova.edu



2016-17 SCHEDULE

NOVEMBER

NOV	LINDLI	
11	Lafayette (FS2)	6:30
Gavi	itt Tipoff Games	
14	at Purdue (BTN)	7:00
Gilda	an Charleston Classic	
17	vs. Western Michigan (ESPN2)	11:30 a.m
18	UTEP/Wake Forest (ESPN2/3)	
20	vs. TBD (ESPN2/U/3)	
23	College of Charleston (FS1)	
29	at Pennsylvania	
DEC	EMBER	
3	Saint Joseph's (CBSSN)	1:00
6	at La Salle - Palestra (ESPN2)	
Neve	er Forget Tribute Classic, Newark, N.J.	
10	vs. Notre Dame (CBS)	Noor
13	Temple (FS1)	7:00
21	American (FS1)	
28	DEPAUL (FS1)	6:30
31	AT CREIGHTON (FS1)	
JANU	JARY	
4	AT BUTLER (FS1)	6:30
7	MARQUETTE WF (FS1)	7:30
10	XAVIER (FS1)	7:00
14	AT ST. JOHN'S MSG (FS1)	Noor
16	SETON HALL (FS1)	6:30
21	PROVIDENCE WF (FOX)	
24	AT MARQUETTE (FS1)	8:00
29	Virginia WF (FOX)	
Febi	ruary	
1	AT PROVIDENCE (FS1)	7:00
4	ST. JOHN'S WF (CBSSN)	8:00
7	GEORGETOWN (FS1)	7:00
11	AT XAVIER (FOX)	2:30
13	AT DEPAUL (CBSSN)	9:00
18	AT SETON HALL (FOX)	12:30
22	BUTLER (FS1)	9:00
25	CREIGHTON (FOX)	3:00
MAR		
4	AT GEORGETOWN (FOX or FS2)	Noor

WILDCATS PREVIEW

The Big Picture:

The Wildcats won the NCAA national championship game 77-74 over North Carolina, on a 3-pointer at the buzzer by Kris Jenkins. The shot will be one of the most replayed shots in college basketball history. Not that the path to an NCAA crown is ever easy, but the Wildcats' last four tournament wins came against top 10 teams — Miami, Kansas, Oklahoma and North Carolina. Coach Jay Wright was named Naismith Coach of the Year. This season, Wright has three starters returning and prominent reserves from last year who are anxious to fill larger roles. In BIG EAST play, Villanova has won three straight regular-season crowns with 16-2 records in each year. No BIG EAST team has captured four consecutive regular-season titles.

Who's Back:

Senior Josh Hart, the top scorer and rebounder, leads the list of returnees. The All-BIG EAST First Team guard averaged 15.5 points and 6.8 rebounds. Jenkins, a 6-6 senior forward, was second in scoring at 13.6. His 100 3-pointers led all BIG EAST players. Point guard Jalen Brunson directed the team as a freshman and averaged 9.6 points while earning BIG EAST All-Freshman Team honors. Junior guard Phil Booth averaged 21.9 minutes off the bench, 7.0 points and was a defensive force. Forward Mikal Bridges averaged 6.4 points and 3.2 rebounds. Darryl Reynolds posted averages of 3.6 points and 4.5 boards. Booth, Bridges and Reynolds all will contend for open starting positions. Guard Donte DiVincenzo and forward Tim Delaney were redshirted as freshmen.

Who's Gone:

Ryan Arcidiacono and Daniel Ochefu leave Villanova with their national championship rings and four years of admirable contributions. They helped amass a 117-27 record in their four seasons. Arcidiacono was the Final Four MVP. His 12.5 scoring average hardly revealed his value to the team as he was a captain since his freshman campaign. The same can be said of Ochefu's 10.0 scoring mark. He was fifth in the BIG EAST in rebounding with a 7.5 average. Arcidiacono played in a school record 144 games.

Storylines:

MSG Madison Square Garden; WF Wells Fargo Center; All times are Eastern.

In addition to a strong nucleus of returnees, the Wildcats have 6-7 Eric Paschall, a transfer from Fordham who was the Atlantic 10 Rookie of the Year two seasons ago. He averaged 15.9 points and 5.5 rebounds. Paschall is expected to see plenty of playing time. Freshmen forward candidate Dylan Painter will try to catch Wright's eye and make the regular rotation. The Wildcats will miss the leadership of Arcidiacono and Ochefu, but there is plenty of experience on hand to project another excellent campaign.

20	15-16 STATIST		TOTAL 3-I					3-PTS	PTS REBOUNDS																	
##	Player	GP	GS	Min	Avg	FG	FGA	Pct	3FG	FGA	Pct	FT	FTA	Pct	Off	Def	Tot	Avg	PF	F0	Α	TO	Blk	Stl	Pts	Avg
03	HART, Josh	40	40	1255	31.4	230	448	.513	55	154	.357	103	137	.752	74	196	270	6.8	87	2	77	66	10	46	618	15.5
	Conference-Only	18	18	579	32.2	107	205	.522	22	66	.333	57	72	.792	35	96	131	7.3	38	1	35	30	3	21	293	16.3
02	JENKINS, Kris	40	38	1134	28.4	179	390	.459	100	259	.386	87	103	.845	20	136	156	3.9	103	1	87	52	16	32	545	13.6
	Conference-Only	18	18	544	30.2	82	178	.461	49	114	.430	43	52	.827	10	71	81	4.5	48	1	42	24	12	13	256	14.2
15	ARCIDIACONO, Ryan	40	40	1282	32.0	165	371	.445	76	193	.394	92	110	.836	15	102	117	2.9	60	0	169	61	1	54	498	12.5
	Conference-Only	18	18	601	33.4	66	175	.377	30	93	.323	53	61	.869	9	52	61	3.4	27	0	77	36	0	24	215	11.9
23	OCHEFU, Daniel	37	34	865	23.4	153	244	.627	0	1	.000	65	95	.684	76	202	278	7.5	91	2	63	50	57	29	371	10.0
	Conference-Only	15	14	361	24.1	62	102	.608	0	0	.000	35	49	.714	34	90	124	8.3	44	1	29	24	23	12	159	10.6
01	BRUNSON, Jalen	40	39	959	24.0	126	279	.452	49	128	.383	82	106	.774	18	52	70	1.8	72	2	100	72	0	28	383	9.6
	Conference-Only	18	17	437	24.3	52	120	.433	20	57	.351	36	49	.735	8	23	31	1.7	41	1	45	44	0	13	160	8.9
05	BOOTH, Phil	40	3	875	21.9	89	242	.368	39	123	.317	64	73	.877	18	66	84	2.1	75	1	85	57	5	30	281	7.0
	Conference-Only	18	1	389	21.6	37	109	.339	17	55	.309	31	37	.838	5	24	29	1.6	32	1	39	32	1	13	122	6.8
25	BRIDGES, Mikal	40	0	813	20.3	86	165	.521	23	77	.299	59	75	.787	36	92	128	3.2	89	2	35	24	26	42	254	6.4
	Conference-Only	18	0	361	20.1	36	65	.554	7	24	.292	28	34	.824	12	39	51	2.8	48	2	14	9	12	17	107	5.9
45	REYNOLDS, Darryl	40	6	685	17.1	48	76	.632	0	0	.000	47	65	.723	48	131	179	4.5	88	1	14	28	21	16	143	3.6
	Conference-Only	18	4	329	18.3	29	44	.659	0	0	.000	23	27	.852	27	63	90	5.0	44	1	9	13	9	8	81	4.5
10	DIVINCENZO, Donte	9	0	74	8.2	6	21	.286	3	17	.176	0	0	.000	10	6	16	1.8	10	0	4	7	0	4	15	1.7
	Conference-Only	0	0	0	0.0	0	0	.000	0	0	.000	0	0	.000	0	0	0	0.0	0	0	0	0	0	0	0	0.0
20	FARRELL, Patrick	16	0	30	1.9	2	5	.400	2	5	.400	0	0	.000	0	3	3	0.2	2	0	1	1	0	0	6	0.4
	Conference-Only	6	0	9	1.5	1	1	1.000	1	1	1.000	0	0	.000	0	1	1	0.2	0	0	0	0	0	0	3	0.5
52	RAFFERTY, Kevin	15	0	28	1.9	2	5	.400	0	1	.000	0	0	.000	1	1	2	0.1	3	0	0	3	0	0	4	0.3
	Conference-Only	5	0	9	1.8	0	2	.000	0	1	.000	0	0	.000	0	0	0	0.0	1	0	0	1	0	0	0	0.0
00	LOWE, Henry	15	0	26	1.7	0	1	.000	0	1	.000	0	2	.000	0	0	0	0.0	1	0	2	4	0	1	0	0.0
	Conference-Only	5	0	7	1.4	0	0	.000	0	0	.000	0	0	.000	0	0	0	0.0	0	0	1	0	0	0	0	0.0
	TEAM														35	47	82	2.1	0			15				
	Conference-Only														14	20	34	2.0	0			6				
	Total	40				1086	2247	.483	347	959	.362	599	766	.782	351	1034		34.6	681	11	637	440	136	282	3118	77.9
	Conference-Only	18				472	1001	.472	146	411	.355	306	381	.803	154	479	633	35.2	323	8	291	219	60	121	1396	77.6
	Opponents	40				906	2247	.403	285	840	.339	446	674	.662	430		1322	33.0	757	-	510	554	87		2543	63.6
	Conference-Only	18				412	1000	.412	124	365	.340	238	345	.690	167	416	583	32.4	362	11	252	245	42	110	1186	65.9

2016-17 ROSTER

No.	Name	Pos.	Ht.	Wt.	Yr.	Hometown/Previous School
5	Phil Booth	G	6-3	195	Jr.	Baltimore, Md. / Mt. St. Joseph
25	Mikal Bridges	F/G	6-7	210	R-So.	Malvern, Pa. /Great Valley
1	Jalen Brunson	G	6-2	190	So.	Lincolnshire, III./ Adlai Stevenson
34	Tim Delaney	F	6-8	235	R-Fr.	Mullica Hill, N.J. / Blair Academy
10	Donte Di Vincenzo	G	6-5	205	R-Fr.	Wilmington, Del. / Salesianum
3	Josh Hart	G	6-5	215	Sr.	Silver Spring, Md. / Sidwell Friends
2	Kris Jenkins	F	6-6	235	Sr.	Upper Marlboro, Md. / Gonzaga
42	Dylan Painter	F	6-10	240	Fr.	Hershey, Pa. / Hershey
4	Eric Paschall	F/G	6-7	250	So.	Dobbs Ferry, N.Y. / Fordham University
45	Darryl Reynods	F	6-9	240	Sr.	Philadelphia Pa. / Worcester Academy
14	Omari Spellman	F	6-8		Fr.	North Royalton, Ohio / St. Th. More (Conn.)

2016-17 NEWCOMERS

Tim Delaney, F, R-Fr., 6-9 Pitman, N.J./Blair Academy

• Was redshirted last year after hip surgery.

Donte DiVincenzo, F, R-Fr., 6-5, 200 Wilmington, Del./Selasianum

• Was redshirted after seeing limited duty in 2015-16.

Dylan Painter, Fr., F, 6-10 Hershey, Pa./Hershey

- Transfer from Fordham, was Atlantic 10 Freshman of the Year in 2014-15.
- Averaged 15.9 points and 5.5 rebounds.

Erich Paschall, F, So, 6-7, 260 Dobbs Ferry, N.Y./Fordham U.

- Transfer from Fordham, was Atlantic 10 Freshman of the Year in 2014-15.
- Averaged 15.9 points and 5.5 rebounds.





HEAD COACH JAY WRIGHT

Hired at Villanova: March 27, 2001

Coaching File: Head coach, Hofstra (1994-01); Assistant coach, UNLV (1992-94); Assistant coach, Villanova (1987-92); Assistant coach, Drexel (1986-87); Assistant coach, Rochester (1984-86).

Highlights: 2016 NCAA national champion; Naismith Coach of the Year; Shared BIG EAST Coach of the Year with Seton Hall's Kevin Willard; Has won BIG EAST Coach of the Year honors in 2016, '15, '14, '09, '06; 2015 NCAA Third Round;

2014 NCAA Third Round; 2013 NCAA; 2011 NCAA; 2010 NCAA Second Round; 2009 NCAA Final Four; 2008 NCAA Sweet 16; 2007 NCAA; Was head coach of USA Basketball team in the 2007 Pan American Games in Brazil. 2006 NCAA Elite Eight; 2005 NCAA Sweet 16; Was the head coach of the USA-B squad that won the gold medal at the World University Games in Turkey; 2004 NIT quarterfinals; 2003 NIT; 2002 NIT quarterfinals; 2001 NCAA; 2000 NCAA; America East Coach of the Year in 2000 and '99 at Hofstra. 1999 NIT.

Playing file: A four-year letterman at Bucknell.

Education: B.S, Bucknell, 1983. Majored in economics and sociology.

Personal: Born 12-24-61. He and his wife Patty have three children: Taylor, Collin and Reilly.

WRIGHT'S RECORD

Career Record (22 years)	476-242 (.663)
Villanova Record (15 years)	354-157 (.693)
Hofstra Record (seven years)	122-85 (.589)
BIG EAST Regular Season Record (15 years)	162-98 (.623)
BIG EAST Tournament Record (15 years)	15-14 (.517)
BIG EAST Overall Record (14 years)	177-112 (.612)
•	
NCAA Record (13 appearances)	20-12 (.625)
NIT Record (four appearances)	4-4 (.500)

YEAR-BY-YEAR

		Overall	Conference	Conf. Tourn	. Postseason
1994-95	Hofstra	10-18	5-11/9th	1-1	
1995-96	Hofstra	8-19	5-12/T7th	0-1	
1996-97	Hofstra	12-15	9-9/4th	0-1	
1997-98	Hofstra	19-12	11-7/T3rd	1-1	
1998-99	Hofstra	22-10	14-4/3rd	1-1	0-1 NIT
1999-00	Hofstra	24-7	16-2/1st	3-0/1st	0-1 NCAA
2000-01	Hofstra	26-5	16-2/1st	3-0/1st	0-1 NCAA
2001-02	Villanova	19-13	7-9/5th East	1-1	2-1 NIT
2002-03	Villanova	15-16	8-8/T3rd East	0-1	0-1 NIT
2003-04	Villanova	18-17	6-10/11th	2-1	2-1 NIT
2004-05	Villanova	24-8	11-5/T3rd	1-1	2-1 NCAA
2005-06	Villanova	28-5	14-2/T1st	1-1	3-1 NCAA
2006-07	Villanova	22-11	9-7/7th	1-1	0-1 NCAA
2007-08	Villanova	22-13	9-9/T8th	1-1	2-1 NCAA
2008-09	Villanova	30-8	13-5/4th	1-1	4-1 NCAA/Final 4
2009-10	Villanova	25-8	13-5/T2nd	0-1	1-1 NCAA
2010-11	Villanova	21-12	9-9/T9th	0-1	0-1 NCAA
2011-12	Villanova	13-19	5-13/T13th	1-1	
2012-13	Villanova	20-14	10-8/T7th	1-1	0-1 NCAA
2013-14	Villanova	29-5	16-2/1st	0-1	1-1 NCAA
2014-15	Villanova	33-3	16-2/1st	3-0/1st	1-1 NCAA
2015-16	Villanova	35-5	16-2/1st	2-1	6-0 NCAA/Champ

REGULAR SEASON GAMES

Home Record: 211-92

Best Home Record: 9-0 in 2014-15, 8-0 in 1982-83

Worst Home Record: 1-8 in 1992-93

Most Consecutive Home Wins: 18 over 2013-14, '14-15 and '15-16 seasons

Most Consecutive Home Losses: 6 over 1992-93/93-94 seasons

Road Record: 148-155

Best Road Record: 8-1 in 2013-14 and 2015-16

Worst Road Record: 1-7 in 1988-89

Most Consecutive Road Wins: 6 in 2005-06, 2013-14 and 2014-15 **Most Consecutive Road Losses:** 6 in 1986-87 and 2001-02

Longest Winning Streak: 12 games in 2014-15 **Longest Losing Streak:** 7 games in 1992-93

BIG EAST REGULAR SEASON RESULTS

TO I ILLICI	DHAIL	JUAJI	DIA ITHOU	419
Won-Lost	Home	Away	Finish	Championship Seed
8-6	5-2	3-4	3rd (3 tied)	#4
11-3	6-1	5-2	1st	#1
12-4	8-0	4-4	1st (3 tied)	#2
12-4	6-2	6-2	2nd (tie)	#3
9-7	6-2	3-5	3rd (tie)	#4
10-6	6-2	4-4	4th	#4
6-10	4-4	2-6	6th	#6
9-7	6-2	3-5	3rd (tie)	#4
7-9	6-2	1-7	5th (tie)	#5
8-8	4-4	4-4	5th (tie)	#5
7-9	4-4	3-5	7th (tie)	#8
11-7	7-2	4-5	4th	#4
3-15	1-8	2-7	10th	#10
10-8	5-4	5-4	4th (tie)	#5
14-4	8-1	6-3	2nd	#2
14-4	8-1	6-3	2nd, BE 6	#3
12-6	7-2	5-4	1st, BE 6	#1
8-10	5-4	3-6	4th, BE 6	#7
10-8	7-2	3-6	4th (tie)	#4
8-8	6-2	2-6	6th (tie)	#6
8-8	5-3	3-5	3rd (tie), East	#5 East
7-9	5-3	2-6	5th, East	#5 East
8-8	5-3	3-5	3rd (tie), East	#4 East
	3-5	3-5	11th	#11
			3rd (tie)	#4
			1st (tie)	#2
				#9
				#8
				#4
				#4
				#10
				#14
			7th (tie)	#7
				#1
	9-0	7-2	1st	#1
16-2	8-1	8-1	1st	#1
	8-6 11-3 12-4 12-4 9-7 10-6 6-10 9-7 7-9 8-8 7-9 11-7 3-15 10-8 14-4 12-6 8-10 10-8 8-8 8-8 7-9	8-6 5-2 11-3 6-1 12-4 8-0 12-4 6-2 9-7 6-2 6-10 4-4 9-7 6-2 7-9 6-2 8-8 4-4 7-9 4-4 11-7 7-2 3-15 1-8 10-8 5-4 14-4 8-1 12-6 7-2 8-10 5-4 10-8 7-2 8-8 6-2 8-8 5-3 7-9 5-3 8-8 5-3 6-10 3-5 11-5 6-2 14-2 7-1 9-7 5-3 9-9 6-3 13-5 7-2 13-5 7-2 13-5 7-2 13-5 7-2 13-6 7-2 16-2 8-1 16-2 9-0	8-6 5-2 3-4 11-3 6-1 5-2 12-4 8-0 4-4 12-4 6-2 6-2 9-7 6-2 3-5 10-6 6-2 4-4 6-10 4-4 2-6 9-7 6-2 1-7 8-8 4-4 4-4 7-9 6-2 1-7 8-8 4-4 4-4 7-9 4-4 3-5 11-7 7-2 4-5 3-15 1-8 2-7 10-8 5-4 5-4 14-4 8-1 6-3 12-6 7-2 5-4 8-10 5-4 3-6 10-8 7-2 3-6 8-8 6-2 2-6 8-8 5-3 3-5 7-9 5-3 3-5 7-9 5-3 3-6 8-8 6-2 2-6 8-8 5-3 3-5 7-9 5-3 3-6 8-8 5-3	8-6 5-2 3-4 3rd (3 tied) 11-3 6-1 5-2 1st 12-4 8-0 4-4 1st (3 tied) 12-4 6-2 6-2 2nd (tie) 9-7 6-2 3-5 3rd (tie) 10-6 6-2 4-4 4th 6-10 4-4 2-6 6th 9-7 6-2 3-5 3rd (tie) 7-9 6-2 1-7 5th (tie) 8-8 4-4 4-4 5th (tie) 7-9 4-4 3-5 7th (tie) 11-7 7-2 4-5 4th 10-8 5-4 5-4 4th (tie) 11-4 8-1 6-3 2nd 14-4 8-1 6-3 2nd, BE 6 12-6 7-2 5-4 1st, BE 6 8-10 5-4 3-6 4th (tie) 8-8 6-2 2-6 6th (tie) 8-8 5-3 3-5 3rd (tie), East 7-9 5-3 2-6 5th, East 8-8 5-3 3-5 3rd (tie), East 7-9 5-3 3-6 4th (tie) 9-7 5-3 4-4 7th (tie) 9-9 6-3 3-6 T-8th 13-5 7-2 6-3 2nd (tie) 9-9 5-4 4-5 9th (tie) 5-13 3-6 2-7 13th (tie) 10-8 7-2 3-6 7th (tie) 9-9 5-4 4-5 9th (tie) 5-13 3-6 2-7 13th (tie) 10-8 7-2 3-6 7th (tie)

2015-16 RESULTS (35-5, 16-2 BIG EAST) (HOME: 15-1/AWAY: 10-2, NEUTRAL: 10-2)

(HOWE. 10 1/HWHI. 10 E, MECHELL 10 E)	Attendance	High Scorer/Re
NOVEMBER		

		-1/AWAY. 1U-2, NEU I H	IAL. 1U-2)	Attendance	High Scorer/Rebounder
NOVEM	RFK	Faintaint Distinces	W 01 F4	C F00	0-1
13	Tinoff	Fairleigh Dickinson	W, 91-54	6,500	Ochefu 16/Ochefu 10
Gavitt 1	проп		W 07 C2	C E00	Hart 10/Oahafu 10
17 20		Nebraska East Tennessee State	W, 87-63 W, 86-51	6,500 6,500	Hart 19/Ochefu 10 Jenkins 17/Ochefu 16
22		Akron	W, 75-56	6,500	Hart 27/Hart 9
NIT Sea	oon T		VV, 75-50	0,300	HAIL ZI/HAIL 9
26	VS.	Stanford ^{BC}	W, 59-45	1,283	Brunson 18/Hart 9
27	VS.	Georgia Tech ^{BC}	W, 69-52	4,156	Two with 13/Hart 7
DECEM		dedigia lecii	VV, UJ-JZ	4,130	IWO WILII 13/IIdil /
2	at	Saint Joseph's	W, 86-72	4,200	Two with 18/Hart 9
		Invitational	W, 00-72	4,200	TWO WILL TO/TIGIT 5
7	VS.	Oklahoma	L, 78-55	4,024	Three with 10/Ochefu 10
13	vs.	La Salle	W, 76-47	6,500	Hart 18/Ochefu 10
19	at	Virginia	L, 86-75	14,593	Jenkins 23/Ochefu 5
22	ut	Delaware	W, 78-48	6,500	Hart 18/Hart 14
28		Pennsylvania	W, 77-57	6,500	Brunson 22/Ochefu 10
31		XAVIER	W, 95-64	6,500	Arcidiacono 27/Ochefu 10
JANUAR	PΥ	WILL	11, 30 01	0,000	Allolaladono 277 donota 10
2	 at	CREIGHTON	W, 85-71	17,375	Hart 25/Ochefu 7
6	u c	SETON HALL	W, 72-63	6,500	Ochefu 20/Ochefu 18
10	at	BUTLER	W, 60-55	9,144	Hart 22/Hart 11
13	ut	MARQUETTE	W, 83-68	6,500	Jenkins 20/Ochefu 13
16	at	GEORGETOWN	W, 55-50	15,535	Two with 15/Hart 12
20	at	SETON HALL	W, 72-71	8,788	Hart 15/Hart 10
23		PROVIDENCE WF	L, 82-76 ot	7,191	Arcidiacono 19/Ochefu 11
31	at	ST. JOHN'S MSG	W, 68-53	12,713	Hart 16/Hart 11
FEBRU/			,	,	
3		CREIGHTON	W, 83-68	6,500	Jenkins 22/Reynolds 13
6	at	PROVIDENCE	W, 72-60	12,883	Reynolds 19/Hart 13
9	at	DE PAUL	W, 86-59	6,393	Hart 18/Two with 6
13		ST. JOHN'S WF	W, 73-63	18,052	Ochefu 25/Ochefu 9
17	at	Temple	W, 83-67	10,472	Brunson 25/Ochefu 9
20		BUTLER	W, 77-67	6,500	Hart 22/Hart 12
24	at	XAVIER	L, 90-83	10,727	Jenkins 22/Three with 7
27	at	MARQUETTE	W, 89-79	19,043	Two with 19/Ochefu 12
MARCH					
1		DE PAUL	W, 83-62	6,500	Jenkins 31/Reynolds 8
5		GEORGETOWN WF	W, 84-71	20,173	Hart 18/Jenkins 18
10	VS.	Georgetown (BET)	W, 81-67	14,863	Hart 25/Reynolds 9
11	VS.	Providence (BET)	W, 76-68	17,140	Jenkins 21/Reynolds 8
12	VS.	Seton Hall (BET)	L, 69-67	19,812	Jenkins 23/Ochefu 7
18	VS.	UNC-Asheville (NCAA)	W, 86-56	17,333	Ochefu 17/Ochefu 10
20	VS.	Iowa (NCAA)	W, 87-68	17,401	Hart 19/Ochefu 11
24	VS.	Miami, Fla. (NCAA)	W, 92-69	19,399	Two with 21/Jenkins 9
26	VS.	Kansas (NCAA)	W, 64-59	19,422	Three with 13/Ochefu 8
APRIL					
2	VS.	Oklahoma (NCAA)	W, 95-51	75,505	Hart 23/Two with 8
4	VS.	North Carolina (NCAA)	W, 77-74	74,340	Booth 20/Hart 8

 $^{^{} exttt{MSG}}$ Madison Square Garden; $^{ exttt{WF}}$ Wells Fargo Center; $^{ exttt{WF}}$ Barclays Center; (BET) BIG EAST Tournament


BIG EAST CHAMPIONSHIP RESULTS (1980-2016)

DIG EAST CHAMITICASHIT MESCETTS (1300-2010)														
VS.	Won	Lost	VS.	Won	Lost	VS.	Won	Lost						
Boston College	3	3	Pittsburgh	6	2	USF	0	2						
Connecticut	3	2	Providence	8	1	Syracuse	4	8						
DePaul	1	0	Rutgers	2	0	West Virginia	2	1						
Georgetown	1	5	St. John's	3	4	Xavier	1	0						
Louisville	0	2	Seton Hall	2	3	Total	38	34						
Marquette	2	1												

CAREER LEADERS	
Points	Total-Avg.
Kerry Kittles, 1992-96	2243-18.0
Scottie Reynolds, 2006-10	2222-16.0
Keith Herron, 1974-78	2170-18.5
Bob Schafer, 1951-55	2094-18.9
Doug West, 1985-89	2037-14.8
Howard Porter, 1968-71	2026-22.8
Allan Ray, 2002-06	2025-15.6
John Pinone, 1979-83	2024-16.1
Randy Foye, 2002-06	1966-15.0
Ed Pinckney, 1981-85	1865-14.4
Rebounds	Total-Avg.
Howard Porter, 1968-71	1317-14.8
Jim Washington, 1962-65	1194-14.0
Jack Devine, 1951-55	1181-10.5
Ed Pinckney, 1981-85	1107-8.6
Harold Pressley, 1982-86	1016-7.5
Jim Mooney, 1950-53	1010
Daniel Ochefu, 2012-16	929-6.6
Jason Lawson, 1992-97	908-6.9
Brooks Sales, 1998-02	858-7.5
John Pinone, 1979-83	837-6.6
Assists	Total
Kenny Wilson, 1985-89	627
Stewart Granger, 1979-83	595
Alvin Williams, 1993-97	553
Ryan Arcidiacono, 2012-16	535
Chris Ford, 1969-72	507
Rory Sparrow, 1976-80	495
Scottie Reynolds, 2006-10	433
Corey Fisher, 2007-11	481
Joe Rogers, 1973-77	474
Gary McLain, 1981-85	456
(records first tabulated in 1970-71)	400
(10001d3 III3t tabulated III 1370 71)	
Steals	Total
Kerry Kittles, 1992-96	279
Harold Pressley, 1982-86	213
Scottie Reynolds, 2006-10	207
Gary Massey, 1985-89	204
Alvin Williams, 1993-97	200
Randy Foye, 2002-06	198
Ed Pinckney, 1981-85	196
Lance Miller, 1989-93	187
Chris Walker, 1988-92	185
Jonathan Haynes, 1991-95	177
Corey Fisher, 2007-11	174
(records first tabulated in 1980-81)	
Blocked Shots	Total
Jason Lawson, 1993-97	375
Tom Greis, 1986-90	273
Ed Pinckney, 1981-85	253
Malik Allen, 1996-00	191
Daniel Ochefu, 2012-16	182
Jason Fraser, 2002-2006	172
Harold Pressley, 1982-86	152
Will Sheridan, 2003-07	146
Daniel Ochefu, 2012-	125
Dante Cunningham, 2005-09	117
(records first tabulated in 1980-81)	-

(records first tabulated in 1980-81)





Location: Cincinnati, OH Enrollment: 4,633 Founded: 1831 Nickname: Musketeers

Colors: Navy Blue, Gray and White **Home Court:** Cintas Center (10,250)

COACHING STAFF

Head Coach

Chris Mack (Xavier, '92) Office Phone: (513) 745-3417

Associate Head Coach

Travis Steele (Butler '04)

Assistant Coaches

Mike Pegues (Delaware '00) Luke Murray (Fairfield '07)

ADMINISTRATION

President

Michael J. Graham, S.J.

Director of Athletics

Greg Christopher

Athletics Phone: (513) 745-3417

Associate AD/Communications

Tom Eiser

Office (513) 745-3124 Home (513) 382-5565 e-mail eiser@xavier.edu



2016-17 SCHEDULE

7:00
7:00
1:00
. TBD
. TBD
Noon
6:30
0:50
3:30
9:00
5:30
0.00
8:00
6:30
7:00
a.m.
a.III.
2:30
7:00
2:00
2:00
2:00
7:00
6:00
0:00
9:00
3:00
6:30
2:30
6:30
8:00
7:00
3:30
3:30
9:00
2:00

MUSKETEERS PREVIEW

The Big Picture

The 2015-16 season was an outstanding one for the Musketeers. They were 28-6 overall, 14-4 in the BIG EAST, earned a No. 2 seed in the NCAA Tournament and finished No. 9 in the final Associated Press poll. Coach Chris Mack, who earned national Coach of the Year honors from the USBWA, CBS Sports and Basketball Times, has to replace two departed contributors in the frontcourt, but a very strong core returns. The Musketeers are expected to be formidable again, in the BIG EAST and on the national scene. Xavier has been to 10 of the last 11 NCAA Tournaments.

Who's Back:

Junior guard Trevon Bluiett was All-BIG EAST First Team after averaging a team high 15.1 points. Point guard Edmond Sumner started as a rookie and averaged 11.0 points and 3.6 assists. He made the BIG EAST All-Freshman Team. Myles Davis, one of the top shooters in the league, was the third guard in a three-guard lineup, though he was suspended indefinitely from the team in the preseason. He averaged 10.8 points and shot 38.1 percent from beyond the arc. Junior guard J.P. Macura averaged 9.4 points coming off the bench and won the BIG EAST Sixth Man Award. Athletic forward Kaiser Gates showed promise as a freshman, averaging 3.2 points. Reserve Sean O'Mara, a 6-10 junior, averaged 3.2 points and 1.9 boards in a crowded frontcourt.

Who's Gone:

Forward James Farr and Jalen Reynolds will be missed for their work close to the basket. Farr averaged 10.7 points and 7.8 rebounds. His rebounding mark ranked third in the BIG EAST. Reynolds averaged 9.6 points and 6.5 boards. Farr ranked fifth in the league in field goal shooting, making 54.5 percent and Reynolds was eighth (52.3). Reserve guard Larry Austin Jr. and backup forward Makinde London transferred.

Storylines:

Statistics do not lie when reviewing the success in the league last year. In BIG EAST games, Xavier was first in scoring (80.7), assists (16.7), rebound margin (+3.9) and was second in 3-point shooting (36.3 percent). The Musketeers feel very good about transfer Rashid Gaston moving into a starting position in the frontcourt. A 6-9, 240-pound senior who sat out last year after transferring from Norfolk State, he averaged 15.5 points and 9.6 rebounds in 2014-15. He also shot 62.6 percent from the field, which ranked fourth in the nation. Malcolm Bernard, a 6-7 graduate transfer from Florida A&M, can help on the wing. He averaged 14.4 points and 7.1 boards. Xavier appears poised for another season of high-level success.

20	2015-16 STATISTICS						TOTAL				3-PTS REBOU							UNDS								
##	Player	GP	GS	Min	Avg	FG	FGA	Pct	3FG	FGA	Pct	FT	FTA	Pct	Off	Def	Tot	Avg	PF	F0	Α	TO	Blk	Stl	Pts	Avg
05	BLUIETT, Trevon	34	34	1042	30.6	170	401	.424	78	196	.398	94		.770	49	160	209	6.1	79	3	74	56	11	31	512	15.1
	Conference-Only	18	18	550	30.6	89	213	.418	36	104	.346	66	83	.795	26	73	99	5.5	39	1	48	31	9	19	280	15.6
04	SUMNER, Edmond	31	29	802	25.9	102	257	.397	25	83	.301	112		.727	17	89	106	3.4	72	1	112	65	6	39	341	11.0
	Conference-Only	15	13	374	24.9	47	119	.395	10	37	.270	53	66	.803	3	41	44	2.9	38	1	50	26	5	23	157	10.5
15	DAVIS, Myles	34	33	991	29.1	110	276	.399	64	168	.381	82	96	.854	18	106	124	3.6	71	0	139	64	5	32	366	10.8
	Conference-Only	18	17	545	30.3	60	150	.400	40	100	.400	48	59	.814	7	58	65	3.6	44	0	88	41	1	14	208	11.6
02	FARR, James	34	4	700	20.6	144	264	.545	1	8	.125	75	103	.728	99	167	266	7.8	82	2	19	46	34	26	364	10.7
0.1	Conference-Only	18	4	382	21.2	74	136	.544	1	2	.500	41	52	.788	45	88	133	7.4	37	1	11	32	15	14	190	10.6
01	REYNOLDS, Jalen	34	32	666	19.6	127	243	.523	2	6	.333	70	107	.654	69	151	220	6.5	104	2	24	53	22	23	326	9.6
	Conference-Only	18	16	364	20.2	61	123	.496	1	4	.250	38	62	.613	32	87	119	6.6	50	1	13	30	12	8	161	8.9
55	MACURA, J.P.	34	4	773	22.7	108	230	.470	37	104	.356	67	83	.807	48	41	89	2.6	81	4	69	35	1	37	320	9.4
10	Conference-Only	18	4	441	24.5	63	131	.481	21	58	.362	32	37	.865	27	20	47	2.6	46	2	37	21	1	22	179	9.9
10	ABELL, Remy Conference-Only	34 18	34 18	828 406	24.4 22.6	69 36	173 84	.399 .429	28 13	79 36	.354 .361	52 20	66 29	.788 .690	11 4	45 22	56 26	1.6 1.4	45 26	0	51 22	34 15	2 1	17 7	218 105	6.4 5.8
22	GATES. Kaiser	30	0	311	10.4	29	67	.429	13	39	.333	25	44	.568	24	54	78	2.6	51	0	5	13	7	11	96	3.2
22	Conference-Only	18	0	211	10.4	29	44	.433 .477	10	26	.385	25 15	29	.517	12	39	7 o 51	2.8	35	0	3 4	13 9	4	11 5	96 67	3.7
54	O'MARA, Sean	32	0	225	7.0	39	64	.609	0	0	.000	24	40	.600	19	41	60	1.9	37	1	8	18	7	6	102	3.2
J 4	Conference-Only	17	0	108	6.4	21	32	.656	0	0	.000	9	16	.563	10	16	26	1.5	19	1	4	9	4	3	51	3.0
00	AUSTIN JR., Larry	34	0	334	9.8	21	52	.404	0	1	.000	20	32	.625	8	30	38	1.1	40	0	39	26	0	19	62	1.8
00	Conference-Only	18	0	175	9.7	14	33	.424	0	0	.000	11	16	.688	7	16	23	1.3	23	0	23	13	0	11	39	2.2
13	LONDON, Makinde	18	0	95	5.3	9	25	.360	7	18	.389	4	8	.500	8	15	23	1.3	13	0	7	9	5	5	29	1.6
10	Conference-Only	6	0	28	4.7	5	9	.556	4	8	.500	1	2	.500	3	5	8	1.3	4	0	0	2	0	2	15	2.5
03	BURGESS, Ashanti	3	0	3	1.0	0	1	.000	0	0	.000	1	2	.500	0	0	0	0.0	0	0	0	1	0	0	1	0.3
	Conference-Only	2	0	2	1.0	0	1	.000	0	0	.000	1	2	.500	0	0	0	0.0	0	0	0	0	0	0	1	0.5
32	COKER, Kevin	6	0	7	1.2	0	1	.000	0	0	.000	0	0	.000	0	0	0	0.0	1	0	0	0	0	0	0	0.0
	Conference-Only	4	0	5	1.3	0	1	.000	0	0	.000	0	0	.000	0	0	0	0.0	1	0	0	0	0	0	0	0.0
21	STAINBROOK, Tim	9	0	17	1.9	0	0	.000	0	0	.000	0	0	.000	0	0	0	0.0	1	0	1	1	1	0	0	0.0
	Conference-Only	4	0	6	1.5	0	0	.000	0	0	.000	0	0	.000	0	0	0	0.0	1	0	1	0	1	0	0	0.0
20	BERGEN, Alex	4	0	6	1.5	0	0	.000	0	0	.000	0	0	.000	0	0	0	0.0	1	0	0	0	0	0	0	0.0
	Conference-Only	2	0	3	1.5	0	0	.000	0	0	.000	0	0	.000	0	0	0	0.0	0	0	0	0	0	0	0	0.0
	TEAM														66	56	122	3.6	1			8				
	Conference-Only														32	33	65	3.6	0			5				
	Total	34				928	2054	.452	255	702	.363	626		.730	436		1391	40.9	679			429	101		2737	80.5
	Conference-Only	18				491	1076	.456	136	375	.363	335			208		706	39.2	363	•	301	234	53		1453	80.7
	Opponents	34				834	2010	.415	253	814	.311	471		.698	335			33.4	776		456	475	119		2392	70.4
	Conference-Only	18				473	1113	.425	149	455	.327	257	367	.700	202	434	636	35.3	407	15	277	236	61	105	1352	75.1

2016-17 ROSTER

No.	Name	Pos.	Ht.	Wt.	Yr.	Hometown/Previous School
20	Alex Bergen	G	6-5	200	Sr.	Cincinnati, Ohio / Oak Hills
11	Malcolm Bernard	G/F	6-6	202	Gr.	Middleburg, Fla. / Florida A&M University
5	Trevon Bluiett	G	6-6	205	Jr.	Indianapolis, Ind. / Park Tudor
15	Myles Davis	G	6-2	187	Sr.	Plainfield, N.J. / Notre Dame Prep
35	RaShid Gaston	F	6-9	239	Sr.	Warren, Ohio / Norfolk State
22	Kaiser Gates	F	6-8	228	So.	Alpharetta, Ga. / St. Francis
3	Quentin Goodin	G	6-3	190	Fr.	Campbellsville, Ky. / Taylor
0	Tyrique Jones	F	6-8	245	Fr.	Saxton River, Vt. / Vermont Academy
55	J.P. Macura	G	6-5	203	Jr.	Lakeville, Minn. / Lakeville North
54	Sean O'Mara	F/C	6-10	247	Jr.	Glen Ellyn, III. / Benet Academy
21	Tim Stainbrook	F	6-6	208	Sr.	Bay Village, Ohio / Lakewood St. Edward
4	Edmond Sumner	G	6-6	183	So.	Detroit, Mich. / Country Day

2016-17 NEWCOMERS

Malcolm Bernard, G/F, Gr., 6-6, 202 Middleburg, Fla./Florida A&M Univ.

• A graduate transfer, led FAMU with a 14.4 scoring mark and a 7.1 rebounding average last season.

RaShid Gaston, F, Sr., 6-9, 240 Warren, Ohio/Norfolk State

- Transfer from Norfolk State who averaged 15.5 ppg in 2014-15.
- Ranked fourth in the nation in field goal shooting, making 62.6 percent.

Quentin Gooden, G, Fr., 6-3, 190 Campbellsville, Ky./Taylor

• Was named Gatorade Player of the Year in Kentucky as a senior.

Tyrique Jones, F, Fr., 6-8, 245 Saxton River, Vt./Vermont Academy

• Started his prep career for Bloomfield H.S. (Ct.). before transferring to Vermont Academy.





HEAD COACH CHRIS MACK

Hired at Xavier: April 15, 2009

Coaching File: Assistant coach Xavier, 2004-09; Assistant coach Wake Forest, 2001-04. In 10 years as an assistant, nine of his teams made postseason play, including eight in the NCAA Tournament.

Highlights: 2016 NCAA (second round); USBWA, CBS Sports and Basketball Times National Coach of the Year; 2015 NCAA Sweet 16; 2014 NCAA; 2012 NCAA Sweet 16; 2011 NCAA; 2010-11 Atlantic

10 Coach of the Year; Received 2011 Skip Prosser Man of the Year Award from Collegeinsider.com for basketball success and display of moral integrity; 2010 NCAA Sweet 16; 2009-10 Basketball Times Rookie Coach of the Year; Was first Xavier coach to reach the Sweet 16 in his first or second season:

Collegiate File: Two-year captain at Xavier. Played for coach Pete Gillen. Played in the 1993 NCAA Tournament at Xavier. Started his collegiate playing career at Evansville where he played two seasons, including the 1989 NCAA Tournament. Was the 1987-88 Cincinnati Post Metro Player of the Year at St. Xavier H.S. in Cincinnati.

Education: B.A. in Communication Arts (1992), Xavier University.

Personal: Native of Cleveland, Ohio; his wife Christi was the Director of Basketball Operations for the Xavier women's basketball team and is a former girls basketball coach at Colerain H.S. in Cincinnati. They have two daughters, Hailee and Lainee. Birthdate: 12-30-69.

MACK'S RECORD

Career Record (seven years)	162-77 (.678)
Xavier Record (seven years)	162-77 (.678)
BIG EAST Regular Season Record (three years)	33-21 (.611)
BIG EAST Tournament Record (three years)	4-3 (.571)
BIG EAST Overall Record (three years)	37-24 (.607)
NCAA Record (six appearances)	7-6 (.538)
NIT Record	0-0 (.000)

YEAR-BY-YEAR

		Overall	Conference	Conf. Tourn.	Postseason
2009-10	Xavier	26-9	14-2/T1st		2-1 NCAA/final 16
2010-11	Xavier	24-8	15-1/1st		NCAA 0-1
2011-12	Xavier	23-13	10-6/T3rd		2-1 NCAA/final 16
2012-13	Xavier	17-14	9-7/T6th	0-1	
2013-14	Xavier	21-13	10-8/T3rd	1-1	NCAA 0-1
2014-15	Xavier	23-14	9-9/6th	2-1/2nd	2-1 NCAA/final 16
2015-16	Xavier	28-6	14-4/2nd	1-1	1-1 NCAA

REGULAR SEASON GAMES

Home Record: 21-6

Best Home Record: 8-1 in 2015-16 Worst Home Record: 6-3 in 2014-15

Most Consecutive Home Wins: 6 games in 2015-16 Most Consecutive Home Losses: 2 games in 2013-14

Road Record: 12-15

Best Road Record: 6-3 in 2015-16

Worst Road Record: 3-6 in 2013-14 & 2014-15 Most Consecutive Road Wins: 4 in 2015-16 Most Consecutive Road Losses: 3 in 2014-15 Longest Winning Streak: 5 games in 2015-16 Longest Losing Streak: 3 games in 2013-14

BIG EAST REGULAR SEASON RESULTS

Year	Won-Lost	Home	Away	Finish	Championship Seed
2013-14	10-8	7-2	3-6	3rd (tie)	#3
2014-15	9-9	6-3	3-6	6th	#6
2015-16	14-4	8-1	6-3	2nd	#2

BIG EAST CHAMPIONSHIP RESULTS (1980-2016)

VS.	Won	Lost
Butler	1	0
Georgetown	1	0
Creighton	0	1
Marquette	2	0
Seton Hall	0	1
Villanova	0	1
Total	4	3

2015-16 RESULTS (28-6, 14-4 BIG EAST) (HOME: 15-1/AWAY: 8-3/NEUTRAL: 5-2)

NOV	'EMBE	D		Attendance	High Scorer/Rebounder
13	LINDL	Miami, Ohio	W, 81-72	10,372	Sumner 19/Reynolds 15
17		Missouri	W, 78-66	9,751	Bluiett 18/Farr 14
	itt Tino	off Games	11, 70 00	0,701	Bidiott 10/1 dil 11
20	at	Michigan	W, 86-70	11,967	Three with 15/Farr 13
23		Northern Kentucky	W, 78-66	9,688	Bluiett 14/Bluiett 16
	ocare I	nvitational, Orlando, Fla.	,	0,000	5.4.000 17, 5.4.000 10
26	VS.	Alabama	W, 64-45	4,629	Bluiett 15/Reynolds 9
27	VS.	USC	W, 87-77	4,170	Bluiett 16/Farr 9
29	VS.	Dayton	W, 90-61	4,633	Sumner 14/Farr 7
DEC	EMBE	R			
5		Western Kentucky	W, 95-64	10,250	Bluiett 21/Bluiett 10
8		Wright State	W, 90-55	10,178	Bluiett 22/Bluiett 11
12		Cincinnati	W, 65-55	10,617	M. Davis 17/Two with 6
19		Auburn	W, 85-61	10,018	Reynolds 18/Farr 11
22	at	Wake Forest	W, 78-70	12,938	Sumner 21/Three with 9
31	at	VILLANOVA	L, 95-64	6,500	Farr 15/Farr 7
JANI	UARY				
2		BUTLER	W, 88-69	10,498	Abell 21/Farr 10
6	at	ST. JOHN'S CA	W, 74-66	4,168	Davis 19/Reynolds 13
12		DE PAUL	W, 84-64	10,400	Bluiett 24/Reynolds 7
16	at	MARQUETTE	W, 74-66	14,864	Bluiett 18/Farr 19
19		GEORGETOWN	L, 81-72	9,906	Blueitt 18/Blueitt 10
23		SETON HALL	W, 84-76	10,368	Farr 24/Farr 15
26	at	PROVIDENCE	W, 75-68	12,804	Two with 15/Reynolds 11
30	at	DE PAUL	W, 86-65	6,958	Bluiett 15/Two with 6
FEB	RUARY	1			
3		ST. JOHN'S	W, 90-83	10,250	Davis 16/Bluiett 13
6		MARQUETTE	W, 90-82	10,509	Bluiett 23/Reynolds 9
9	at	CREIGHTON	L, 70-56	17,011	Reynolds 17/Reynolds 9
13	at	BUTLER	W, 74-57	9,344	Macura 13/Farr 12
17		PROVIDENCE	W, 85-74	10,336	Bluiett 23/Reynolds 15
20	at	GEORGETOWN	W, 88-70	10,652	Sumner 22/Two with 5
24		VILLANOVA	W, 90-83	10,727	Two with 19/Two with 17
28	at	SETON HALL	L, 90-81	10,353	Two with 17/Farr 8
MAR	RCH				
5		CREIGHTON	W, 98-93	10,633	Davis 24/Gates 8
10	VS.	Marquette (BET)	W, 90-72	13,813	Bluiett 24/Three with 6
11	VS.	Seton Hall (BET)	L, 87-83	17,130	Sumner 21/Farr 10
18	VS.	Weber State (NCAA)	W, 71-53	14,425	Farr 18/Farr 15
20	VS.	Wisconsin (NCAA)	L, 66-63	15,169	Two with 13/Reynolds 9

^{CA} Carnesecca Arena (BET) BIG EAST Tournament

CAREER LEADERS Points	Total-Avg.
Byron Larkin, 1984-88 David West, 1999-03 Romain Soto, 2000-04 Tyrone Hill, 1986-90	2,696-22.3 2,132-16.9 2,005-15.4 2,003-15.9
Lenny Brown, 1995-99 Tu Holloway, 2008-12 Anthony Hicks, 1979-83 Jamie Gladden, 1989-93 Steve Thomas, 1962-66	1,885-15.5 1,833-13.7 1,805-16.3 1,780-14.6 1,722-23.6
Brian Grant, 1990-94	1,719-14.7
Rebounds Tyrone Hill, 1986-90 Bob Pelkington, 1961-64 David West, 1999-03 Brian Grant, 1990-94 Dave Piontek, 1953-56 Bob Quick, 1965-68 Joe Viviano, 1956-59 Romain Soto, 2000-04 Derek Strong, 1987-90 James Posey, 1996-99	Total-Avg. 1380-11.0 1325-16.6 1308-10.4 1080-9.2 995-12.1 939-12.0 906-10.9 892-6.9 805-8.4 801-8.4
Assists Ralph Lee, 1982-86 Jamal Walker, 1987-91 Tu Holloway, 2008-12 Keith Walker, 1976-80 Dee Davis, 2011-15 Dedrick Finn, 2002-06 Gary Lumpkin, 1995-99 Michael Hawkins, 1991-95 Lionel Chalmers, 2000-04 Steve Gentry, 1991-94	Total 699 639 550 496 492 481 470 448 405 390
Steals Lenny Brown, 1995-99 Anthony Hicks, 1979-83 James Posey, 1996-99 Nick Daniels, 1975-79 Byron Larkin, 1984-88 Ralph Lee, 1982-86 Stan Kimbrough, 1986-89 Jamal Walker, 1987-91 David West, 1999-2003 Tu Holloway, 2008-12	Total 242 226 214 202 201 194 178 174 171
Blocked Shots David West, 1999-03 Aaron Wiliams, 1989-93 Justin Doellman, 2003-07 Kenny Frease, 2008-12 Jason Lowe, 2006-10 Brian Grant, 1990-94 Dexter Bailey, 1980-84 David Payton, 1975-79 Jamel McLean, 2008-11 Derrick Brown, 2006-09 Nick Daniels, 1975-79	Total 228 197 140 130 127 127 120 92 81 81 81

BIG EAST Media Contacts



THE BIG EAST CONFERENCE

655 Third Avenue, Seventh Floor New York, NY 10017

Val Ackerman, Commissioner

Office (646) 663-3430

John Paquette

Associate Commissioner, Sports Media Relations

Office (646) 663-3443 Mobile (401) 265-2244 e-mail jpaquette@bigeast.com

Kristin Quinn

Assistant Commissioner, Communications & Marketing

& Walketing

Office (646) 663-3456 Mobile (914) 819-8751 email kquinn@bigeast.com

BUTLER UNIVERSITY

Hinkle Fieldhouse 510 W. 49th Street Indianapolis, IN 46208

Chris Holtmann, Head Basketball Coach

Office (317) 940-9377

John Dedman, Sports Communications Director

Office (317) 940-9414 Mobile (317) 491-5462 e-mail jdedman@butler.edu

CREIGHTON UNIVERSITY

2500 California Plaza Omaha, NE 68178

Greg McDermott, Head Basketball Coach

Office (402) 280-1795

Rob Anderson, Sports Information Director

Office (402) 280-5544 Mobile (402) 660-5854

e-mail randerson@creighton.edu

DE PAUL UNIVERSITY

2323 North Sheffield Avenue Chicago, IL 60614

Dave Leitao, Head Basketball Coach

Office (773) 325-7575

Greg Greenwell, Director of Athletic Communications

Office (773) 325-7546 Home (773) 343-3722 e-mail ggreenwe@depaul.edu

GEORGETOWN UNIVERSITY

3700 O Street NW Washington, DC 20057

John Thompson III, Head Basketball Coach

Office (202) 687-2374

Mex Carey, Assistant AD/Communications

Office (202) 687-2475 Mobile (917) 578-7445

e-mail mbc32@georgetown.edu

MARQUETTE UNIVERSITY

770 North 12th Street Milwaukee, WI 53233

Steve Wojciechowski, Head Basketball Coach

Office (414) 288-7130

Scott Kuykendall, Associate AD/Media Relations

Office (414) 288-4794 Mobile (414) 807-3490

e-mail scott.kuykendall@marquette.edu

PROVIDENCE COLLEGE

549 River Avenue Providence, RI 02918

Ed Cooley, Head Basketball Coach

Office (401) 865-2527

Arthur Parks, Associate AD/ Communications & Marketing

Office (401) 865-2759 Mobile (401) 378-7334

e-mail aparks@providence.edu

ST. JOHN'S UNIVERSITY

8000 Utopia Parkway Jamaica. NY 11439

Chris Mullin, Head Basketball Coach

Office (718) 990-5528

Steve Dombroski, Assoc. AD/Communications

Office (718) 990-6897 Mobile (518) 928-6103 e-mail dombross@stjohns.edu

SETON HALL UNIVERSITY

400 South Orange Avenue South Orange, NJ 07079

Kevin Willard, Head Basketball Coach

Office (973) 761-9070

Thomas Chen, Assistant AD/Digital Media & Comm.

Office (973) 761-9644 Mobile (914) 843-7185 e-mail Thomas.Chen@shu.edu

VILLANOVA UNIVERSITY

800 Lancaster Avenue Villanova, PA 17325

Jay Wright, Head Basketball Coach

Office (610) 519-4140

Mike Sheridan, Director of Media Relations

Office (610) 519-4120 Mobile (610) 999-7588

e-mail michael.sheridan@villanova.edu

XAVIER UNIVERSITY

3800 Victory Blvd. Cincinnati. OH 45207

Chris Mack, Head Basketball Coach

Office (513) 745-3417

Tom Eiser, Assoc, Athletic Director

Office (513) 745-3124 Home (513) 382-5565 e-mail eiser@xavier.edu



2015-16 Standings



	BIG EAST				OVERALL					
	W-L	Pct.	Н	Α	W-L	Pct.	Н	Α	N	Streak
Villanova (6/1)	16-2	.889	8-1	8-1	35-5	.875	15-1	10-2	10-2	Won 6
Xavier (9/11)	14-4	.778	8-1	6-3	28-6	.824	15-1	8-3	5-2	Lost 1
Seton Hall (20/rv)	12-6	.667	6-3	6-3	25-9	.735	14-3	6-4	5-2	Lost 1
Providence (rv/rv)	10-8	.556	5-4	5-4	24-11	.686	13-4	7-4	4-3	Lost 1
Butler (rv/rv)	10-8	.556	6-3	4-5	22-11	.667	13-3	5-5	4-3	Lost 1
Creighton	9-9	.500	5-4	4-5	20-15	.571	14-5	4-9	2-1	Lost 1
Marquette	8-10	.444	4-5	4-5	20-13	.606	12-7	6-5	2-1	Lost 1
Georgetown	7-11	.389	4-5	3-6	15-18	.455	9-8	4-8	2-2	Lost 1
DePaul	3-15	.167	2-7	1-8	9-22	.290	5-9	3-10	1-3	Lost 4
St. John's	1-17	.056	1-8	0-9	8-24	.250	7-11	0-10	1-3	Lost 5

(Rankings in Final Associated Press/USA Today Polls)

POSTSEASON RESULTS

NCAA CHAMPIONSHIP

FINAL FOUR • HOUSTON, TEXAS

No. 2 Villanova 95, No. 2 Oklahoma 51 No. 2 Villanova 77, No. 1 North Carolina 74

SOUTH REGIONAL • LOUISVILLE, KY.

No. 2 Villanova 92, No. 3 Miami, Fla. 69 No. 2 Villanova 64, No. 1 Kansas 59

SOUTH REGIONAL • BROOKLYN, N.Y.

No. 2 Villanova 86, No. 15 UNC-Asheville 56 No. 2 Villanova 87, No. 7 Iowa 68

EAST REGIONAL • RALEIGH, N.C.

No. 9 Providence 70, No. 8 USC 69 No. 1 North Carolina 85, No. 9 Providence 66

EAST REGIONAL • ST. LOUIS, MO.

No. 2 Xavier 71, No. 15 Weber State 53 No. 10 Wisconsin 66, No. 2 Xavier 63

MIDWEST REGIONAL • RALEIGH, N.C.

No. 9 Butler 71, No. 8 Texas Tech 61 No. 1 Virginia 77, No. 9 Butler 69

WEST REGION • DENVER, COLO.

No. 11 Gonzaga 68, No. 6 Seton Hall 52

BIG EAST TOURNAMENT

MADISON SQUARE GARDEN MARCH 9-12

CHAMPIONSHIP

Seton Hall 69, Villanova 67

SEMIFINALS

Villanova 76, Providence 68 Seton Hall 87, Xavier 83

QUARTERFINALS

Villanova 81, Georgetown 67 Providence 74, Butler 60 Xavier 90, Marquette 72 Seton Hall 81, Creighton 73

FIRST ROUND

Georgetown 70, DePaul 53 Marquette 101, St. John's 93

NIT

FIRST ROUND

No. 4 Creighton 72, No. 5 Alabama 54

SECOND ROUND

No. 4 Creighton 87, No. 8 Wagner 54

QUARTERFINALS

No. 2 BYU 88, No. 4 Creighton 82



ALL-BIG EAST FIRST TEAM

Kellen Dunham, Butler, G, Jr., 6-6, 185, Pendleton, IN D'Vauntes Smith-Rivera, Georgetown, G, Sr., 6-3, 214, Indianapolis, IN LaDontae Henton, Providence, F, Sr., 6-6, 215, Lansing, MI D'Angelo Harrison, St. John's, G, Sr., 6-4, 202, Missouri City, TX Darrun Hilliard, Villanova, G, Sr., 6-6, 215, Bethlehem, PA

ALL-BIG EAST SECOND TEAM

Roosevelt Jones, Butler, G, Jr., 6-4, 227, O'Fallon, IL Matt Carlino, Marquette, G, Gr., 6-2, 175, Arcadia, AZ Sir'Dominic Pointer, St. John's, G/F, Sr., 6-6, 192, Detroit, MI Sterling Gibbs, Seton Hall, G, Jr., 6-2, 185, Scotch Plains, NJ Matt Stainbrook, Xavier, C, Sr., 6-10, 270, Bay Village, OH

ALL-BIG EAST HONORABLE MENTION

Billy Garrett, Jr., DePaul, G, So., 6-6, 205, Chicago, IL JayVaughn Pinkston, Villanova, F, Sr., 6-7, 235, Brooklyn, NY Daniel Ochefu, Villanova, F, Jr., 6-11, 245, Baltimore, MD

BIG EAST PLAYER OF THE YEAR

Kris Dunn, Providence

BIG EAST COACHES OF THE YEAR

Kevin Willard, Seton Hall Jay Wright, Villanova

BIG EAST FRESHMAN OF THE YEAR

Henry Ellenson, Marquette

BIG EAST DEFENSIVE PLAYER OF THE YEAR

Kris Dunn, Providence

BIG EAST MOST IMPROVED PLAYER

Ben Bentil, Providence

BIG EAST SIXTH MAN AWARD

J.P. Macura, Xavier

BIG EAST SPORTSMANSHIP AWARD

Kellen Dunham, Butler

BIG EAST BASKETBALL SCHOLAR-ATHLETE

Kellen Dunham, Butler

BIG EAST TOURNAMENT

DAVE GAVITT TROPHY (MOST OUTSTANDING PLAYER)

Isaiah Whitehead, Seton Hall

BIG EAST ALL-TOURNAMENT TEAM

Khadeen Carrington, Seton Hall Ismael Sanogo, Seton Hall Josh Hart, Villanova Kris Jenkins, Villanova Trevon Bluiett, Xavier

2015-16 BIG EAST WEEKLY HONORS

Date	Player of the Week	Rookie of the Week
Nov. 16	Kris Dunn, Providence	Khyri Thomas, Creighton
Nov. 23	Josh Hart, Villanova	Yankuba Sima, St. John's
Nov. 30	Kris Dunn, Providence	Henry Ellenson, Marquette
Dec. 7	Kellen Dunham, Butler	Eli Cain, DePaul
Dec. 14	Kelan Martin, Butler	Henry Ellenson, Marquette
Dec. 21	Roosevelt Jones, Butler	Edmond Sumner, Xavier
Dec. 28	Ben Bentil, Providence	Edmond Sumner, Xavier
Jan. 4	Kris Dunn, Providence	Jalen Brunson, Villanova
Jan. 11	Maurice Watson Jr., Creighton	Henry Ellenson, Marquette
Jan. 18	Trevon Bluiett, Xavier	Edmond Sumner, Xavier
Jan. 25	Ben Bentil, Providence	Henry Ellenson, Marquette
Feb. 1	Isaiah Whitehead, Seton Hall	Henry Ellenson, Marquette
Feb. 8	Kelan Martin, Butler	Edmond Sumner, Xavier
Feb. 15	Maurice Watson Jr., Creighton	Henry Ellenson, Marquette
Feb. 22	Trevon Bluiett, Xavier	Edmond Sumner, Xavier
Feb. 29	Isaiah Whitehead, Seton Hall	Henry Ellenson, Marquette
March 5	Ben Bentil, Providence	Henry Ellenson, Marquette

2015-16 Individual Statistics



TO BE RANKED, A PLAYER MUST APPEAR IN AT LEAST 75.0% OF THEIR TEAM'S GAMES.

SCORING

CI	G	FG	3FG	FT	Pts	Avg/G
SO	35	246	52	194	738	21.1
SO	34	194	81	149	618	18.2
FR	33	194	30	143	561	17.0
JR	33	184	42	132	542	16.4
SR	33	166	87	116	535	16.2
SR	33	172	73	116	533	16.2
SO	33	183	46	105	517	15.7
JR	40	230	55	103	618	15.5
SO	34	170	78	94	512	15.1
SO	34	163	56	97	479	14.1
JR	35	179	19	115	492	14.1
SR	33	166	1	123	456	13.8
SR	31	170	22	63	425	13.7
JR	40	179	100	87	545	13.6
JR	30	116	28	118	378	12.6
SR	40		76	92	498	12.5
SO	34	151	32	87	421	12.4
SO			38		405	12.3
					399	12.1
SR					385	12.0
FR						11.8
						11.6
						11.4
						11.3
						11.2
						11.1
						11.0
						10.8
						10.7
SR	34	144	1	75	364	10.7
	SO SO FR JR SR SO JR SR SR SO JR SR SR SO JR SR	SO 35 SO 34 FR 33 JR 33 SR 33 SO 34 SO 34 JR 30 SR 31 JR 40 SO 34 SO 34 SO 34 SO 35 JR 35 SO 35 JR 35 SO 35 SO 33 FR 31 JR 34 FR 32	SO 35 246 SO 34 194 FR 33 184 SR 33 166 SR 33 172 SO 33 183 JR 40 230 SO 34 170 SO 34 163 JR 35 170 JR 40 179 JR 30 116 SR 40 165 SO 34 151 SO 33 136 JR 33 158 SR 32 131 FR 33 131 SO 35 145 JR 35 145 SR 35 146 SO 33 130 FR 31 102 JR 34 110 FR 31 102 JR 34 110 FR 32 103	SO 35 246 52 SO 34 194 81 FR 33 194 30 JR 33 184 42 SR 33 172 73 SO 33 183 46 JR 40 230 55 SO 34 170 78 SO 34 163 56 JR 35 179 19 SR 33 166 1 SR 31 170 22 JR 40 179 100 JR 30 116 28 SR 40 165 76 SO 34 151 32 SO 33 136 38 JR 33 158 0 SR 32 131 56 FR 33 131 54 SO 33 </td <td>SO 35 246 52 194 SO 34 194 81 149 FR 33 194 30 143 JR 33 184 42 132 SR 33 166 87 116 SR 33 172 73 116 SO 33 183 46 105 JR 40 230 55 103 SO 34 170 78 94 SO 34 163 56 97 JR 35 179 19 115 SR 33 166 1 123 SR 31 170 22 63 JR 40 179 100 87 JR 30 116 28 118 SR 40 165 76 92 SO 34 151 32 87</td> <td>SO 35 246 52 194 738 SO 34 194 81 149 618 FR 33 194 30 143 561 JR 33 184 42 132 542 SR 33 166 87 116 535 SR 33 172 73 116 533 SO 33 183 46 105 517 JR 40 230 55 103 618 SO 34 170 78 94 512 SO 34 170 78 94 512 SR 33 166 1 123 456 SR 31 170 22 63 425 JR 40 179 100 87 545 JR 30 116 28 118 378 SR 40 <td< td=""></td<></td>	SO 35 246 52 194 SO 34 194 81 149 FR 33 194 30 143 JR 33 184 42 132 SR 33 166 87 116 SR 33 172 73 116 SO 33 183 46 105 JR 40 230 55 103 SO 34 170 78 94 SO 34 163 56 97 JR 35 179 19 115 SR 33 166 1 123 SR 31 170 22 63 JR 40 179 100 87 JR 30 116 28 118 SR 40 165 76 92 SO 34 151 32 87	SO 35 246 52 194 738 SO 34 194 81 149 618 FR 33 194 30 143 561 JR 33 184 42 132 542 SR 33 166 87 116 535 SR 33 172 73 116 533 SO 33 183 46 105 517 JR 40 230 55 103 618 SO 34 170 78 94 512 SO 34 170 78 94 512 SR 33 166 1 123 456 SR 31 170 22 63 425 JR 40 179 100 87 545 JR 30 116 28 118 378 SR 40 <td< td=""></td<>

REBOUNDING

RE	BOUNDING						
##	Player-Team	CI	G	OFF	DEF	TOT	Avg/G
1.	ELLENSON, Henry-MU	FR	33	71	250	321	9.7
2.	DELGADO, Angel-SHU	SO	34	103	214	317	9.3
3.	FARR, James-XU	SR	34	99	167	266	7.8
4.	BENTIL, Ben-PC	SO	35	94	174	268	7.7
5.	OCHEFU, Daniel-VU	SR	37	76	202	278	7.5
6.	SANOGO, Ismael-SHU	SO	33	90	148	238	7.2
7.	BULLOCK, Rodney-PC	SO	35	77	162	239	6.8
8.	MARTIN, Kelan-BU	SO	33	52	172	224	6.8
9.	HART, Josh-VU	JR	40	74	196	270	6.8
10.	HAYES, Bradley-GU	SR	27	48	133	181	6.7
11.	JONES, Roosevelt-BU	SR	33	67	151	218	6.6
12.	REYNOLDS, Jalen-XU	JR	34	69	151	220	6.5
13.	HENRY, Myke-DPU	SR	31	66	126	192	6.2
14.	FISCHER, Luke-MU	JR	33	100	103	203	6.2
15.	BLUIETT, Trevon-XU	SO	34	49	160	209	6.1
16.	GROSELLE,Geoffrey-CU	SR	35	87	128	215	6.1
17.	SIMA, Yankuba-SJU	FR	25	59	84	143	5.7
18.	WIDEMAN, Tyler-BU	SO	33	72	115	187	5.7
	HAMILTON, Tommy-DPU	JR	30	34	131	165	5.5
20.	COPELAND, Isaac-GU	SO	33	47	132	179	5.4

FIELD.	GOAT.	PCT	(MIN. 3.0 MADE PER GAME)
LIBUR	GUAL	FUI	IMIN. 3.0 MADE PER GAMEI

##	Player-Team	CI	G	FG	FGA	Pct
1.	GROSELLE, Geoffrey-CU	SR	35	146	208	.702
2.	OCHEFU, Daniel-VU	SR	37	153	244	.627
3.	FISCHER, Luke-MU	JR	33	158	260	.608
4.	DELGADO, Angel-SHU	SO	34	139	245	.567
5.	FARR, James-XU	SR	34	144	264	.545
6.	HAYES, Bradley-GU	SR	27	98	181	.541
7.	HENRY, Myke-DPU	SR	31	170	317	.536
8.	REYNOLDS, Jalen-XU	JR	34	127	243	.523
9.	HART, Josh-VU	JR	40	230	448	.513
10.	JOHNSON, Jajuan-MU	JR	32	123	241	.510
11.	RODRIGUEZ, Desi-SHU	SO	34	151	300	.503
12.	CHRABASCZ, Andrew-BU	JR	33	128	259	.494
13.	PEAK, L.JGU	SO	33	136	277	.491
14.	CHEATHAM, Haanif-MU	FR	33	131	268	.489
15.	SIMA. Yankuba-SJU	FR	25	77	158	.487

3-POINT FG PCT (MIN. 1.0 MADE PER GAME)

##	Player-Team	CI	G	3FG	FGA	Pct
1.	DUNHAM, Kellen-BU	SR	33	87	203	.429
2.	CAIN, Eli-DPU	FR	31	31	73	.425
3.	PEAK, L.JGU	SO	33	38	93	.409
4.	SIMPSON, Aaron-DPU	SR	30	37	91	.407
5.	BLUIETT, Trevon-XU	SO	34	78	196	.398
6.	ARCIDIACONO, Ryan-VU	SR	40	76	193	.394
7.	JENKINS, Kris-VU	JR	40	100	259	.386
8.	ZIERDEN, Isaiah-CU	JR	31	70	182	.385
9.	MVOUIKA, Ron-SJU	SR	32	48	125	.384
10.	BRUNSON, Jalen-VU	FR	40	49	128	.383
11.	DAVIS, Myles-XU	JR	34	64	168	.381
12.	MARTIN, Kelan-BU	SO	33	46	122	.377
13.	DERRICKSON, Marcus-GU	FR	32	38	101	.376
14.	DUNN, Kris-PC	JR	33	42	113	.372
15.	WHITEHEAD. Isaiah-SHU	SO	34	81	222	.365

FREE THROW PCT (MIN. 2.0 MADE PER GAME)

Player-Team	CI	G	FTM	FTA	Pct
MUSSINI, Federico-SJU	FR	32	81	94	.862
DAVIS, Myles-XU	JR	34	82	96	.854
JENKINS, Kris-VU	JR	40	87	103	.845
DUNHAM, Kellen-BU	SR	33	116	138	.841
ARCIDIACONO, Ryan-VU	SR	40	92	110	.836
GOVAN, Jessie-GU	FR	33	69	83	.831
CHEATHAM, Haanif-MU	FR	33	100	122	.820
GARRETT, Billy-DPU	JR	30	118	144	.819
SMITH-RIVERA, DGU	SR	33	116	143	.811
CHRABASCZ, Andrew-BU	JR	33	72	91	.791
COPELAND, Isaac-GU	SO	33	71	90	.789
BENTIL, Ben-PC	SO	35	194	248	.782
BRUNSON, Jalen-VU	FR	40	82	106	.774
BLUIETT, Trevon-XU	SO	34	94	122	.770
MARTIN, Kelan-BU	SO	33	105	138	.761
	MUSSINI, Federico-SJU DAVIS, Myles-XU JENKINS, Kris-VU DUNHAM, Kellen-BU ARCIDIACONO, Ryan-VU GOVAN, Jessie-GU CHEATHAM, Haanif-MU GARRETT, Billy-DPU SMITH-RIVERA, DGU CHRABASCZ, Andrew-BU COPELAND, Isaac-GU BENTIL, Ben-PC BRUNSON, Jalen-VU	MUSSINI, Federico-SJU FR DAVIS, Myles-XU JR JENKINS, Kris-VU JR DUNHAM, Kellen-BU SR ARCIDIACONO, Ryan-VU SR GOVAN, Jessie-GU FR CHEATHAM, Haanif-MU FR GARRETT, Billy-DPU JR SMITH-RIVERA, DGU SR CHRABASCZ, Andrew-BU JR COPELAND, Isaac-GU SO BENTIL, Ben-PC SO BRUNSON, Jalen-VU FR BLUIETT, Trevon-XU SO	MUSSINI, Federico-SJU FR 32 DAVIS, Myles-XU JR 34 JENKINS, Kris-VU JR 40 DUNHAM, Kellen-BU SR 33 ARCIDIACONO, Ryan-VU SR 40 GOVAN, Jessie-GU FR 33 CHEATHAM, Haanif-MU FR 33 GARRETT, Billy-DPU JR 30 SMITH-RIVERA, DGU SR 33 CHRABASCZ, Andrew-BU JR 33 COPELAND, Isaac-GU SO 33 BENTIL, Ben-PC SO 35 BRUNSON, Jalen-VU FR 40 BLUIETT, Trevon-XU SO 34	MUSSINI, Federico-SJU FR 32 81 DAVIS, Myles-XU JR 34 82 JENKINS, Kris-VU JR 40 87 DUNHAM, Kellen-BU SR 33 116 ARCIDIACONO, Ryan-VU SR 40 92 GOVAN, Jessie-GU FR 33 69 CHEATHAM, Haanif-MU FR 33 100 GARRETT, Billy-DPU JR 30 118 SMITH-RIVERA, DGU SR 33 116 CHRABASCZ, Andrew-BU JR 33 72 COPELAND, Isaac-GU SO 33 71 BENTIL, Ben-PC SO 35 194 BRUNSON, Jalen-VU FR 40 82 BLUIETT, Trevon-XU SO 34 94	MUSSINI, Federico-SJU FR 32 81 94 DAVIS, Myles-XU JR 34 82 96 JENKINS, Kris-VU JR 40 87 103 DUNHAM, Kellen-BU SR 33 116 138 ARCIDIACONO, Ryan-VU SR 40 92 110 GOVAN, Jessie-GU FR 33 69 83 CHEATHAM, Haanif-MU FR 33 100 122 GARRETT, Billy-DPU JR 30 118 144 SMITH-RIVERA, DGU SR 33 116 138 CHRABASCZ, Andrew-BU JR 30 118 144 COPELAND, Isaac-GU SO 33 72 91 BENTIL, Ben-PC SO 35 194 248 BRUNSON, Jalen-VU FR 40 82 106 BLUIETT, Trevon-XU SO 34 94 122

ASSISTS

A.	101010				
##	Player-Team	CI	G	Assists	Avg/G
1.	WATSON JR.,MO-CU	JR	35	229	6.54
2.	DUNN, KRIS-PC JR	33	206	6.24	
3.	WHITEHEAD, ISAIAH-SHU	SO	34	173	5.09
4.	JONES, ROOSEVELT-BU	SR	33	154	4.67
5.	CARTER, TRACI-MU	FR	33	153	4.64
6.	SMITH-RIVERA, DGU	SR	33	150	4.55
7.	ARCIDIACONO, RYAN-VU	SR	40	169	4.23
8.	DAVIS, MYLES-XU	JR	34	139	4.09
9.	CARTWRIGHT, KYRON-PC	SO	35	139	3.97
10.	SUMNER, EDMOND-XU	FR	31	112	3.61
11.	GARRETT, BILLY-DPU	JR	30	106	3.53
12.	LEWIS, TYLER-BU	JR	29	82	2.83
13.	ELLISON, MALIK-SJU	FR	24	62	2.58
14.	WILSON, DUANE-MU	SO	33	84	2.55
15.	BRUNSON, JALEN-VU	FR	40	100	2.50

2015-16 Individual & Team Statistics

ST	EALS				
##	Player-Team	CI	G	Steals	Avg/G
1.	DUNN, Kris-PC	JR	33	82	2.48
2.	JOHNSON, Jajuan-MU	JR	32	51	1.59
3.	RODRIGUEZ, Desi-SHU	SO	34	54	1.59
4.	JONES, Roosevelt-BU	SR	33	50	1.52
5.	CARTER, Traci-MU	FR	33	48	1.45
	SMITH-RIVERA, DGU	SR	33	48	1.45
7.	ZIERDEN,Isaiah-CU	JR	31	44	1.42
8.	SANOGO, Ismael-SHU	SO	33	46	1.39
9.	ARCIDIACONO, Ryan-VU	SR	40	54	1.35
10.	WILSON, Duane-MU	SO	33	43	1.30
11.	SUMNER, Edmond-XU	FR	31	39	1.26
12.	JOHNSON, Durand-SJU	SR	32	39	1.22
	MUSSINI, Federico-SJU	FR	32	39	1.22
14.	CARRINGTON, Khadeen-SHU	SO	34	40	1.18
	WHITEHEAD, Isaiah-SHU	SO	34	40	1.18
BL	OCKED SHOTS				
##	Player-Team	CI	G	Blocks	Avg/G

DECCRED CHOIC				
## Player-Team	CI	G	Blocks	Avg/G
 YAKWE, Kassoum-SJU 	FR	26	66	2.54
2. SIMA, Yankuba-SJU	FR	25	60	2.40
3. OCHEFU, Daniel-VU	SR	37	57	1.54
4. WIDEMAN, Tyler-BU	SO	33	49	1.48
ELLENSON, Henry-MU	FR	33	49	1.48
6. STIMAGE, Rashuan-DPU	SR	29	42	1.45
7. WHITEHEAD, Isaiah-SHU	SO	34	49	1.44
8. FISCHER, Luke-MU	JR	33	47	1.42
BULLOCK, Rodney-PC	SO	35	47	1.34
10. GROSELLE, Geoffrey-CU	SR	35	44	1.26
11. SANOGO, Ismael-SHU	SO	33	35	1.06
12. HAYES, Bradley-GU	SR	27	28	1.04
13. BENTIL, Ben-PC	SO	35	36	1.03
14. FARR, James-XU	SR	34	34	1.00
GOVAN, Jessie-GU	FR	33	33	1.00

ASSIST/TURNOVER RATIO (MIN. 3.0 ASSISTS/GAME)

	,		- (202			,	,	
##	Player-Team	CI	G	Asst	Avg	Turn	Avg	Ratio
1.	CARTWRIGHT, Kyron-PC	SO	35	139	4.0	49	1.4	2.84
2.	ARCIDIACONO, Ryan-VU	SR	40	169	4.2	61	1.5	2.77
3.	SMITH-RIVERA, DGU	SR	33	150	4.5	69	2.1	2.17
4.	DAVIS, Myles-XU	JR	34	139	4.1	64	1.9	2.17
5.	JONES, Roosevelt-BU	SR	33	154	4.7	77	2.3	2.00
6.	WATSON Jr., Mo-CU	JR	35	229	6.5	115	3.3	1.99
7.	CARTER, Traci-MU	FR	33	153	4.6	77	2.3	1.99
8.	DUNN, Kris-PC	JR	33	206	6.2	116	3.5	1.78
9.	SUMNER, Edmond-XU	FR	31	112	3.6	65	2.1	1.72
10.	WHITEHEAD, Isaiah-SHU	SO	34	173	5.1	119	3.5	1.45
11.	GARRETT, Billy-DPU	JR	30	106	3.5	74	2.5	1.43

CCC	DINC	OFFENSE	
360	RING	ULLUNDE	

##	leam	G	W-L	Pts	Avg/G
1.	Xavier	34	28-6	2737	80.5
2.	Butler	33	22-11	2638	79.9
3.	Creighton	35	20-15	2787	79.6
4.	Villanova	40	35-5	3118	77.9
5.	Marquette	33	20-13	2517	76.3
6.	Seton Hall	34	25-9	2522	74.2
7.	Georgetown	33	15-18	2430	73.6
8.	Providence	35	24-11	2577	73.6
9.	St. John's	32	8-24	2174	67.9
10.	DePaul	31	9-22	2092	67.5

SCORING DEFENSE

##	Team	G	Pts	Avg/G
1.	Villanova	40	2543	63.6
2.	Seton Hall	34	2305	67.8
3.	Providence	35	2455	70.1
4.	Xavier	34	2392	70.4
5.	Butler	33	2344	71.0
6.	Georgetown	33	2370	71.8
7.	Creighton	35	2533	72.4
8.	Marquette	33	2448	74.2
9.	DePaul	31	2325	75.0
10.	St. John's	32	2472	77.2

SCORING MARGIN

##	Team	G	OFF	DEF	Margir
1.	Villanova	40	77.9	63.6	+14.4
2.	Xavier	34	80.5	70.4	+10.1
3.	Butler	33	79.9	71.0	+8.9
4.	Creighton	35	79.6	72.4	+7.3
5.	Seton Hall	34	74.2	67.8	+6.4
6.	Providence	35	73.6	70.1	+3.5
7.	Marquette	33	76.3	74.2	+2.1
8.	Georgetown	33	73.6	71.8	+1.8
9.	DePaul	31	67.5	75.0	-7.5
10.	St. John's	32	67.9	77.2	-9.3

FREE THROW PCT

##	Team	G	FTM	FTA	Pct
1.	Villanova	40	599	766	.782
2.	Georgetown	33	529	704	.751
3.	Butler	33	566	774	.731
4.	Xavier	34	626	857	.730
5.	Marquette	33	555	764	.726
6.	Providence	35	566	781	.725
7.	Creighton	35	546	780	.700
8.	DePaul	31	420	618	.680
9.	Seton Hall	34	532	808	.658
10.	St. John's	32	454	714	.636

FIELD GOAL PERCENTAGES

##	Team	G	FG	FGA	Pct
1.	Villanova	40	1086	2247	.483
2.	Creighton	35	979	2081	.470
3.	Marquette	33	884	1888	.468
4.	Butler	33	918	1969	.466
5.	Xavier	34	928	2054	.452
6.	Seton Hall	34	892	1999	.446
7.	DePaul	31	752	1691	.445
8.	Georgetown	33	820	1858	.441
9.	Providence	35	881	2093	.421
10.	St. John's	32	757	1865	.406

2015-16 Team Statistics



FIELD GOAL PCT DEFENSE	REBOUNDING MARGIN
## Team G FG FGA Pct	## Team G TEAM Avg OPP Avg Margin
1. Seton Hall 34 814 2027 .402	1. Xavier 34 1391 40.9 1137 33.4 +7.5
2. Villanova 40 906 2247 .403	2. Seton Hall 34 1355 39.9 1233 36.3 +3.6
3. Georgetown 33 758 1839 .412	3. Butler 33 1185 35.9 1082 32.8 +3.1
4. Xavier 34 834 2010 .415	4. Creighton 35 1299 37.1 1230 35.1 +2.0
5. Marquette 33 886 2073 .427	5. Villanova 40 1385 34.6 1322 33.0 +1.6
6. Creighton 35 901 2088 .432	6. Georgetown 33 1181 35.8 1143 34.6 +1.2
7. Butler 33 818 1879 .435	7. DePaul 31 1059 34.2 1032 33.3 +0.9
8. Providence 35 909 2067 .440	8. Marquette 33 1180 35.8 1181 35.8 +0.0
9. DePaul 31 756 1711 .442 10. St. John's 32 835 1855 .450	9. Providence 35 1262 36.1 1292 36.9 -0.9 10. St. John's 32 1142 35.7 1263 39.5 -3.8
3-POINT FG PCT	BLOCKED SHOTS
## Team G FG FGA Pct	## Team G Blocks Avg/G
1. Butler 33 236 601 .393 2. Xavier 34 255 702 .363	1. St. John's 32 178 5.56 2. Seton Hall 34 155 4.56
3. Villanova 40 347 959 .362	3. Georgetown 33 146 4.42
4. Creighton 35 283 805 .352	4. Marquette 33 137 4.15
5. Seton Hall 34 206 594 .347	5. Providence 35 123 3.51
6. DePaul 31 168 490 .343	6. Villanova 40 136 3.40
7. Marquette 33 194 572 .339	7. Butler 33 107 3.24
8. Georgetown 33 261 770 .339	8. Creighton 35 108 3.09
9. St. John's 32 206 632 .326	9. DePaul 31 95 3.06
10. Providence 35 249 776 .321	10. Xavier 34 101 2.97
	A COTOMO
3-POINT FG PCT DEFENSE ## Team G FG FGA Pct	ASSISTS ## Team G Assists Avg/G
## Team G FG FGA Pct 1. Xavier 34 253 814 .311	<u> </u>
2. Seton Hall 34 212 669 .317	1. Marquette 33 533 16.15 2. Xavier 34 548 16.12
3. Providence 35 221 685 .323	3. Villanova 40 637 15.93
4. Butler 33 231 683 .338	4. Providence 35 550 15.71
5. Villanova 40 285 840 .339	5. Creighton 35 537 15.34
6. Marquette 33 246 718 .343	6. Georgetown 33 492 14.91
7. Creighton 35 244 705 .346	7. Butler 33 468 14.18
8. Georgetown 33 199 571 .349	8. Seton Hall 34 455 13.38
9. DePaul 31 246 675 .364	9. St. John's 32 418 13.06
10. St. John's 32 238 643 .370	10. DePaul 31 366 11.81
REBOUNDING OFFENSE	STEALS
## Team G Reb Avg/G	## Team G Steals Avg/G
1. Xavier 34 1391 40.9	1. Marquette 33 258 7.82
2. Seton Hall 34 1355 39.9	2. Seton Hall 34 251 7.38
3. Creighton 35 1299 37.1	3. Xavier 34 246 7.24
4. Providence 35 1262 36.1	4. Villanova 40 282 7.05
5. Butler 33 1185 35.9 6. Georgetown 33 1181 35.8	5. Butler 33 227 6.88 6. Providence 35 229 6.54
6. Georgetown 33 1181 35.8 7. Marquette 33 1180 35.8	7. St. John's 32 202 6.31
8. St. John's 32 1142 35.7	8. Creighton 35 211 6.03
9. Villanova 40 1385 34.6	9. Georgetown 33 180 5.45
10. DePaul 31 1059 34.2	10. DePaul 31 150 4.84
REBOUNDING DEFENSE	ASSIST/TURNOVER RATIO
## Team G Reb Avg/G	## Team G Asst Avg Turn Avg Ratio
1. Butler 33 1082 32.8	1. Villanova 40 637 15.9 440 11.0 1.45
2. Villanova 40 1322 33.0	2. Butler 33 468 14.2 335 10.2 1.40
3. DePaul 31 1032 33.3	3. Providence 35 550 15.7 397 11.3 1.39
4. Xavier 34 1137 33.4	4. Creighton 35 537 15.3 406 11.6 1.32
5. Georgetown 33 1143 34.6	5. Xavier 34 548 16.1 429 12.6 1.28
6. Creighton 35 1230 35.1	6. Georgetown 33 492 14.9 442 13.4 1.11
7. Marquette 33 1181 35.8	7. Marquette 33 533 16.2 485 14.7 1.10
8. Seton Hall 34 1233 36.3 9. Providence 35 1292 36.9	8. Seton Hall 34 455 13.4 469 13.8 0.97 9. St. John's 32 418 13.1 491 15.3 0.85
9. Providence 35 1292 36.9 10. St. John's 32 1263 39.5	9. St. John's 32 418 13.1 491 15.3 0.85 10. DePaul 31 366 11.8 458 14.8 0.80
10. 00. 001110 02 1200 0510	10. 20. 400 11.0 400 14.0 0.00

CONFERENCE GAMES ONLY 2015-16 Individual Statistics

SC	ORING							
##	Player-Team	CI	G	FG	3FG	FT	Pts	Avg/G
1.	BENTIL, Ben-PC	SO	18	128	30	127	413	22.9
2.	WHITEHEAD, Isaiah-SHU	SO	18	111	52	86	360	20.0
3.	MARTIN, Kelan-BU	SO	18	109	25	73	316	17.6
4.	SMITH-RIVERA, DGU	SR	18	99	41	74	313	17.4
5.	ELLENSON, Henry-MU	FR	18	106	15	80	307	17.1
6.	DUNHAM, Kellen-BU	SR	18	92	49	67	300	16.7
7.	HART, Josh-VU	JR	18	107	22	57	293	16.3
8.	DUNN, Kris-PC	JR	18	94	26	77	291	16.2
9.	WATSON Jr., Mo-CU	JR	18	105	10	66	286	15.9
10.	BLUIETT, Trevon-XU	SO	18	89	36	66	280	15.6
11.	JONES, Roosevelt-BU	SR	18	95	1	72	263	14.6
	JENKINS, Kris-VU	JR	18	82	49	43	256	14.2
13.	CARRINGTON, Khadeen-SHU	SO	18	84	29	56	253	14.1
14.	, , ,	SR	18	103	15	29	250	13.9
	PEAK, L.JGU	SO	18	84	25	54	247	13.7
16.	RODRIGUEZ, Desi-SHU	SO	18	85	14	53	237	13.2
17.	,	FR	18	73	17	59	222	12.3
	JOHNSON, Durand-SJU	SR	18	77	34	33	221	12.3
	GARRETT, Billy-DPU	JR	17	64	16	61	205	12.1
	ARCIDIACONO, Ryan-VU	SR	18	66	30	53	215	11.9
	DAVIS, Myles-XU	JR	18	60	40	48	208	11.6
22.	COPELAND, Isaac-GU	SO	18	70	14	49	203	11.3
23.	WILSON, Duane-MU	SO	18	67	25	43	202	11.2
	CAIN, Eli-DPU	FR	18	65	21	49	200	11.1
	MILLIKEN, James-CU	SR	18	62	30	43	197	10.9
26.	FISCHER, Luke-MU	JR	18	83	0	29	195	10.8
27.		SO	18	79	0	34	192	10.7
	OCHEFU, Daniel-VU	SR	15	62	0	35	159	10.6
	FARR, James-XU	SR	18	74	1	41	190	10.6
30.	SUMNER, Edmond-XU	FR	15	47	10	53	157	10.5

REBOUNDING

N.D	DOCKDING						
##	Player-Team	CI	G	OFF	DEF	TOT	Avg/G
1.	ELLENSON, Henry-MU	FR	18	32	143	175	9.7
2.	DELGADO, Angel-SHU	SO	18	54	115	169	9.4
3.	OCHEFU, Daniel-VU	SR	15	34	90	124	8.3
4.	BENTIL, Ben-PC	SO	18	51	87	138	7.7
5.	MARTIN, Kelan-BU	SO	18	33	104	137	7.6
6.	FARR, James-XU	SR	18	45	88	133	7.4
7.	HART, Josh-VU	JR	18	35	96	131	7.3
8.	SANOGO, Ismael-SHU	SO	18	50	75	125	6.9
9.	HENRY, Myke-DPU	SR	18	42	79	121	6.7
10.	REYNOLDS, Jalen-XU	JR	18	32	87	119	6.6
11.	YAKWE, Kassoum-SJU	FR	18	47	68	115	6.4
12.	BULLOCK, Rodney-PC	SO	18	33	79	112	6.2
13.	JONES, Roosevelt-BU	SR	18	27	80	107	5.9
14.	COPELAND, Isaac-GU	SO	18	24	82	106	5.9
15.	RODRIGUEZ, Desi-SHU	SO	18	32	67	99	5.5
	BLUIETT, Trevon-XU	SO	18	26	73	99	5.5
	HUFF,Cole-CU	JR	18	12	87	99	5.5
18.	DUNN, Kris-PC	JR	18	19	79	98	5.4
	WIDEMAN, Tyler-BU	SO	18	41	57	98	5.4
20.	GROSELLE, Geoffrey-CU	SR	18	39	51	90	5.0
	REYNOLDS, Darryl-VU	JR	18	27	63	90	5.0

FII	ELD GOAL PCT (MIN. 3.0	MAD	E PER	GAME)	
##	Player-Team	CI	G	FG	FGA	Pct
1.	GROSELLE, Geoffrey-CU	SR	18	61	93	.656
2.	FISCHER, Luke-MU	JR	18	83	136	.610
3.	OCHEFU, Daniel-VU	SR	15	62	102	.608
4.	DELGADO, Angel-SHU	SO	18	79	136	.581
5.	FARR, James-XU	SR	18	74	136	.544
6.	JOHNSON, Jajuan-MU	JR	17	64	119	.538
7.	HART, Josh-VU	JR	18	107	205	.522
8.	PEAK, L.JGU	SO	18	84	161	.522
9.	RODRIGUEZ, Desi-SHU	SO SD	18	85	168	.506
10.	HENRY, Myke-DPU REYNOLDS, Jalen-XU	SR JR	18 18	103 61	206 123	.500 .496
	JONES, Roosevelt-BU	SR	18	95	197	.482
13.		SO	18	63	131	.481
	WATSON Jr., Mo-CU	JR	18	105	219	.479
	HAMILTON, Tommy-DPU	JR	18	56	117	.479
3.1	POINT FG PCT (MIN. 1.0	N.F.A.TO.T	י חדח י	- A 11 (FT)		
##	Player-Team	CI	G	3FG	FGA	Pct
1.	DUNHAM, Kellen-BU	SR	18	49	99	.495
2.	PEAK, L.JGU	SO	18	25	58	.431
3.	JENKINS, Kris-VU	JR	18	49	114	.430
4.	WHITEHEAD, Isaiah-SHU	SO	18	52	122	.426
5.	DAVIS, Myles-XU	JR	18	40	100	.400
6.	CAIN, Eli-DPU	FR	18	21	53	.396
7.	DUNN, Kris-PC	JR	18	26	69	.377
8.	ZIERDEN,Isaiah-CU	JR	17	37	101	.366
9.	MVOUIKA, Ron-SJU MACURA, J.PXU	SR SO	18 18	29 21	80 58	.363 .362
11.		SR	18	30	83	.361
	DERRICKSON, Marcus-GU	FR	17	19	53	.358
13.		FR	18	20	57	.351
14.	•	SR	18	41	117	.350
15.	BULLOCK, Rodney-PC	SO	18	21	60	.350
FR	EE THROW PCT (MIN.	2.0 M	ADE P	ER GAI	ME)	
##	Player-Team	CI	G	ER GAI	ME)	Pct
## 1.	Player-Team MUSSINI, Federico-SJU	CI FR	G 18	FTM 41	FTA 47	.872
## 1. 2.	Player-Team MUSSINI, Federico-SJU ARCIDIACONO, Ryan-VU	CI FR SR	G 18 18	FTM 41 53	FTA 47 61	.872 .869
## 1. 2. 3.	Player-Team MUSSINI, Federico-SJU ARCIDIACONO, Ryan-VU CHEATHAM, Haanif-MU	CI FR SR FR	G 18 18 18	FTM 41 53 59	FTA 47 61 69	.872 .869 .855
## 1. 2. 3. 4.	Player-Team MUSSINI, Federico-SJU ARCIDIACONO, Ryan-VU CHEATHAM, Haanif-MU SMITH-RIVERA, DGU	CI FR SR FR SR	G 18 18 18	FTM 41 53 59 74	FTA 47 61 69 88	.872 .869 .855 .841
## 1. 2. 3. 4. 5.	Player-Team MUSSINI, Federico-SJU ARCIDIACONO, Ryan-VU CHEATHAM, Haanif-MU SMITH-RIVERA, DGU COPELAND, Isaac-GU	FR SR FR SR SR	G 18 18 18 18	FTM 41 53 59 74 49	FTA 47 61 69 88 59	.872 .869 .855 .841 .831
## 1. 2. 3. 4. 5. 6.	Player-Team MUSSINI, Federico-SJU ARCIDIACONO, Ryan-VU CHEATHAM, Haanif-MU SMITH-RIVERA, DGU COPELAND, Isaac-GU JENKINS, Kris-VU	FR SR FR SR SR SO JR	G 18 18 18 18 18 18	FTM 41 53 59 74 49 43	FTA 47 61 69 88 59 52	.872 .869 .855 .841 .831 .827
## 1. 2. 3. 4. 5. 6. 7.	Player-Team MUSSINI, Federico-SJU ARCIDIACONO, Ryan-VU CHEATHAM, Haanif-MU SMITH-RIVERA, DGU COPELAND, Isaac-GU JENKINS, Kris-VU ZIERDEN,Isaiah-CU	FR SR FR SR SR SO JR	18 18 18 18 18 18 17	FTM 41 53 59 74 49 43 36	FTA 47 61 69 88 59 52 44	.872 .869 .855 .841 .831 .827
## 1. 2. 3. 4. 5. 6.	Player-Team MUSSINI, Federico-SJU ARCIDIACONO, Ryan-VU CHEATHAM, Haanif-MU SMITH-RIVERA, DGU COPELAND, Isaac-GU JENKINS, Kris-VU ZIERDEN,Isaiah-CU DAVIS, Myles-XU	FR SR FR SR SR SO JR	G 18 18 18 18 18 17 18	FTM 41 53 59 74 49 43	FTA 47 61 69 88 59 52	.872 .869 .855 .841 .831 .827 .818
## 1. 2. 3. 4. 5. 6. 7. 8. 9.	Player-Team MUSSINI, Federico-SJU ARCIDIACONO, Ryan-VU CHEATHAM, Haanif-MU SMITH-RIVERA, DGU COPELAND, Isaac-GU JENKINS, Kris-VU ZIERDEN,Isaiah-CU	FR SR FR SR SO JR JR JR	18 18 18 18 18 18 17	FTM 41 53 59 74 49 43 36 48	FTA 47 61 69 88 59 52 44 59	.872 .869 .855 .841 .831 .827
## 1. 2. 3. 4. 5. 6. 7. 8. 9. 10.	Player-Team MUSSINI, Federico-SJU ARCIDIACONO, Ryan-VU CHEATHAM, Haanif-MU SMITH-RIVERA, DGU COPELAND, Isaac-GU JENKINS, Kris-VU ZIERDEN,Isaiah-CU DAVIS, Myles-XU CHRABASCZ, Andrew-BU HUFF,Cole-CU BENTIL, Ben-PC	FR SR FR SO JR JR JR JR JR SO	G 18 18 18 18 18 17 18	FTM 41 53 59 74 49 43 36 48 39	FTA 47 61 69 88 59 52 44 59 48	.872 .869 .855 .841 .831 .827 .818 .814
## 1. 2. 3. 4. 5. 6. 7. 8. 9. 10. 11.	Player-Team MUSSINI, Federico-SJU ARCIDIACONO, Ryan-VU CHEATHAM, Haanif-MU SMITH-RIVERA, DGU COPELAND, Isaac-GU JENKINS, Kris-VU ZIERDEN,Isaiah-CU DAVIS, Myles-XU CHRABASCZ, Andrew-BU HUFF,Cole-CU BENTIL, Ben-PC SUMNER, Edmond-XU	FR SR FR SO JR JR JR SO FR	G 18 18 18 18 18 17 18 18 18 18 18	FTM 41 53 59 74 49 43 36 48 39 38 127 53	FTA 47 61 69 88 59 52 44 59 48 47 158 66	.872 .869 .855 .841 .831 .827 .818 .814 .813 .809 .804
## 1. 2. 3. 4. 5. 6. 7. 8. 9. 10. 11. 12.	Player-Team MUSSINI, Federico-SJU ARCIDIACONO, Ryan-VU CHEATHAM, Haanif-MU SMITH-RIVERA, DGU COPELAND, Isaac-GU JENKINS, Kris-VU ZIERDEN,Isaiah-CU DAVIS, Myles-XU CHRABASCZ, Andrew-BU HUFF,Cole-CU BENTIL, Ben-PC SUMNER, Edmond-XU GARRETT, Billy-DPU	FR SR FR SO JR JR JR SO FR JR	G 18 18 18 18 18 17 18 18 18 18 17	FTM 41 53 59 74 49 43 36 48 39 38 127 53 61	FTA 47 61 69 88 59 52 44 59 48 47 158 66 76	.872 .869 .855 .841 .831 .827 .818 .814 .813 .809 .804 .803
## 1. 2. 3. 4. 5. 6. 7. 8. 9. 10. 11. 12. 13.	Player-Team MUSSINI, Federico-SJU ARCIDIACONO, Ryan-VU CHEATHAM, Haanif-MU SMITH-RIVERA, DGU COPELAND, Isaac-GU JENKINS, Kris-VU ZIERDEN,Isaiah-CU DAVIS, Myles-XU CHRABASCZ, Andrew-BU HUFF,Cole-CU BENTIL, Ben-PC SUMNER, Edmond-XU GARRETT, Billy-DPU WHITEHEAD, Isaiah-SHU	FR SR FR SO JR JR JR SO FR JR SO	G 18 18 18 18 18 17 18 18 18 18 15 17	FTM 41 53 59 74 49 43 36 48 39 38 127 53 61 86	FTA 47 61 69 88 59 52 44 59 48 47 158 66 76 108	.872 .869 .855 .841 .831 .827 .818 .814 .813 .809 .804 .803 .796
## 1. 2. 3. 4. 5. 6. 7. 8. 9. 10. 11. 12. 13. 14.	Player-Team MUSSINI, Federico-SJU ARCIDIACONO, Ryan-VU CHEATHAM, Haanif-MU SMITH-RIVERA, DGU COPELAND, Isaac-GU JENKINS, Kris-VU ZIERDEN,Isaiah-CU DAVIS, Myles-XU CHRABASCZ, Andrew-BU HUFF,Cole-CU BENTIL, Ben-PC SUMNER, Edmond-XU GARRETT, Billy-DPU WHITEHEAD, Isaiah-SHU BLUIETT, Trevon-XU	FR SR FR SO JR JR JR SO FR JR	G 18 18 18 18 18 17 18 18 18 18 17	FTM 41 53 59 74 49 43 36 48 39 38 127 53 61	FTA 47 61 69 88 59 52 44 59 48 47 158 66 76	.872 .869 .855 .841 .831 .827 .818 .814 .813 .809 .804 .803
## 1. 2. 3. 4. 5. 6. 7. 8. 9. 10. 11. 12. 13. 14.	Player-Team MUSSINI, Federico-SJU ARCIDIACONO, Ryan-VU CHEATHAM, Haanif-MU SMITH-RIVERA, DGU COPELAND, Isaac-GU JENKINS, Kris-VU ZIERDEN,Isaiah-CU DAVIS, Myles-XU CHRABASCZ, Andrew-BU HUFF,Cole-CU BENTIL, Ben-PC SUMNER, Edmond-XU GARRETT, Billy-DPU WHITEHEAD, Isaiah-SHU BLUIETT, Trevon-XU	FR SR SO JR JR JR SO FR JR SO SO	18 18 18 18 18 18 17 18 18 18 15 17 18 18	FTM 41 53 59 74 49 43 36 48 39 38 127 53 61 86 66	FTA 47 61 69 88 59 52 44 59 48 47 158 66 76 108 83	.872 .869 .855 .841 .831 .827 .818 .814 .813 .809 .804 .803 .796 .795
## 1. 2. 3. 4. 5. 6. 7. 8. 9. 10. 11. 12. 13. 14. 15.	Player-Team MUSSINI, Federico-SJU ARCIDIACONO, Ryan-VU CHEATHAM, Haanif-MU SMITH-RIVERA, DGU COPELAND, Isaac-GU JENKINS, Kris-VU ZIERDEN,Isaiah-CU DAVIS, Myles-XU CHRABASCZ, Andrew-BU HUFF,Cole-CU BENTIL, Ben-PC SUMNER, Edmond-XU GARRETT, Billy-DPU WHITEHEAD, Isaiah-SHU BLUIETT, Trevon-XU	CI FR SR FR SN SO JR JR JR JR SO FR JR SO SO FR JR SO FR SO CI	18 18 18 18 18 18 18 18 18 18 18 18 18 1	41 53 59 74 49 43 36 48 39 38 127 53 61 86 66	FTA 47 61 69 88 59 52 44 59 48 47 158 66 76 108 83	.872 .869 .855 .841 .831 .827 .818 .814 .813 .809 .804 .803 .796
## 1. 2. 3. 4. 5. 6. 7. 8. 99. 10. 11. 12. 13. 14. 15. AS ## 1.	Player-Team MUSSINI, Federico-SJU ARCIDIACONO, Ryan-VU CHEATHAM, Haanif-MU SMITH-RIVERA, DGU COPELAND, Isaac-GU JENKINS, Kris-VU ZIERDEN,Isaiah-CU DAVIS, Myles-XU CHRABASCZ, Andrew-BU HUFF,Cole-CU BENTIL, Ben-PC SUMNER, Edmond-XU GARRETT, Billy-DPU WHITEHEAD, Isaiah-SHU BLUIETT, Trevon-XU SISTS Player-Team WATSON Jr.,Mo-CU	CI FR SR FR SR SO JR JR JR JR SO SO SO SO	18 18 18 18 18 18 18 18 18 18 18 18 18 1	41 53 59 74 49 43 36 48 39 38 127 53 61 86 66	FTA 47 61 69 88 59 52 44 59 48 47 158 66 76 108 83	.872 .869 .855 .841 .831 .827 .818 .814 .813 .809 .804 .803 .796 .795
## 1. 2. 3. 4. 5. 6. 7. 8. 9. 10. 11. 12. 13. 14. 15. AS ## 1. 2.	Player-Team MUSSINI, Federico-SJU ARCIDIACONO, Ryan-VU CHEATHAM, Haanif-MU SMITH-RIVERA, DGU COPELAND, Isaac-GU JENKINS, Kris-VU ZIERDEN,Isaiah-CU DAVIS, Myles-XU CHRABASCZ, Andrew-BU HUFF,Cole-CU BENTIL, Ben-PC SUMNER, Edmond-XU GARRETT, Billy-DPU WHITEHEAD, Isaiah-SHU BLUIETT, Trevon-XU SISTS Player-Team WATSON Jr.,Mo-CU DUNN, Kris-PC	CI FR SR FR SO JR JR JR JR SO SO SO CI JR JR	18 18 18 18 18 18 17 17 18 18 18 18 18 18 18 18 18 18 18 18 18	41 53 59 74 49 43 36 48 39 38 127 53 61 86 66 Assis 121 106	FTA 47 61 69 88 59 52 44 59 48 47 158 66 76 108 83 ts Av 6.72 5.89	.872 .869 .855 .841 .831 .827 .818 .814 .813 .809 .804 .803 .796 .795
## 1. 2. 3. 4. 5. 6. 7. 8. 9. 10. 11. 12. 13. 14. 15. AS ## 1. 2. 3.	Player-Team MUSSINI, Federico-SJU ARCIDIACONO, Ryan-VU CHEATHAM, Haanif-MU SMITH-RIVERA, DGU COPELAND, Isaac-GU JENKINS, Kris-VU ZIERDEN,Isaiah-CU DAVIS, Myles-XU CHRABASCZ, Andrew-BU HUFF,Cole-CU BENTIL, Ben-PC SUMNER, Edmond-XU GARRETT, Billy-DPU WHITEHEAD, Isaiah-SHU BLUIETT, Trevon-XU SISTS Player-Team WATSON Jr.,Mo-CU DUNN, Kris-PC WHITEHEAD, Isaiah-SHU	FR SR FR SR SO JR JR JR SO SO CI JR SO SO	18 18 18 18 18 18 18 18 18 18 18 18 18 1	41 53 59 74 49 43 36 48 39 38 127 53 61 86 66 Assis 121 106 99	FTA 47 61 69 88 59 52 44 59 48 47 158 66 76 108 83 ts Av 6.72 5.89 5.50	.872 .869 .855 .841 .831 .827 .818 .814 .813 .809 .804 .803 .796 .795
## 1. 2. 3. 4. 5. 6. 7. 8. 99. 11. 12. 13. 14. 15. AS ## 1. 2. 3. 4.	Player-Team MUSSINI, Federico-SJU ARCIDIACONO, Ryan-VU CHEATHAM, Haanif-MU SMITH-RIVERA, DGU COPELAND, Isaac-GU JENKINS, Kris-VU ZIERDEN,Isaiah-CU DAVIS, Myles-XU CHRABASCZ, Andrew-BU HUFF,Cole-CU BENTIL, Ben-PC SUMNER, Edmond-XU GARRETT, Billy-DPU WHITEHEAD, Isaiah-SHU BLUIETT, Trevon-XU SISTS Player-Team WATSON Jr.,Mo-CU DUNN, Kris-PC WHITEHEAD, Isaiah-SHU SMITH-RIVERA, DGU	FR SR FR SR SO JR JR JR SO SO CI JR SO SR	18 18 18 18 18 18 18 18 18 18 18 18 18 1	41 53 59 74 49 43 36 48 39 38 127 53 61 86 66 Assis ' 121 106 99 94	FTA 47 61 69 88 59 52 44 59 48 47 158 66 76 108 83 ts Av 6.72 5.89 5.50 5.22	.872 .869 .855 .841 .831 .827 .818 .814 .813 .809 .804 .803 .796 .795
## 1. 2. 3. 4. 5. 6. 7. 8. 9. 10. 11. 12. 13. 14. 15. AS ## 1. 2. 3.	Player-Team MUSSINI, Federico-SJU ARCIDIACONO, Ryan-VU CHEATHAM, Haanif-MU SMITH-RIVERA, DGU COPELAND, Isaac-GU JENKINS, Kris-VU ZIERDEN,Isaiah-CU DAVIS, Myles-XU CHRABASCZ, Andrew-BU HUFF,Cole-CU BENTIL, Ben-PC SUMNER, Edmond-XU GARRETT, Billy-DPU WHITEHEAD, Isaiah-SHU BLUIETT, Trevon-XU SISTS Player-Team WATSON Jr.,Mo-CU DUNN, Kris-PC WHITEHEAD, Isaiah-SHU SMITH-RIVERA, DGU DAVIS, Myles-XU	FR SR FR SR SO JR JR JR SO SO CI JR SO SO	18 18 18 18 18 18 18 18 18 18 18 18 18 1	41 53 59 74 49 43 36 48 39 38 127 53 61 86 66 Assis 121 106 99	FTA 47 61 69 88 59 52 44 59 48 47 158 66 76 108 83 ts Av 6.72 5.89 5.50	.872 .869 .855 .841 .831 .827 .818 .814 .813 .809 .804 .803 .796 .795
## 1. 2. 3. 4. 5. 6. 7. 8. 9. 10. 11. 12. 13. 14. 15. AS ## 1. 2. 3. 4. 5. 6. 7.	Player-Team MUSSINI, Federico-SJU ARCIDIACONO, Ryan-VU CHEATHAM, Haanif-MU SMITH-RIVERA, DGU COPELAND, Isaac-GU JENKINS, Kris-VU ZIERDEN,Isaiah-CU DAVIS, Myles-XU CHRABASCZ, Andrew-BU HUFF,Cole-CU BENTIL, Ben-PC SUMNER, Edmond-XU GARRETT, Billy-DPU WHITEHEAD, Isaiah-SHU BLUIETT, Trevon-XU SISTS Player-Team WATSON Jr.,Mo-CU DUNN, Kris-PC WHITEHEAD, Isaiah-SHU SMITH-RIVERA, DGU DAVIS, Myles-XU CARTER, Traci-MU JONES, Roosevelt-BU	CI FR SR FR SR SO JR JR JR SO FR JR SO SO CI JR JR SO SR JR FR SR	18 18 18 18 18 18 18 18 18 18 18 18 18 1	41 53 59 74 49 43 36 48 39 38 127 53 61 86 66 Assis ' 121 106 99 94 88	FTA 47 61 69 88 59 52 44 59 48 47 158 66 76 108 83 ts Av 6.72 5.89 5.50 5.22 4.89 4.83 4.50	.872 .869 .855 .841 .831 .827 .818 .814 .813 .809 .804 .803 .796 .795
## 1. 2. 3. 4. 5. 6. 7. 8. 9. 10. 11. 12. 13. 14. 15. AS ## 1. 2. 3. 4. 5. 6. 7. 8.	Player-Team MUSSINI, Federico-SJU ARCIDIACONO, Ryan-VU CHEATHAM, Haanif-MU SMITH-RIVERA, DGU COPELAND, Isaac-GU JENKINS, Kris-VU ZIERDEN,Isaiah-CU DAVIS, Myles-XU CHRABASCZ, Andrew-BU HUFF,Cole-CU BENTIL, Ben-PC SUMNER, Edmond-XU GARRETT, Billy-DPU WHITEHEAD, Isaiah-SHU BLUIETT, Trevon-XU SISTS Player-Team WATSON Jr.,Mo-CU DUNN, Kris-PC WHITEHEAD, Isaiah-SHU SMITH-RIVERA, DGU DAVIS, Myles-XU CARTER, Traci-MU JONES, Roosevelt-BU ARCIDIACONO, Ryan-VU	CI FR SR FR SR SO JR JR JR SO FR JR SO SO CI JR JR SO SR JR SR SR SR SR	G 18 18 18 18 18 18 18 18 18 18 18 18 18	41 53 59 74 49 43 36 48 39 38 127 53 61 86 66 66 Assis ' 121 106 99 94 88 87 81 77	FTA 47 61 69 88 59 52 44 59 48 47 158 66 76 108 83 ts Av 6.72 5.89 5.50 5.22 4.89 4.83 4.50 4.28	.872 .869 .855 .841 .831 .827 .818 .814 .813 .809 .804 .803 .796 .795
## 1. 2. 3. 4. 5. 6. 7. 8. 9. 10. 11. 12. 13. 14. 15. A\$ ## 1. 2. 3. 4. 5. 6. 7. 8. 9.	Player-Team MUSSINI, Federico-SJU ARCIDIACONO, Ryan-VU CHEATHAM, Haanif-MU SMITH-RIVERA, DGU COPELAND, Isaac-GU JENKINS, Kris-VU ZIERDEN,Isaiah-CU DAVIS, Myles-XU CHRABASCZ, Andrew-BU HUFF,Cole-CU BENTIL, Ben-PC SUMNER, Edmond-XU GARRETT, Billy-DPU WHITEHEAD, Isaiah-SHU BLUIETT, Trevon-XU SISTS Player-Team WATSON Jr.,Mo-CU DUNN, Kris-PC WHITEHEAD, Isaiah-SHU SMITH-RIVERA, DGU DAVIS, Myles-XU CARTER, Traci-MU JONES, Roosevelt-BU ARCIDIACONO, Ryan-VU CARTWRIGHT, Kyron-PC	CI FR SR FR SR SO JR JR JR JR SO FR JR SO SO CI JR JR SO SR JR SR	G 18 18 18 18 18 18 18 15 17 18 18 18 18 18 18 18 18 18 18 18 18 18	41 53 59 74 49 43 36 48 39 38 127 53 61 86 66 66 Assis 121 106 99 94 88 87 81 77 76	FTA 47 61 69 88 59 52 44 59 48 47 158 66 76 108 83 55.50 5.52 4.89 4.50 4.28 4.22	.872 .869 .855 .841 .831 .827 .818 .814 .813 .809 .804 .803 .796 .795
## 1. 2. 3. 4. 5. 6. 7. 8. 9. 10. 112. 13. 14. 15. AS ## 1. 2. 3. 4. 5. 6. 7. 8. 9. 10.	Player-Team MUSSINI, Federico-SJU ARCIDIACONO, Ryan-VU CHEATHAM, Haanif-MU SMITH-RIVERA, DGU COPELAND, Isaac-GU JENKINS, Kris-VU ZIERDEN,Isaiah-CU DAVIS, Myles-XU CHRABASCZ, Andrew-BU HUFF,Cole-CU BENTIL, Ben-PC SUMNER, Edmond-XU GARRETT, Billy-DPU WHITEHEAD, Isaiah-SHU BLUIETT, Trevon-XU SISTS Player-Team WATSON Jr.,Mo-CU DUNN, Kris-PC WHITEHEAD, Isaiah-SHU SMITH-RIVERA, DGU DAVIS, Myles-XU CARTER, Traci-MU JONES, Roosevelt-BU ARCIDIACONO, Ryan-VU CARTWRIGHT, Kyron-PC GARRETT, Billy-DPU	CI FR SR FR SR SO JR JR JR JR JR SO SR JR JR SR SR SR JR SR SR SR JR FR SR SR SR JR FR SR SR SR SR SR JR FR SR SR SR JR FR SR SR SR JR FR SR	G 18 18 18 18 18 18 18 18 18 18 18 18 18	41 53 59 74 49 43 36 48 39 38 127 53 61 86 66 Assis 121 106 99 94 88 87 77 76 61	FTA 47 61 69 88 59 52 44 59 48 47 158 66 76 108 83 55.50 5.52 4.89 4.50 4.28 4.22 3.59	.872 .869 .855 .841 .831 .827 .818 .814 .813 .809 .804 .803 .796 .795
## 1. 2. 3. 4. 5. 6. 7. 8. 9. 10. 11. 2. 3. 4. 5. 6. 7. 8. 9. 10. 11. 2. 3. 4. 5. 6. 7. 8. 9. 10. 11.	Player-Team MUSSINI, Federico-SJU ARCIDIACONO, Ryan-VU CHEATHAM, Haanif-MU SMITH-RIVERA, DGU COPELAND, Isaac-GU JENKINS, Kris-VU ZIERDEN,Isaiah-CU DAVIS, Myles-XU CHRABASCZ, Andrew-BU HUFF,Cole-CU BENTIL, Ben-PC SUMNER, Edmond-XU GARRETT, Billy-DPU WHITEHEAD, Isaiah-SHU BLUIETT, Trevon-XU SISTS Player-Team WATSON Jr.,Mo-CU DUNN, Kris-PC WHITEHEAD, Isaiah-SHU SMITH-RIVERA, DGU DAVIS, Myles-XU CARTER, Traci-MU JONES, Roosevelt-BU ARCIDIACONO, Ryan-VU CARTWRIGHT, Kyron-PC GARRETT, Billy-DPU SUMNER, Edmond-XU	CI FR SR FR SR SO JR	G 18 18 18 18 18 18 18 18 18 18 18 18 18	41 53 59 74 49 43 36 48 39 38 127 53 61 86 66 Assis 121 106 99 94 88 87 77 76 61 50	FTA 47 61 69 88 59 52 44 59 48 47 158 66 76 108 83 55.50 5.22 4.89 4.50 4.28 4.22 3.59 3.33	.872 .869 .855 .841 .831 .827 .818 .814 .813 .809 .804 .803 .796 .795
## 1. 2. 3. 4. 5. 6. 7. 8. 9. 10. 11. 12. 3. 4. 5. 6. 7. 8. 9. 10. 11. 12. 3. 4. 5. 6. 7. 8. 9. 10. 11. 12.	Player-Team MUSSINI, Federico-SJU ARCIDIACONO, Ryan-VU CHEATHAM, Haanif-MU SMITH-RIVERA, DGU COPELAND, Isaac-GU JENKINS, Kris-VU ZIERDEN,Isaiah-CU DAVIS, Myles-XU CHRABASCZ, Andrew-BU HUFF,Cole-CU BENTIL, Ben-PC SUMNER, Edmond-XU GARRETT, Billy-DPU WHITEHEAD, Isaiah-SHU BLUIETT, Trevon-XU SISTS Player-Team WATSON Jr.,Mo-CU DUNN, Kris-PC WHITEHEAD, Isaiah-SHU SMITH-RIVERA, DGU DAVIS, Myles-XU CARTER, Traci-MU JONES, Roosevelt-BU ARCIDIACONO, Ryan-VU CARTWRIGHT, Kyron-PC GARRETT, Billy-DPU SUMNER, Edmond-XU CARRINGTON, Khadeen-SHU	CI FR SR FR SR SO JR	G 18 18 18 18 18 18 18 18 18 18 18 18 18	41 53 59 74 49 43 36 48 39 38 127 53 61 86 66 Assis 121 106 99 94 88 87 77 76 61 50 49	FTA 47 61 69 88 59 52 44 59 48 47 158 66 76 108 83 ts Av 6.72 5.89 5.50 5.22 4.89 4.83 4.50 4.28 4.22 3.59 3.33 2.72	.872 .869 .855 .841 .831 .827 .818 .814 .813 .809 .804 .803 .796 .795
## 1. 2. 3. 4. 5. 6. 7. 8. 9. 10. 11. 12. 3. 4. 5. 6. 7. 8. 9. 10. 11. 12. 3. 4. 5. 6. 7. 8. 9. 10. 11. 12.	Player-Team MUSSINI, Federico-SJU ARCIDIACONO, Ryan-VU CHEATHAM, Haanif-MU SMITH-RIVERA, DGU COPELAND, Isaac-GU JENKINS, Kris-VU ZIERDEN,Isaiah-CU DAVIS, Myles-XU CHRABASCZ, Andrew-BU HUFF,Cole-CU BENTIL, Ben-PC SUMNER, Edmond-XU GARRETT, Billy-DPU WHITEHEAD, Isaiah-SHU BLUIETT, Trevon-XU SISTS Player-Team WATSON Jr.,Mo-CU DUNN, Kris-PC WHITEHEAD, Isaiah-SHU SMITH-RIVERA, DGU DAVIS, Myles-XU CARTER, Traci-MU JONES, Roosevelt-BU ARCIDIACONO, Ryan-VU CARTWRIGHT, Kyron-PC GARRETT, Billy-DPU SUMNER, Edmond-XU CARRINGTON, Khadeen-SHU BLUIETT, Trevon-XU	CI FR SR FR SR SO JR	G 18 18 18 18 18 18 18 18 18 18 18 18 18	41 53 59 74 49 43 36 48 39 38 127 53 61 86 66 Assis 121 106 99 94 88 87 77 76 61 50	FTA 47 61 69 88 59 52 44 59 48 47 158 66 76 108 83 ts Av 6.72 5.89 5.50 5.22 4.89 4.83 4.50 4.28 4.22 3.59 3.33 2.72 2.67	.872 .869 .855 .841 .831 .827 .818 .814 .813 .809 .804 .803 .796 .795
## 1. 2. 3. 4. 5. 6. 7. 8. 9. 10. 112. 13. 14. 15. AS ## 1. 2. 3. 4. 5. 6. 7. 8. 9. 10. 11. 12. 13.	Player-Team MUSSINI, Federico-SJU ARCIDIACONO, Ryan-VU CHEATHAM, Haanif-MU SMITH-RIVERA, DGU COPELAND, Isaac-GU JENKINS, Kris-VU ZIERDEN,Isaiah-CU DAVIS, Myles-XU CHRABASCZ, Andrew-BU HUFF,Cole-CU BENTIL, Ben-PC SUMNER, Edmond-XU GARRETT, Billy-DPU WHITEHEAD, Isaiah-SHU BLUIETT, Trevon-XU SISTS Player-Team WATSON Jr.,Mo-CU DUNN, Kris-PC WHITEHEAD, Isaiah-SHU SMITH-RIVERA, DGU DAVIS, Myles-XU CARTER, Traci-MU JONES, Roosevelt-BU ARCIDIACONO, Ryan-VU CARTWRIGHT, Kyron-PC GARRETT, Billy-DPU SUMNER, Edmond-XU CARRINGTON, Khadeen-SHU	CI FR SR FR SR SO JR	G 18 18 18 18 18 18 18 18 15 17 18 18 18 18 18 18 18 18 18 18 18 18 18	41 53 59 74 49 43 36 48 39 38 127 53 61 86 66 Assis 121 106 99 94 88 87 77 76 61 50 49 49	FTA 47 61 69 88 59 52 44 59 48 47 158 66 76 108 83 ts Av 6.72 5.89 5.50 5.22 4.89 4.83 4.50 4.28 4.22 3.59 3.33 2.72	.872 .869 .855 .841 .831 .827 .818 .814 .813 .809 .804 .803 .796 .795

2015-16 Individual & Team Statistics



STEALS

##	Player-Team	CI	G	Steals	Avg/G
1.	DUNN, Kris-PC	JR	18	44	2.44
2.	CARTER, Traci-MU	FR	18	29	1.61
3.	SUMNER, Edmond-XU	FR	15	23	1.53
4.	JOHNSON, Jajuan-MU	JR	17	25	1.47
	ZIERDEN, Isaiah-CU	JR	17	25	1.47
6.	JONES, Roosevelt-BU	SR	18	26	1.44
7.	SMITH-RIVERA, DGU	SR	18	25	1.39
	SANOGO, Ismael-SHU	SO	18	25	1.39
	RODRIGUEZ, Desi-SHU	SO	18	25	1.39
10	. ARCIDIACONO, Ryan-VU	SR	18	24	1.33
11	. WOOD, Darrick-DPU	JR	17	21	1.24
12	. JOHNSON, Durand-SJU	SR	18	22	1.22
	MACURA, J.PXU	SO	18	22	1.22
	MUSSINI, Federico-SJU	FR	18	22	1.22
15	. CARTWRIGHT, Kyron-PC	SO	18	21	1.17
	CHEATHAM, Haanif-MU	FR	18	21	1.17

BLOCKED SHOTS

	COMP SHOTS				
##	Player-Team	CI	G	Blocks	Avg/G
1.	YAKWE, Kassoum-SJU	FR	18	51	2.83
2.	ELLENSON, Henry-MU	FR	18	31	1.72
3.	WHITEHEAD, Isaiah-SHU	SO	18	30	1.67
	WIDEMAN, Tyler-BU	SO	18	30	1.67
5.	OCHEFU, Daniel-VU	SR	15	23	1.53
6.	STIMAGE, Rashuan-DPU	SR	17	23	1.35
7.	GOVAN, Jessie-GU	FR	18	23	1.28
	BULLOCK, Rodney-PC	SO	18	23	1.28
9.	FISCHER, Luke-MU	JR	18	20	1.11
	SANOGO, Ismael-SHU	SO	18	20	1.11
11.	BENTIL, Ben-PC	SO	18	19	1.06
	GROSELLE,Geoffrey-CU	SR	18	19	1.06
13.	HANSON, Zach-CU	JR	18	15	0.83
	FARR, James-XU	SR	18	15	0.83
15.	DELGADO, Angel-SHU	SO	18	14	0.78

ASSIST/TURNOVER RATIO (MIN. 3.0 ASSISTS/GAME)

##	Player-Team	CI	G	Asst	Avg	Turn	Avg	Ratio
1.	CARTWRIGHT, Kyron-PC	SO	18	76	4.2	28	1.6	2.71
2.	DAVIS, Myles-XU	JR	18	88	4.9	41	2.3	2.15
3.	ARCIDIACONO, Ryan-VU	SR	18	77	4.3	36	2.0	2.14
4.	CARTER, Traci-MU	FR	18	87	4.8	42	2.3	2.07
5.	SMITH-RIVERA, DGU	SR	18	94	5.2	46	2.6	2.04
6.	SUMNER, Edmond-XU	FR	15	50	3.3	26	1.7	1.92
7.	WATSON Jr., Mo-CU	JR	18	121	6.7	69	3.8	1.75
8.	JONES, Roosevelt-BU	SR	18	81	4.5	48	2.7	1.69
9.	WHITEHEAD, Isaiah-SHU	SO	18	99	5.5	66	3.7	1.50
10.	DUNN, Kris-PC	JR	18	106	5.9	71	3.9	1.49
11.	GARRETT, Billy-DPU	JR	17	61	3.6	47	2.8	1.30

SCORING OFFENSE

##	Team	G	W-L	Pts	Avg/G
1.	Xavier	18	14-4	1453	80.7
2.	Villanova	18	16-2	1396	77.6
3.	Butler	18	10-8	1359	75.5
4.	Seton Hall	18	12-6	1348	74.9
5.	Creighton	18	9-9	1337	74.3
	Georgetown	18	7-11	1337	74.3
7.	Providence	18	10-8	1313	72.9
8.	Marquette	18	8-10	1304	72.4
9.	St. John's	18	1-17	1213	67.4
10.	DePaul	18	3-15	1190	66.1

SCORING DEFENSE

##	Team	G	Pts	Avg/G
1.	Villanova	18	1186	65.9
2.	Seton Hall	18	1257	69.8
3.	Creighton	18	1279	71.1
4.	Providence	18	1300	72.2
5.	Butler	18	1302	72.3
6.	Georgetown	18	1336	74.2
7.	Xavier	18	1352	75.1
8.	Marquette	18	1375	76.4
9.	DePaul	18	1405	78.1
10.	St. John's	18	1458	81.0

SCORING MARGIN

##	Team	G	OFF	DEF	Margin
1.	Villanova	18	77.6	65.9	+11.7
2.	Xavier	18	80.7	75.1	+5.6
3.	Seton Hall	18	74.9	69.8	+5.1
4.	Creighton	18	74.3	71.1	+3.2
5.	Butler	18	75.5	72.3	+3.2
6.	Providence	18	72.9	72.2	+0.7
7.	Georgetown	18	74.3	74.2	+0.1
8.	Marquette	18	72.4	76.4	-3.9
9.	DePaul	18	66.1	78.1	-11.9
10.	St. John's	18	67.4	81.0	-13.6

FREE THROW PCT

##	Team	G	FTM	FTA	Pct
1.	Villanova	18	306	381	.803
2.	Georgetown	18	277	358	.774
3.	Providence	18	336	451	.745
4.	Xavier	18	335	453	.740
5.	Butler	18	316	430	.735
6.	Marquette	18	286	395	.724
7.	Creighton	18	282	391	.721
8.	Seton Hall	18	292	423	.690
9.	DePaul	18	223	324	.688
10.	St. John's	18	247	396	.624

FIELD GOAL PERCENTAGES

	##	Team	G	FG	FGA	Pct			
	1.	Villanova	18	472	1001	.472			
	2.	Marquette	18	462	994	.465			
	3.	Xavier	18	491	1076	.456			
	4.	Creighton	18	461	1041	.443			
	5.	Georgetown	18	457	1036	.441			
	6.	Seton Hall	18	473	1073	.441			
	7.	DePaul	18	435	993	.438			
	8.	Butler	18	459	1048	.438			
	9.	St. John's	18	425	1088	.391			
	10.	Providence	18	421	1082	.389			

FIELD GOAL PCT DEFENSE

##	Team	G	FG	FGA	Pct
1.	Georgetown	18	372	928	.401
1.	Seton Hall	18	436	1088	.401
2.	Villanova	18	412	1000	.412
3.	Xavier	18	473	1113	.425
4.	Georgetown	18	427	991	.431
5.	Creighton	18	457	1052	.434
6.	Providence	18	477	1094	.436
7.	Butler	18	448	1001	.448
8.	Marquette	18	485	1082	.448
9.	DePaul	18	455	981	.464
10.	St. John's	18	486	1030	.472

3-	POINT FG P	CT				ASSISTS
##		G	FG	FGA	Pct	## Team G Assists Avg/G
1.	Butler	18	125	318	.393	1. Xavier 18 301 16.72
2.	Xavier	18	136	375	.363	2. Villanova 18 291 16.17 3. Providence 18 281 15.61
3.	Villanova	18	146	411	.355	4. Georgetown 18 279 15.50
4.	Seton Hall	18	110	312	.353	5. Marquette 18 267 14.83
5.	DePaul	18 18	97 146	283 429	.343 .340	6. Seton Hall 18 251 13.94
6. 7.	Georgetown Marquette	18	94	286	.329	7. Creighton 18 243 13.50
8.	Creighton	18	133	419	.317	8. St. John's 18 237 13.17
9.	St. John's	18	116	368	.315	9. Butler 18 230 12.78
	Providence	18	135	433	.312	10. DePaul 18 211 11.72
_						STEALS
	POINT FG PO					## Team G Steals Avg/G
##		G	FG	FGA	Pct	1. Marquette 18 135 7.50
1. 2.	Providence Seton Hall	18 18	98 109	344 351	.285 .311	2. Xavier 18 128 7.11
3.	Xavier	18	149	455	.327	3. St. John's 18 127 7.06 4. Providence 18 124 6.89
4.	Georgetown	18	95	286	.332	5. Seton Hall 18 122 6.78
5.	Creighton	18	119	352	.338	6. Villanova 18 121 6.72
6.	Villanova	18	124	365	.340	7. Butler 18 116 6.44
7.	Marquette	18	127	356	.357	8. Creighton 18 108 6.00
8.	Butler	18	130	364	.357	9. Georgetown 18 105 5.83
9.	St. John's	18	130	355	.366	10. DePaul 18 100 5.56
10.	DePaul	18	157	406	.38	
.	IDOUNDING	077	TNCT			REBOUNDING MARGIN
	BOUNDING					## Team G TEAM Avg OPP Avg Margin 1. Butler 18 655 36.4 524 29.1 +7.3
##	Team Seton Hall	G 18	Reb	Avg/G		2. Providence 18 637 35.4 575 31.9 +3.4
1. 2.	Xavier	18	724 706	40.2 39.2		3. Xavier 18 618 34.3 567 31.5 +2.8
3.	Providence	18	670	37.2		4. Villanova 18 618 34.3 578 32.1 +2.2
3. 4.	Creighton	18	639	35.5		Georgetown 18 628 34.9 588 32.7 +2.2
5.	Villanova	18	633	35.2		6. Creighton 18 608 33.8 587 32.6 +1.2
6.	Georgetown	18	620	34.4		7. Seton Hall 18 646 35.9 658 36.6 -0.7
7.	St. John's	18	614	34.1		8. Marquette 18 577 32.1 684 38.0 -5.9
8.	Butler	18	613	34.1		9. DePaul 18 538 29.9 646 35.9 -6.0
9.	DePaul	18	599	33.3		10. St. John's 18 593 32.9 711 39.5 -6.6
10.	Marquette	18	590	32.8		
			TNOT			TURNOVER MARGIN ## Team G TEAM Avg OPP Avg Margin
	BOUNDING					## Team G TEAM Avg OPP Avg Margin 1. Butler 18 188 10.4 241 13.4 +2.94
##		G	Reb	Avg/G		2. Providence 18 226 12.6 260 14.4 +1.89
1. 2.	Villanova DePaul	18 18	583 592	32.4 32.9		3. Villanova 18 219 12.2 245 13.6 +1.44
3.	Butler	18	610	33.9		4. Creighton 18 208 11.6 219 12.2 +0.61
3. 4.	Georgetown	18	615	34.2		5. St. John's 18 282 15.7 290 16.1 +0.44
5.	Marquette	18	632	35.1		6. Xavier 18 234 13.0 236 13.1 +0.11
6.	Xavier	18	636	35.3		7. Seton Hall 18 241 13.4 233 12.9 -0.44
7.	Creighton	18	642	35.7		8. Marquette 18 272 15.1 245 13.6 -1.50 9. Georgetown 18 238 13.2 194 10.8 -2.44
8.	Seton Hall	18	658	36.6		10. DePaul 18 273 15.2 118 12.1 -3.06
9.	Providence	18	696	38.7		10. Del dul 10 270 15.2 210 12.1 5.00
	St. John's	18	744	41.3		ACCICM/MILDNOVED DAMIO
BI	OCKED SHO	TS				ASSIST/TURNOVER RATIO ## Team G Asst Avg Turn Avg Ratio
	Team	G	Blocks	Avg/G		1. Villanova 18 291 16.2 219 12.2 1.33
1.	St. John's	18	92	5.11		2. Xavier 18 301 16.7 234 13.0 1.29
2.	Georgetown	18	85	4.72		3. Providence 18 281 15.6 226 12.6 1.24
3.	Seton Hall	18	84 60	4.67		4. Butler 18 230 12.8 188 10.4 1.22
4. 5.	Marquette Butler	18 18	69 65	3.83 3.61		5. Georgetown 18 279 15.5 238 13.2 1.17
6.	Villanova	18	60	3.33		6. Creighton 18 243 13.5 208 11.6 1.17
7.	Providence	18	58	3.22		7. Seton Hall 18 251 13.9 241 13.4 1.04
8.		18	53	2.94		8. Marquette 18 267 14.8 272 15.1 0.98
9.	DePaul	18	51	2.83		9. St. John's 18 237 13.2 282 15.7 0.84 10. DePaul 18 211 11.7 273 15.2 0.77
10.	Creighton	18	48	2.67		10. DCI ddi 10 Z11 11./ Z/3 13.Z 0.//

ALL GAMES

2015-16 Game Highs



INDIVIDUAL PLAYER GAME HIGHS (ALL GAMES) Points

- 42 BENTIL, Ben (Providence) at Marquette (2/10/16)
- 38 BENTIL, Ben (Providence) vs Butler (03/10/16)
- 35 MARTIN, Kelan (Butler) vs Georgetown (2/2/16)
- 35 HUFF, Cole (Creighton) vs Seton Hall (03/10/16)

Field goals made

- 16 BENTIL, Ben (Providence) vs Butler (03/10/16)
- 13 COPELAND, Isaac (Georgetown) at Marquette (3/1/16)
- 13 JONES, Christian (St. John's) vs Marquette (03/09/16)

Field goal attempts

- 29 BENTIL, Ben (Providence) at Marquette (2/10/16)
- 27 BENTIL, Ben (Providence) at Seton Hall (2/25/16)

Field goal percentage

- 1.000 (8-8) WIDEMAN, Tyler (Butler) vs Citadel (11/14/15)
- 1.000 (8-8) HAMILTON, Tommy (DePaul) vs Norfolk State (11/23/15)
- 1.000 (8-8) GROSELLE, Geoffrey (Creighton) vs Coppin State (12/28/15)
- 1.000 (7-7) WIDEMAN, Tyler (Butler) vs Southern Utah (12/22/15)
- 1.000 (7-7) GROSELLE, Geoffrey (Creighton) vs Wagner (03/19-16)

3-Pt FG made

- 8 ZIERDEN, Isaiah (Creighton) at DePaul (1/17/16)
 - 8 JENKINS, Kris (Villanova) vs DePaul (03/01/16)
 - 7 ARCIDIACONO, Ryan (Villanova) vs Xavier (12/31/15)
 - 7 WHITEHEAD, Isaiah (Seton Hall) vs Butler (02/10/16)
 - 7 HUFF, Cole (Creighton) vs Seton Hall (03/10/16)

3-Pt FG attempts

- 14 MUSSINI, Federico (St. John's) vs NJIT (12/20/15)
- 14 ARCIDIACONO, Ryan (Villanova) vs Xavier (12/31/15)
- 14 JENKINS, Kris (Villanova) vs DePaul (03/01/16)
- 13 DUNHAM, Kellen (Butler) vs Temple (11/20/15)
- 13 BENTIL, Ben (Providence) at Marquette (2/10/16)

3-Pt percentage

- 1.000 (5-5) SIMPSON, Aaron (DePaul) vs Florida State (11/21/15)
- 1.000 (4-4) MVOUIKA, Ron (St. John's) vs UMBC (11/16/15)
- 1.000 (4-4) CHEATHAM, Haanif (Marquette) vs Jackson State (11/29/15)
- 1.000 (4-4) JOHNSON, Jajuan (Marquette) vs Grambling State (12/2/15)
- 1.000 (4-4) THOMAS, Khyri (Creighton) at Loyola-Chicago (12/05/15)
- 1.000 (4-4) RODRIGUEZ, Desi (Seton Hall) at St. John's (02/21/16)
- 1.000 (4-4) CHRABASCZ, Andrew (Butler) vs Virginia (3/19/16)

Free throws made

- 14 ELLENSON, Henry (Marquette) vs Butler (1/30/16)
- 14 BENTIL, Ben (Providence) at Marquette (2/10/16)
- 12 SMITH-RIVERA, D. (Georgetown) vs UNC Wilmington (12/12/15)
- 12 GARRETT, Billy (DePaul) at Georgetown (01/09/16)
- 12 BENTIL, Ben (Providence) vs Seton Hall (1/16/16)
- 12 CARRINGTON, Khadeen (Seton Hall) at Providence (1/16/16)
- 12 MARTIN, Kelan (Butler) vs Georgetown (2/2/16)
- 12 WHITEHEAD, Isaiah (Seton Hall) vs Creighton (03/10/16)

Free throw attempts

- 17 BENTIL, Ben (Providence) at Marquette (2/10/16)
- 16 ELLENSON, Henry (Marquette) vs Butler (1/30/16)
- 16 DUNN, Kris (Providence) vs Georgetown (2/13/16)

Free throw percentage

- 1.000 (12-12) GARRETT, Billy (DePaul) at Georgetown (01/09/16)
- 1.000 (12-12) CARRINGTON, Khadeen (Seton Hall) at Providence (1/16/16)
- 1.000 (10-10) BENTIL, Ben (Providence) vs Marquette (1/5/16)
- 1.000 (10-10) CARRINGTON, Khadeen (Seton Hall) at Georgetown (02/17/16)
- 1.000 (10-10) SMITH-RIVERA, D. (Georgetown) vs Butler (02/27/16)

Rebounds

- 19 FARR, James (Xavier) at Marquette (1/16/16)
- 18 HAYES, Bradley (Georgetown) vs UNC-Ashville (12/19/15)
- 18 OCHEFU, Daniel (Villanova) vs Seton Hall (01/05/16)
- 18 ELLENSON, Henry (Marquette) at St. John's (1/24/16)

Assists

- 14 DUNN, Kris (Providence) vs Hartford (12/2/15)
- 14 WATSON Jr., Mo (Creighton) at Seton Hall (01/09/16)
- 14 DUNN, Kris (Providence) at Villanova (01/24/16)
- 12 DAVIS, Myles (Xavier) vs Providence (02/17/16)

Steals

- 8 DUNN, Kris (Providence) vs Harvard (11/14/15)
- 7 DUNN, Kris (Providence) vs NJIT (11/23/15)
- 7 DUNN, Kris (Providence) vs Xavier (1/26/16)
- 7 WIDEMAN, Tyler (Butler) at Georgetown (02/27/16)

Blocked shots

- 7 YAKWE, Kassoum (St. John's) vs Marquette (1/24/16)
- 6 SIMA, Yankuba (St. John's) vs Rutgers (11/19/15)
- 6 FISCHER, Luke (Marquette) vs Jackson State (11/29/15)
- 6 YAKWE, Kassoum (St. John's) at Marquette (1/9/16)
- 6 ELLENSON, Henry (Marquette) vs Butler (1/30/16)

Turnovers

- 8 WHITEHEAD, Isaiah (Seton Hall) vs Xavier (02/28/16)
- 8 DAVIS, Myles (Xavier) vs Seton Hall (3/11/16)
- 8 WHITEHEAD, Isaiah (Seton Hall) vs Villanova (3/12/16)

TEAM GAME HIGHS (ALL GAMES)

Points

- 144 Butler vs Citadel (11/14/15)
- 105 Creighton vs North Texas (12/21/15)

Margin

- 73 (144-71) Butler vs Citadel (11/14/15)
- 46 (95-49) Marquette vs Grambling State (12/2/15)

Field goals made

- 56 Butler vs Citadel (11/14/15)
- 40 Marquette vs Maine (12/5/15)

Field goal attempts

- 88 Butler vs Citadel (11/14/15)
- 83 Xavier vs Seton Hall (3/11/16)

Field goal percentage

- .714 (35-49) Villanova vs Oklahoma (4/2/16)
- .680 (34-50) Villanova at Creighton (01-02-16)

3-Pt FG made

- 16 Villanova vs Creighton (02/03/16)
- 15 Creighton vs UTSA (11-17-15)

3-Pt FG attempts

- 37 Georgetown vs Xavier (02/20/16)
- 36 Villanova vs Fairleigh Dickinson (11/13/15)

3-Pt percentage

- .667 (10-15) Villanova vs Miami (3/24/16)
- .650 (13-20) Xavier vs Marquette (02/06/16)

conference games only 2015-16 Game Highs

Free throws made

- 38 Marquette vs St. John's (03/09/16)
- 31 Butler vs Georgetown (2/2/16)

Free throw attempts

- 44 Butler at Georgetown (02/27/16)
- 43 Seton Hall vs Dartmouth (11/13/15)
- 43 Marquette vs St. John's (03/09/16)

Free throw percentage

- 1.000 (12-12) Creighton at Providence (3/2/16)
- 1.000 (11-11) Villanova at Providence (2/6/16)
- 1.000 (7-7) Villanova vs La Salle (12/13/15)
- 1.000 (4-4) Xavier vs Weber State (3/18/16)

Rebounds

- 63 Butler vs Citadel (11/14/15)
- 56 Seton Hall vs St. John's (1/27/16)

Assists

- 30 Marquette vs Grambling State (12/2/15)
- 28 Providence at Massachusetts (12/21/15)
- 28 Creighton vs Coppin State (12/28/15)

Steals

- 15 Butler vs Citadel (11/14/15)
- 15 Xavier at Seton Hall (02/28/16)
- 14 Providence vs Harvard (11/14/15)
- 14 Marquette vs Chicago State (12/21/15)
- 14 Butler at St. John's (2/6/16)
- 14 Xavier vs Seton Hall (3/11/16)

Blocked shots

- 12 St. John's vs St. Francis (12/6/15)
- 12 St. John's vs Niagara (12/9/15)
- 12 Marquette vs Butler (1/30/16)

Turnovers

- 25 Seton Hall vs Xavier (3/11/16)
- 23 Seton Hall vs Wagner (11/15/15)
- 23 Georgetown vs Butler (02/27/16)

Fouls

- 32 Georgetown vs Butler (02/27/16)
- 31 Creighton vs UMASS (11/25/15)
- 31 St. John's vs Marquette (03/09/16)

INDIVIDUAL PLAYER GAME HIGHS

(CONFERENCE GAMES ONLY)

Points

- 42 BENTIL, Ben (Providence) at Marquette (2/10/16)
- 35 MARTIN, Kelan (Butler) vs Georgetown (2/2/16)

Field goals made

- 13 COPELAND, Isaac (Georgetown) at Marquette (3/1/16)
- 12 HENRY, Myke (DePaul) vs Providence (2/2/16)

Field goal attempts

- 29 BENTIL, Ben (Providence) at Marquette (2/10/16)
- 27 BENTIL, Ben (Providence) at Seton Hall (2/25/16)

Field goal percentage

- 1.000 (6-6) HART, Josh (Villanova) vs Xavier (12/31/15)
- 1.000 (6-6) HANSON, Zach (Creighton) at Georgetown (01/26/16)
- .900 (9-10) GROSELLE, Geoffrey (Creighton) at St. John's (12/31/15)
- .900 (9-10) OCHEFU, Daniel (Villanova) at Creighton (01/02/16)
- .900 (9-10) REYNOLDS, Darryl (Villanova) at Providence (2/6/16)

3-Pt FG made

- 8 ZIERDEN, Isaiah (Creighton) at DePaul (1/17/16)
- 8 JENKINS, Kris (Villanova) vs DePaul (03/01/16)
- 7 ARCIDIACONO, Ryan (Villanova) vs Xavier (12/31/15)
- 7 WHITEHEAD, Isaiah (Seton Hall) vs Butler (02/10/16)

3-Pt FG attempts

- 14 ARCIDIACONO, Ryan (Villanova) vs Xavier (12/31/15)
- 14 JENKINS, Kris (Villanova) vs DePaul (03/01/16)
- 13 BENTIL, Ben (Providence) at Marquette (2/10/16)

3-Pt percentage

1.000 (4-4) RODRIGUEZ, Desi (Seton Hall) at St. John's (02/21/16)

Free throws made

- 14 ELLENSON, Henry (Marquette) vs Butler (1/30/16)
- 14 BENTIL, Ben (Providence) at Marquette (2/10/16)
- 12 GARRETT, Billy (DePaul) at Georgetown (01/09/16)
- 12 BENTIL, Ben (Providence) vs Seton Hall (1/16/16)
- 12 CARRINGTON, Khadeen (Seton Hall) at Providence (1/16/16)
- 12 MARTIN, Kelan (Butler) vs Georgetown (2/2/16)

Free throw attempts

- 17 BENTIL, Ben (Providence) at Marquette (2/10/16)
- 16 ELLENSON, Henry (Marquette) vs Butler (1/30/16)
- 16 DUNN, Kris (Providence) vs Georgetown (2/13/16)

Free throw percentage

- 1.000 (12-12) GARRETT, Billy (DePaul) at Georgetown (01/09/16)
- 1.000 (12-12) CARRINGTON, Khadeen (Seton Hall) at Providence (1/16/16)
- 1.000 (10-10) BENTIL, Ben (Providence) vs Marquette (1/5/16)
- 1.000 (10-10) CARRINGTON, Khadeen (Seton Hall) at Georgetown (02/17/16)
- 1.000 (10-10) SMITH-RIVERA, D. (Georgetown) vs Butler (02/27/16)

Rebounds

- 19 FARR, James (Xavier) at Marquette (1/16/16)
- 18 OCHEFU, Daniel (Villanova) vs Seton Hall (01/05/16)
- 18 ELLENSON, Henry (Marquette) at St. John's (1/24/16)

Assists

- 14 WATSON Jr., Mo (Creighton) at Seton Hall (01/09/16)
- 14 DUNN, Kris (Providence) at Villanova (01/24/16)
- 12 DAVIS, Myles (Xavier) vs Providence (02/17/16)

Steals

- 7 DUNN, Kris (Providence) vs Xavier (1/26/16)
- 7 WIDEMAN, Tyler (Butler) at Georgetown (02/27/16)
- 6 WHITEHEAD, Isaiah (Seton Hall) at St. John's (02/21/16)

Blocked shots

- 7 YAKWE, Kassoum (St. John's) vs Marquette (1/24/16)
- 6 YAKWE, Kassoum (St. John's) at Marquette (1/9/16)
- 6 ELLENSON, Henry (Marquette) vs Butler (1/30/16)

Turnovers

- 8 WHITEHEAD, Isaiah (Seton Hall) vs Xavier (02/28/16)
- 7 DUNN, Kris (Providence) vs Marquette (1/5/16)
- 7 BULLOCK, Rodney (Providence) at Georgetown (01/30/16)
- 7 WILSON, Duane (Marquette) at Xavier (02/06/16)
- 7 BRUNSON, Jalen (Villanova) vs St. John's (02/13/16) 7 DUNN, Kris (Providence) at Xavier (02/17/16)
- 7 WATSON Jr., Mo (Creighton) vs Marquette (02/24/16)

ALL GAMES

2015-16 Team Highs & Opponent Game Lows



TEAM GAME HIGHS

(CONFERENCE GAMES ONLY)

Points

- 100 Creighton vs St. John's (02/28/16)
- 98 Xavier vs Creighton (03/05/16)

Margin

- 41 (100-59) Creighton vs St. John's (02/28/16)
- 33 (89-56) Butler at St. John's (2/6/16)

Field goals made

- 36 Villanova vs Xavier (12/31/15)
- 35 Creighton vs St. John's (02/28/16)
- 35 Georgetown at Marquette (3/1/16)

Field goal attempts

- 78 Marquette vs Providence (2/10/16)
- 77 Xavier at Seton Hall (02/28/16)

Field goal percentage

- .680 (34-50) Villanova at Creighton (01/02/16)
- .632 (36-57) Villanova vs Xavier (12/31/15)

3-Pt FG made

- 16 Villanova vs Creighton (02/03/16)
- 14 Villanova vs DePaul (03/01/16)

3-Pt FG attempts

- 37 Georgetown vs Xavier (02/20/16)
- 35 Providence at Xavier (02/17/16)

3-Pt percentage

- .650 (13-20) Xavier vs Marquette (02/06/16)
- .588 (10-17) Marquette vs Butler (1/30/16)

Free throws made

- 31 Butler vs Georgetown (2/2/16)
- 29 Xavier at Georgetown (02/20/16)

Free throw attempts

- 44 Butler at Georgetown (02/27/16)
- 40 Xavier vs St. John's (02/03/16)

Free throw percentage

- 1.000 (12-12) Creighton at Providence (3/2/16)
- 1.000 (11-11) Villanova at Providence (2/6/16)
- .957 (22-23) Georgetown vs Marquette (01/02/16)

Rebounds

- 56 Seton Hall vs St. John's (1/27/16)
- 50 Seton Hall at Providence (1/16/16)

Assists

- 26 Providence at Marguette (2/10/16)
- 25 Villanova vs Xavier (12/31/15)
- 25 Providence at St. John's (3/5/16)

Steals

- 15 Xavier at Seton Hall (02/28/16)
- 14 Butler at St. John's (2/6/16)

Blocked shots

- 12 Marquette vs Butler (1/30/16)
- 10 Xavier vs Butler (01/02/16)
- 10 Butler vs Georgetown (2/2/16)
- 10 St. John's vs Seton Hall (02/21/16)
- 10 Georgetown at Butler (03/03/15)

Turnovers

- 23 Georgetown vs Butler (02/27/16)
- 22 Marquette at St. John's (1/24/16)

Fouls

- 32 Georgetown vs Butler (02/27/16)
- 30 Georgetown at Seton Hall (02/06/16)

OPPONENT GAME LOWS

(ALL GAMES)

Points

- 44 St. John's vs Niagara (12/9/15)
- 45 Villanova vs Stanford (11/26/15)

Field goals made

- 13 Villanova vs Stanford (11/26/15)
- 14 St. John's vs Niagara (12/9/15)

Field goal attempts

- 42 DePaul at Marquette (1/20/16)
- 43 Providence vs Marquette (1/5/16)

Field goal percentage

- .250 (14-56) St. John's vs Niagara (12/9/15)
- .258 (17-66) Providence at Creighton (01/12/16)

3-Pt FG made

- 1 Seton Hall at Marguette (12/30/15)
- 1 Creighton vs Xavier (02/09/16)

3-Pt FG attempts

7 St. John's vs Marquette (1/24/16)

3-Pt percentage

- .048 (1-21) Creighton vs Xavier (02/09/16)
- .091 (1-11) Seton Hall at Marguette (12/30/15)
- .133 (2-15) Butler vs Missouri State (11/19/15)

Free throws made

- 1 Marquette at Wisconsin (12/12/15)
- 3 Villanova vs Akron (11/22/15)
- 3 Creighton vs Western Illinois (11/28/15)
- 3 Creighton vs Georgetown (01/05/16)
- 3 Butler vs Providence (03/10/16)

Free throw attempts

- 4 Marguette at Wisconsin (12/12/15)
- 6 Providence vs Illinois (11/18/15)
- 6 Creighton vs Western Illinois (11/28/15)

Free throw percentage

- .250 (1-4) Marquette at Wisconsin (12/12/15)
- .300 (3-10) Villanova vs Akron (11/22/15)
- .333 (5-15) Georgetown vs Bryant (11/28/15)

Rebounds

- 17 Villanova vs Miami (3/24/16)
- 20 Creighton vs Coppin State (12/28/15)
- 21 Creighton vs St. John's (02/28/16)

Assists

- 4 Creighton vs UMASS (11-25-15)
- 4 Villanova vs Stanford (11/26/15)
- 5 Butler vs Missouri State (11/19/15)

2015-16 Opponent Game Lows

Steals

- 1 Butler vs Missouri State (11/19/15)
- 1 Butler vs Temple (11/20/15)
- 1 DePaul vs Northwestern (12/19/15)
- 1 Villanova at Butler (1/10/16)
- 1 Seton Hall vs Villanova (01/20/16)
- 1 Butler vs Creighton (2/16/16)
- 1 Villanova vs Georgetown (03/10/16)
- 1 Villanova vs Providence (3/11/16)

Blocked shots

0 Several

Turnovers

- 5 DePaul vs Northwestern (12/19/15)
- 5 Georgetown at Xavier (01/19/16)
- 5 DePaul at Villanova (03/01/16)

Fouls

- 9 Villanova vs La Salle (12/13/15)
- 10 Georgetown at Creighton (01/05/16)
- 11 Seton Hall vs Saint Peter's (12/13/15)
- 11 Creighton at Providence (3/2/16)

OPPONENT GAME LOWS

(CONFERENCE GAMES ONLY)

Points

- 48 Providence at Creighton (01/12/16)
- 50 Creighton vs Providence (01/12/16)
- 50 Villanova at Georgetown (01/16/16)

Field goals made

- 15 Butler at St. John's (2/6/16)
- 16 Creighton vs Providence (01/12/16)

Field goal attempts

- 42 DePaul at Marquette (1/20/16)
- 43 Providence vs Marquette (1/5/16)

Field goal percentage

- .258 (17-66) Providence at Creighton (01/12/16) .284 (19-67) Seton Hall vs Providence (2/25/16)
- .292 (21-72) Seton Hall vs St. John's (1/27/16)

3-Pt FG made

- 1 Seton Hall at Marquette (12/30/15)
- 1 Creighton vs Xavier (02/09/16)
- 2 Providence vs St. John's (1/2/16)
- 2 Providence vs Marquette (1/5/16)
- 2 St. John's vs Marquette (1/24/16)

3-Pt FG attempts

- 7 St. John's vs Marquette (1/24/16)
- 9 Georgetown at DePaul (12/30/15)

3-Pt percentage

- .048 (1-21) Creighton vs Xavier (02/09/16)
- .091 (1-11) Seton Hall at Marquette (12/30/15)

Free throws made

- 3 Creighton vs Georgetown (01/05/16)
- 5 Xavier at Butler (2/13/16)
- 5 Villanova vs St. John's (02/13/16)

Free throw attempts

- 7 Creighton vs Georgetown (01/05/16)
- 8 Xavier at Butler (2/13/16)
- 9 Villanova vs St. John's (02/13/16)

Free throw percentage

.417 (10-24) Seton Hall at St. John's (02/21/16) .429 (3-7) Creighton vs Georgetown (01/05/16)

Rebounds

- 21 Creighton vs St. John's (02/28/16)
- 23 DePaul vs Creighton (1/17/16)

Assists

- 6 Providence vs St. John's (1/2/16)
- 6 Villanova at Butler (1/10/16)
- 6 Villanova at Georgetown (01/16/16)
- 6 St. John's vs Marquette (1/24/16)

Steals

- 1 Villanova at Butler (1/10/16)
- 1 Seton Hall vs Villanova (01/20/16)
- 1 Butler vs Creighton (2/16/16)

Blocked shots

0 Several

Turnovers

- 5 Georgetown at Xavier (01/19/16)
- 5 DePaul at Villanova (03/01/16)
- 6 Providence at Butler (12/31/15)
- 6 Villanova at Seton Hall (01/20/16)
- 6 Creighton at Butler (2/16/16)

Fouls

- 10 Georgetown at Creighton (01/05/16)
- 11 Creighton at Providence (3/2/16)
- 13 Georgetown vs Villanova (01/16/16)
- 13 Villanova vs Providence (01/24/16)
- 13 Creighton at Villanova (02/03/16)
- 13 Providence vs Villanova (2/6/16)
- 13 Creighton at Marquette (2/13/16)

BIG EAST in the Polls



ASSOCIATED PRESS POLL

FINAL (MARCH 14)							
##	School	Record	Pts				
1	Kansas (63)	30-4	1,623				
2	Michigan State (2)	29-5	1,552				
3	North Carolina	28-6	1,488				
4	Virginia	26-7	1,384				
5	Oregon	28-6	1,371				
6	Villanova	29-5	1,283				
7	Oklahoma	25-7	1,215				
8	West Virginia	26-8	1,193				
9	Xavier	27-5	1,127				
10	Miami	25-7	920				
	Kentucky	26-8	920				
12	Purdue	26-8	873				
13	Utah	26-8	870				
14	Indiana	25-7	828				
15	Texas A&M	26-8	682				
16	Louisville	23-8	585				
17	Arizona	25-8	559				
18	Maryland	25-8	489				
19	Duke	23-10	383				
20	Seton Hall	25-8	374				
21	,	22-11	347				
22	Iowa State	21-11	317				
23	California	23-10	270				
24	SMU	25-5	84				
25	Iowa	21-10	82				

Others receiving votes: Texas 69, Notre Dame 61, Saint Joseph's 60, Connecticut 34, Stephen F. Austin 12, Dayton 11, Wisconsin 9, Wichita St 9, Gonzaga 8, Arkansas-Little Rock 5, Providence 4, Valparaiso 3, Butler 3, Cincinnati 3, Yale 3, Monmouth 3, Saint Mary's 3, Stony Brook 2, Michigan 2, Akron 1, Northern Iowa 1

USA TODAY POLL

	AL (APRIL 5)		
##	School	Record	Pts
1	Villanova (30)	35-5	750
2	North Carolina	33-7	720
3	Kansas	33-5	657
4	Oklahoma	29-8	643
5	Virginia	29-8	631
6	Oregon	31-7	596
7	Michigan State	29-6	488
8	Miami	27-8	480
9	Indiana	27-8	456
10	Syracuse	23-14	446
11	Xavier	28-6	361
12	Texas A&M	28-9	358
	Maryland	27-9	358
14		26-9	331
15	Iowa State	23-12	315
16	Kentucky	27-9	297
17	Notre Dame	24-12	285
18		25-11	263
19	Purdue	26-9	184
20	Utah	27-9	170
21	Gonzaga	28-8	157
22	Arizona	25-9	154
	Wisconsin	22-13	149
	Baylor	22-12	105
25	lowa	22-11	82

Others receiving votes: Wichita St 67, Saint Joseph's 48, California 40, Seton Hall 36, Providence 33, Texas 27, Northern Iowa 18, Connecticut 14, George Washington 6, Butler 6, Stephen F. Austin 6, VCU 4, Cincinnati 3, Valparaiso 2, Saint Mary's 1, Arkansas-Little Rock 1, Hawaii 1, Yale 1

••••••

WEEK-BY-WEEK IN THE NATIONAL POLLS


Week	BU	CU	DPU	GU	MU	PC	STJ	SHU	VU	XU
Preseason	24/22	-/-	-/-	rv/rv	-/-	rv/rv	-/-	-/-	11/9	rv/rv
Nov. 16	22/20	-/-	-/-	-/rv	-/-	rv/rv	-/-	-/-	11/T8	rv/rv
Nov. 23	rv/rv	-/-	-/-	rv/-	-/-	rv/	-/-	-/-	8/9	23/rv
Nov. 30	rv/25	-/-	-/-	rv/-	-/-	23/24	-/-	-/-	8/7	12/18
Dec. 7	18/21	-/-	-/-	rv/rv	-/-	15/18	-/-	-/-	9/6	12/13
Dec. 14	17/18	-/-	-/-	rv/rv	-/-	14/T14	-/-	-/-	12/13	10/10
Dec. 21	9/12	-/-	-/-	-/-	-/-	10/14	-/-	-/-	17/17	6/6
Dec. 28	9/10	-/-	-/-	-/-	-/-	12/13	-/-	-/-	16/16	6/6
Jan. 4	18/19	-/-	-/-	-/-	-/-	8/9	-/-	rv/-	11/13	10/12
Jan. 11	23/23	-/-	-/-	-/-	-/-	12/12	-/-	-/-	6/7	7/8
Jan. 18	18/24	-/-	-/-	-/-	-/-	16/17	-/-	-/rv	4/4	5/6
Jan. 25	rv/rv	-/-	-/-	-/-	-/-	10/10	-/-	-/-	6/6	7/8
Feb. 1	-/rv	-/-	-/-	-/-	-/-	11/11	-/-	rv/-	3/4	6/5
Feb. 8	-/-	-/-	-/-	-/-	-/-	20/T17	-/-	rv/rv	1/1	5/4
Feb. 15	-/-	-/-	-/-	-/-	-/-	23/20	-/-	-/rv	1/1	T8/7
Feb. 22	-/-	-/-	-/-	-/-	-/-	rv/24	-/-	-/rv	1/1	5/5
Feb. 29	-/-	-/-	-/-	-/-	-/-	-/rv	-/-	rv/rv	3/2	5/5
March 7	rv/rv	-/-	-/-	-/-	-/-	rv/rv	-/-	rv/rv	3/2	5/5
March 14	rv/rv	-/-	-/-	-/-	-/-	rv/rv	-/-	20/21	6/6	9/9
April 5	/rv	/-	/-	/-	/-	/rv	/-	/rv	/1	/11

2015-16 BIG EAST PRESEASON POLL

##	School	Record
1.	Villanova (9)	81
2.	Georgetown (1)	70
3.	Butler	67
4.	Xavier	55
5.	Providence	45
6.	Marquette	44
7.	Seton Hall	27
8.	DePaul	25
9.	Creighton	23
	St. John's	13
(Firs	st-place votes in pa	arentheses)

BIG EAST VS. THE CONFERENCES

VO. IIII COMI	TILLIA
Conference	Rec ord
America East	3-0
American	5-1
ACC	
7-6	
Atlantic Sun	2-1
Atlantic 10	7-2
Big Sky	2-0
Big South	2-2
Big Ten	11-8
Big 12	3-2
Big West	0-1
CAA	2-0
Conference USA	4-0
Horizon	3-0
lvy	5-0
MAAC	3-1
Mid-American	3-0
MEAC	3-0
Missouri Valley	6-1
Mountain West	1-0
Northeast	6-0
Ohio Valley	1-1
Pac-12	5-2
Patriot	0-0
SEC	8-3
Southern	3-0
Southland	0-1
SWAC	3-0
Summit	4-0
Sun Belt	1-1
West Coast	0-2
WAC	2-0
Independents	0-0
Non-Division I	1-0



Single-Game, Single-Season Records



POINTS

Individual

Game: 52, Marshon Brooks (PC) vs. Notre Dame, 2-23-11 Freshman Game: 41, Marco Lokar (SHU) vs. Pittsburgh, 2-20-90

Season: 498, Doug McDermott (CU), 2013-14 Freshman Season: 357, Allen Iverson (GU), 1994-95

Team

1st Half: 62, Providence at St. John's, 2-29-04
2nd Half: 67, Pittsburgh vs. Providence, 2-10-90
Game: 117, Pittsburgh vs. Providence, 2-10-90
Season: 1,489, Connecticut, 1994-95

Fewest 2nd Half: 13, Pittsburgh vs. Georgetown, 2-18-87
Fewest Game: 1,489, Connecticut, 1994-95
11, Providence at Connecticut, 2-5-02
13, Pittsburgh vs. Georgetown, 2-18-87
36, Boston College vs. Georgetown, 1-27-88

Fewest Combined: 85 (45-40), Boston College vs. Providence, 2-26-00 Most Combined: 227 (116-111), Georgetown vs. Notre Dame, 2-9-02

SCORING AVERAGE

Individual

Season: 27.8, Troy Bell (BC), 2002-03 Freshman Season: 21.4, Carmelo Anthony (SU), 2002-03

Team

Season: 83.6, Providence, 1989-90 Lowest Season: 54.6, USF, 2012-13

SCORING MARGIN

Team

Game: +48 (107-59), Syracuse def. DePaul, 3-5-11

Season: +13.9, Georgetown, 1984-85

DEFENSIVE AVERAGE

Team

Season: 56.9, USF, 2011-12 57.8, Georgetown, 2006-07

REBOUNDS

Individual

Game: 26, Michael Smith (PC) vs. Syracuse, 1-25-94
Freshman Game: 20, Danya Abrams (BC) vs. Providence, 1-22-94
Season: 231, Luke Harangody (ND), 2008-09

Freshman Season: 231, Luke Harangody (ND), 2008-05

Team

Game: 64, St. John's at Seton Hall, 2-26-97

62, Georgetown vs. Seton Hall, 1-8-00 60, Connecticut at Seton Hall, 2-11-06 60, Syracuse at Georgetown, 3-1-03 59, Connecticut vs. Notre Dame, 2-21-04 59, Seton Hall vs. Rutgers, 2-7-96

59, Boston College vs. West Virginia, 2-3-96 59, Pittsburgh vs. West Virginia, 1-6-96 59, Villanova vs. St. John's, 2-18-86

Season: 810, Georgetown, 1996-97

REBOUND AVERAGE

Individual

Season: 14.0, Jerome Lane (Pitt), 1986-87 Freshman Season: 12.8, Luke Harangody (ND), 2008-09

10.7, Angel Delgado (SHU), 2014-15

Team

Season: 45.0, Georgetown, 1996-97

REBOUND MARGIN

Team

Game: +31 (55-24), Providence vs. Connecticut, 1-31-13 +31 (64-33), St. John's at Seton Hall, 2-26-97 +30 (51-21), Boston College at Seton Hall, 1-4-97 +29 (51-22), Connecticut vs. Seton Hall 1-13-98 +29 (58-29), St. John's vs. Villanova, 1-25-98 +28 (60-32), Connecticut at Seton Hall, 2-11-06 +28 (39-11), Georgetown at Seton Hall, 1-19-07 +26 (47-21), Creighton vs. St. John's, 2-28-16 +26 (53-27), Villanova at Providence, 1-20-00 +25 (49-24), Louisville vs. USF, 1-12-13 +25 (59-34), Georgetown vs. Rutgers, 2-26-97 +25 (47-22), Georgetown vs. Syracuse, 1-28-02

+25 (48-23), Pittsburgh vs. Georgetown, 1-3-09 Season: +10.4 (39.6-29.2), Pittsburgh, 2008-09

+25 (43-18), Pittsburgh vs. Syracuse, 1-22-02

ASSISTS

Individual

Game: 22, Sherman Douglas (SU) vs. Providence, 1-28-89 Freshman Game: 18, Dwayne Washington (SU) vs. St. John's, 2-27-84

Season: 150, Mark Jackson (SJU), 1985-86 Freshman Season: 135, Omar Cook (SJU), 2000-01

Team

Game: 37, Syracuse vs. Providence, 1-22-86

Season: 340, Syracuse, 1995-96

ASSIST AVERAGE

Individual

Season: 9.4, Mark Jackson (SJU), 1985-86 Freshman Season: 8.4, Omar Cook (SJU), 2000-01

Team Season:

20.3, Syracuse, 1985-86

STEALS Individual

Game: 11, John Linehan (PC) vs. Rutgers, 1-22-02
Freshman Game: 9, John Linehan (PC) vs. Pittsburgh, 1-10-98

9, Kevin Braswell (GU) at Notre Dame, 2-10-99

Season: 77, John Linehan (PC), 2001-02 Freshman Season: 64, Allen Iverson (GU), 1994-95

Team Game:

24, Georgetown at Notre Dame, 2-10-99

21, Villanova vs. Miami, 1-25-95 21, Georgetown vs. Seton Hall, 2-26-83

Season: 201, Georgetown, 1995-96

STEAL AVERAGE

Individual

Season: 3.7, Allen Iverson (GU), 1995-96

3.7, Nadav Henefeld (UConn), 1989-90

Freshman Season: 3.7, Nadav Henefeld (UConn), 1989-90

Team

Season: 12.4, Connecticut, 1989-90

BLOCKED SHOTS

Individual

Game: 12, Dikembe Mutombo (GU) vs. St. John's, 1-23-89 Freshman Game: 12, Dikembe Mutombo (GU) vs. St. John's, 1-23-89

Season: 93, Alonzo Mourning (GU), 1991-92 Freshman Season: 71, Alonzo Mourning (GU), 1988-89

Team

Game: 19, Connecticut vs. Notre Dame, 2-21-06

18, Cincinnati at Marquette, 1-7-06

Season: 165, Connecticut, 2007-08

159, Connecticut, 2005-06

Single-Game, Single-Season Records

TURNOVERS

Individual

Game: 12, Vonteego Cummings, Pitt vs. PC, 1-10-98 Season: 91, Vonteego Cummings (Pitt), 1997-98

Team

Game: 35, Pittsburgh vs. Georgetown, 1-3-95
Fewest, Game: 1, Louisville vs. Georgetown, 2-7-07
Season: 362, Pittsburgh, 1994-95

FIELD GOALS MADE

Individual

Game: 20 (of 28), Marshon Brooks (PC) vs. Notre Dame, 2-23-11

18 (of 25), Steve Rich (UM) vs. St. John's, 2-20-96
17 (of 25), Doug McDermott (CU) vs. Providence, 3-8-14
16 (of 28), Luke Harangody (ND) vs. Louisville, 2-28-08
16 (of 27), Darius Rice (UM) vs. Connecticut, 1-20-03
16 (of 26), Marcus Hatten (SJU) vs. Rutgers, 3-6-03
16 (of 23), Kerry Kittles (VU) vs. Boston College, 2-28-95
16 (of 31), Eric Murdock (PC) vs. Pittsburgh, 1-23-91
16 (of 23), Isaac Hawkins, (Pitt) vs. Syracuse, 2-26-98
16 (of 23), Mark Bryant (SHU) vs. Villanova, 2-27-88
16 (of 23), Ryan Gomes (PC) vs. West Virginia, 2-9-05

Freshman Game: 14 (of 20), Ryan Gomes (PC) vs. Miami, 1-19-02

Season: 180, Doug McDermott (CU), 2013-14 Freshman Season: 124 (of 320), Allen Iverson (GU), 1994-95

Team

Game: 47 (of 82), Georgetown vs. Seton Hall, 2-6-82 Season: 542 (of 1,149), Connecticut, 1994-95

FIELD GOALS ATTEMPTED

Individual

Game: 33 (14 made), Jeremy Hazell vs. West Virginia, 2-11-10
Freshman Game: 29 (12 made), Carmelo Anthony (SU) vs. Georgetown, 3-1-03

Season: 396 (142 made), Victor Page (GU), 1996-97 Freshman Season: 320 (124 made), Allen Iverson (GU), 1994-95

Team

Game: 96 (40 made), Georgetown vs. Notre Dame, 2-9-02 Season: 1,209 (534 made) West Virginia, 1997-98

FIELD GOAL PERCENTAGE

Individual: (minimum 10 attempts)

Game: 1.000 (11-11), Hakim Warrick (SU) vs. Miami, 2-14-04

1.000 (11-11), Rob Hodgson (RU) vs. West Virginia, 1-31-99 1.000 (11-11), Brian Shorter (Pitt) vs. Providence, 2-10-90 1.000 (10-10), Sherman Douglas (SU) vs. Villanova, 2-16-87 1.000 (10-10), Patrick Ewing (GU) vs. Boston College, 2-25-84

1.000 (10-10), Wesley Matthews (MU) at Rutgers, 1-7-09

Freshman Game (minimum 8 attempts):

1.000 (8-8), Derrick Coleman (SU) vs. Boston College, 1-13-87 1.000 (8-8), Dwayne McClain (VU) vs. St. John's, 1-11-82

Season: .683 (86-126), David Padgett (UofL), 2007-08 .676 (92-136), Arinze Onuaku (SU), 2009-10

.676 (92-136), Arinze Onuaku (SU), 2009-10 .676 (140-207), Michael Bradley (VU), 2000-01 .661 (37-56), Roosevelt Bouie (SU), 1979-80

Freshman Season: .613 (73-119), Samardo Samuels (UofL), 2008-09

Team

Game: .714 (45-63), Syracuse vs. DePaul, 3-5-11

.714 (25-35), Boston College vs. Georgetown, 2-17-82

Season: .547 (181-331), Connecticut, 1979-80

.540 (504-934), Syracuse, 1983-84

THREE-POINT FIELD GOALS MADE Individual

Game: 10 (of 17), Donta Wade (PC), at Notre Dame, 2-23-00 Freshman Game: 9 (of 12), Shaheen Holloway (SHU) vs. Boston College,

1-4-97

Season: 70 (of 148), Steve Novak (MU), 2005-06 Freshman Season: 59 (of 143), Steve Edwards (UM), 1992-93

Team

Game: 21 (of 35), Creighton vs. Villanova, 1-20-14

20 (of 32), Notre Dame vs. Villanova, 2-28-11 20 (of 38), West Virginia vs. Marquette, 1-14-06 17 (of 34), Notre Dame at Louisville, 2-4-06 17 (of 37), Notre Dame at St. John's, 3-6-04

Season: 173 (of 424), Creighton, 2013-14

THREE-POINT FIELD GOALS ATTEMPTED Individual

Game: 20, Elijah Ingram (SJU), at Syracuse, 2-18-03 Freshman Game: 20, Elijah Ingram (SJU), at Syracuse, 2-18-03 Season: 167, Jeremy Hazell (SHU), 2009-10

Freshman Season: 143, Shaheen Holloway (SHU), 1996-97 143, Steve Edwards (UM), 1992-93

Team

Game: 41, St. John's at Syracuse, 2-18-03 41, West Virginia at Providence 2-20-07

Season: 474, West Virginia, 2005-06

THREE-POINT FIELD GOAL PERCENTAGE Individual

Game (minimum 5 attempts):

1.000 (7-7), Kellen Dunham (BU) vs. Seton Hall, 3-8-14 1.000 (7-7), Jerel McNeal (MU) vs. Cincinnati, 1-4-09 1.000 (7-7), Da'Sean Butler (WVU) at St. John's, 2-6-10 1.000 (6-6), Omar Cook (SJU) vs. Virginia Tech, 1-3-01 1.000 (6-6), Rob Hodgson (RU) vs. West Virginia, 1-3199 1.000 (6-6), Sean Miller (Pitt) vs. Seton Hall, 2-12-91 1.000 (6-6), David Cubillan (MU) vs. Georgetown, 1-6-10

1.000 (6-6), Maurice Acker (MU) vs. Providence, 1-17-10

Freshman Game (minimum 4 attempts):

1.000 (6-6), Omar Cook (SJU) vs. Virginia Tech, 1-3-01 1.000 (5-5), Dominique Jones (USF) vs. Rutgers, 1-2-08 1.000 (5-5), Quincy Douby (RU) vs. St. John's, 1-24-04 1.000 (4-4), Jaren Sina (SHU) at DePaul, 2-25-14 1.000 (4-4), Eric Myles (GU) vs. Seton Hall, 1-10-95

Season: .524 (33-63), Garrick Thomas (Pitt), 1995-96 Freshman Season: .430 (43-100), Scottie Reynolds (VU), 2006-07

Team

Game (minimum 6 attempts):

.857 (6-7), Connecticut at Villanova, 2-2-00 Providence vs. Seton Hall, 1-15-90 Georgetown vs. Pittsburgh, 1-10-87

.833 (5-6), Connecticut at Rutgers, 2-28-00 Pittsburgh vs. Providence, 2-10-90 Syracuse vs. Boston College, 1-18-88 Seton Hall vs. Pittsburgh, 1-14-87

Season: .470 (87-185), Boston College, 1987-88

Single-Game, Single-Season Records



FREE THROWS MADE

444	u	LV	ж.	u	ual	

Game: 21 (of 25), Marcus Hatten (SJU) vs. Connecticut, 2-9-02

20 (of 20), Donyell Marshall (UConn) vs. St. John's, 1-15-94

19 (of 22), Deonta Vaughn (UC) vs. Notre Dame, 18 (of 22), Allen Griffin (SU) at St. John's, 3-4-01

18 (of 26), Alonzo Mourning (GU) vs. Boston College, 2-2-92

18 (of 20), Eric Murdock (PC) vs. Villanova, 3-2-91

18 (of 21), Charles Smith (Pitt) vs. Boston College, 1-21-85

Freshman Game: $\,$ 18 (of 21), Charles Smith (Pitt) vs. Boston College, 1-21-85

Season: 156, Alonzo Mourning (GU), 1991-92 Freshman Season: 96 (of 109), Troy Bell (BC), 1999-00

Team

Game: 43 (of 49), Villanova vs. Providence, 1-6-90

Season: 416 (of 560), Seton Hall, 1991-92

FREE THROWS ATTEMPTED

Individual

Game: 26 (18 made), Alonzo Mourning (GU) vs. Boston College, 2-2-92

Freshman Game: 22 (13 made), Felipe Lopez (SJU) vs. Georgetown, 3-5-95

Season: 204, Alonzo Mourning (GU), 1991-92

Freshman Season: 117 (82 made), Carmelo Anthony (SU), 2002-03

Team

Game: 59 (40 made), Providence vs. West Virginia, 1-5-99

Season: 560 (416 made), Seton Hall, 1991-92

FREE THROW PERCENTAGE

Individual

Game (minimum 15 attempts):

1.000 (20-20), Donyell Marshall (UConn) vs. St. John's, 1-15-94

1.000 (17-17), Troy Bell (BC) vs. Miami, 1-13-01

1.000 (17-17), Eric Murdock (PC) vs. Seton Hall, 1-2-91

1.000 (16-16), John Bagley (BC) vs. Villanova, 1-26-81

Freshman Game (minimum 10 attempts):

1.000 (12-12), Tim Thomas (VU) at St. John's, 12-7-96

1.000 (12-12), Ben Bentil (PC) at Seton Hall, 3-4-15

1.000 (11-11), Troy Bell (BC) at West Virginia, 2-19-00

1.000 (11-11), Eugene Harvey (SHU) vs. Pittsburgh 2-19-07

1.000 (10-10), Chris Thomas (ND) vs. Miami, 2-23-02

1.000 (10-10), John Linehan, (PC) vs. Pittsburgh, 1-10-98

1.000 (10-10), Steve Edwards (UM) vs. Villanova, 3-6-93

1.000 (10-10), Malik Sealy (SJU) vs. Villanova, 1-7-89

Season: .964 (53-55), Gerry McNamara (SU), 2002-03

Freshman Season: .964 (53-55), Gerry McNamara (SU), 2002-03

Team

Game: 1.000 (28-28), Providence vs. Villanova, 3-2-87

1.000 (20-20), Butler at Providence, 3-7-15

1.000 (19-19). Notre Dame vs. Villanova. 1-8-05

1.000 (19-19), Notice Daille vs. Villatiova, 1-6-0

1.000 (18-18), Cincinnati vs. Louisville, 2-6-06 1.000 (16-16), Pittsburgh vs. Syracuse, 2-1-98

Season: .818 (275-336), Miami, 2001-02

PERSONAL FOULS

Team

Game: 41. West Virginia at Providence. 1-5-99

38, Villanova at Georgetown, 2-6-10

38, Villanova vs. Pittsburgh, 1-2-91

38, Seton Hall vs. Boston College, 2-3-90

38, Pittsburgh vs. Villanova, 2-7-86

Season: 475 (19 disg.), Pittsburgh, 1995-96

LOPSIDED BIG EAST GAMES (home team capitalized) Margin

wary	111	
+48	(107-59)	SYRACUSE def. DePaul, 3-5-11
+45	(99-54)	LOUISVILLE def. DePaul, 2-15-09
	(96-51)	CONNECTICUT def. Cincinnati, 3-9-08
+42	(99-57)	CONNECTICUT def. Seton Hall, 2-11-06
	(85-44)	GEORGETOWN def. Providence, 1-16-85
+41	(100-59)	CREIGHTON def. St. John's, 2-28-16
+40	(96-56)	PROVIDENCE def. Virginia Tech, 2-20-01
	(0000)	GEORGETOWN def. Seton Hall, 2-6-82
+39	(108-69)	DE PAUL def. Syracuse, 3-2-06
+39	(90-51)	SYRACUSE def. Boston College, 1-21-99
+38	(93-55)	PITTSBURGH def. DePaul, 1-26-13
100	(84-46)	VILLANOVA def. West Virginia, 1-5-05
	(89-51)	SYRACUSE def. West Virginia, 2-26-03
	(106-68)	GEORGETOWN def. Villanova, 3-2-96
+37	(105-68)	VILLANOVA def. St. John's 3-7-15
+37		
	(87-50)	LOUISVILLE def. Rutgers, 2-2-08
	(91-54)	Connecticut def. BOSTON COLLEGE, 3-8-03
	(77-40)	Georgetown def. MIAMI, 1-29-94
	(86-49)	CONNECTICUT def. Boston College, 2-11-89
+36	(96-60)	Connecticut def. VIRGINIA TECH, 2-28-04
	(82-46)	PITTSBURGH def. West Virginia, 2-12-03
	(105-69)	SYRACUSE def. Boston College, 2-20-90
	(82-46)	BOSTON COLLEGE def. Villanova, 2-15-92
+35	(95-60)	CONNECTICUT def. Virginia Tech, 1-10-02
	(80-45)	Connecticut def. WEST VIRGINIA, 1-9-99
+34	(86-52)	WEST VIRGINIA def. Rutgers, 1-6-10
	(84-50)	MARQUETTE def. Cincinnati, 1-4-09
	(104-70)	ST. JOHN'S def. Providence, 2-15-99
	(90-56)	PITTSBURGH def. Providence, 1-25-88
+33	(89-56)	BUTLER def. St. John's, 2-6-16
	(79-46)	BUTLER def. DePaul, 3-6-14
	(90-57)	NOTRE DAME vs. Louisville, 2-12-09
	(94-61)	CONNECTICUT vs. Providence, 1-31-09
	(94-61)	VILLANOVA def. Rutgers, 1-29-05
	(93-60)	SYRACUSE def. Seton Hall, 1-28-97
	(88-55)	VILLANOVA def. Pittsburgh, 2-3-96
	(90-57)	ST. JOHN'S def. Connecticut, 2-1-92
	(90-57)	SYRACUSE def. Villanova, 2-1-89
	(97-64)	ST. JOHN'S def. Connecticut, 2-2-85
	(97-64)	ST. JOHN'S def. Seton Hall, 1-12-80
+32	(74-42)	Georgetown def. ST. JOHN'S, 1-30-08
102	(86-54)	PITTSBURGH def. Seton Hall, 3-5-03
	(81-49)	Rutgers def. Seton Hall, 1-7-98
	(94-62)	SYRACUSE def. Seton Hall, 2-14-85
+31	(95-64)	VILLANOVA def. Xavier, 12-31-15
T31	(90-59)	
	(80-39)	PROVIDENCE vs. Louisville, 1-10-02
		CONNECTICUT vs. Rutgers, 1-3-09
	(89-58)	PROVIDENCE def. Virginia Tech, 2-1-03
	(96-65)	BOSTON COLLEGE def. West Virginia, 3-3-01
	(97-66)	SETON HALL def. West Virginia, 2-5-00
	(101-70)	CONNECTICUT def. Notre Dame, 1-12-99
	(83-52)	GEORGETOWN def. Rutgers, 12-4-96
	(93-62)	ST. JOHN'S def. Connecticut, 1-2-90
	(93-62)	GEORGETOWN def. Pittsburgh, 3-1-86
	(110-79)	GEORGETOWN def. Providence, 1-4-86
	(87-56)	St. John's def. PITTSBURGH, 1-14-85
	(78-47)	CONNECTICUT def. Seton Hall, 1-29-83

Top Performances

BES'	T PERFORMANCES (BIG EAST Regul	ar-Season Conference Play)
52	Marshon Brooks (PC) vs. Notre Dame	2-23-11
48	Eric Murdock (PC) vs. Pittsburgh	1-23-91
46	Dominique Jones (USF) at Providence	1-23-10
45	Doug McDermott (CU) vs. Providence	3-8-14
44	Marcus Hatten (STJ) vs. Rutgers	3-6-03
	Kerry Kittles (VU) vs. Boston College	2-28-95
43	Marshon Brooks (PC) vs. Georgetown	2-5-11
43	Da'Sean Butler (WVU) vs. Villanova	2-13-09
	Darius Rice (UM) vs. Connecticut	1-20-03
	Steve Rich (UM) vs. St. John's	2-20-96
4.0	Dana Barros (BC) vs. Pittsburgh	1-7-89
42	Ben Bentil (PC) at Marquette	2-10-16
	Donyell Marshall (UConn) vs. St. John's	1-15-94
41	Jeremy Hazell (SHU) vs. West Virginia	12-26-09
	Steve Novak (MU) vs. Connecticut	1-3-06
	Quincy Douby (RU) vs. Syracuse	2-1-06
	Terry Dehere (SHU) vs. St. John's	2-17-93
	Marco Lokar (SHU) vs. Pittsburgh	2-20-90
40	Scottie Reynolds (VU) at Seton Hall	1-6-09
	Luke Harangody (ND) at Louisville	2-28-08
	Scottie Reynolds (VU) at Connecticut	2-28-07
	Jason Maile (Pitt) vs. Villanova	2-12-97
	Allen Iverson (GU) vs. Seton Hall	1-6-96
	Eric Murdock (PC) vs. Seton Hall	1-2-91
	Greg Harvey (STJ) vs. Seton Hall	2-14-90
39	Doug McDermott (CU) vs. St. John's	1-28-14
	Doug McDermott (CU) vs. Villanova	2-16-14
	Maalik Wayns (VU) vs. Cincinnati	1-14-12
	Troy Bell (BC) vs. Providence	2-13-02
	Richard Hamilton (UConn) at Boston Colle	
	Ray Allen (UConn) vs. Rutgers	2-28-96
	Allen Iverson (GU) vs. St. John's	1-27-96
	Mark Tillmon (GU) vs. Providence	1-6-90, 2-13-90
38	Jeremy Hazell (SHU) vs. Syracuse	12-26-09
	Mike Sweetney (GU) vs. Notre Dame	2-1-03
	Troy Bell (BC) vs. Villanova	3-4-03
	Donta Wade (PC) vs. Notre Dame	2-23-00
	Jamel Thomas (PC) at Villanova	2-20-99
	Richard Hamilton (UConn) at Boston Coll.	
	Alonzo Mourning (GU) vs. Boston Coll.	2-2-92
	Mark Bryant (SHU) vs. Villanova	2-27-88
	Jaren Jackson (GU) vs. Seton Hall	3-5-88
	Dan Callandrillo (SHU) vs. St. John's	1-25-82
37	Dominique Jones (USF) vs. Pittsburgh	1-31-10
37	Luke Harangody (ND) vs. Cincinnati	2-4-10
	Darris Nichols (SU) vs. St. John's	2-11-07
	Chris Quinn (ND) vs. Pittsburgh	1-4-06
	Ryan Gomes (PC) vs. Connecticut	2-15-05
	Gerald Riley (GU) vs. Miami	2-7-04
	Troy Murphy (ND) vs. Rutgers	1-16-01
	Pat Garrity (ND) at Seton Hall	1-17-98
	Allen Iverson (GU) vs. Villanova	3-2-96
	Kerry Kittles (VU) vs. Connecticut	2-18-95
	Chris Smith (UConn) vs. St. John's	1-7-92
	Terry Dehere (SHU) vs. Providence	1-2-91
0.6	Clyde Vaughan (Pitt) vs. Boston College	1-4-84
36	D'Angelo Harrison (SJU) vs. Villanova	1-2-13
	Sean Kilpatrick (CIN) vs. Marquette	1-19-13
	A.J. Price (UConn) at Marquette	2-25-09
	Quincy Douby (RU) vs. St. John's	3-5-06
	Jared Dudley (BC) vs. Villanova	1-19-05
	Hakim Warrick (SU) vs. Providence	2-26-05
	Matt Carroll (ND) vs. Georgetown	2-1-03
	Troy Bell (BC) at Villanova	1-9-02
	Lawrence Moten (SU) vs. Villanova	2-14-95
	Terry Dehere (SHU) vs. St. John's	3-6-93

	Billy Owens (SU) vs. Boston College	2-2-91 1-27-90
	Billy Owens (SU) vs. Georgetown Andre McCloud (SHU) vs. Boston College Dan Callandrillo (SHU) vs. Boston College	2-12-85 2-27-82
Dobe	ounds	
26	Michael Smith (PC) vs. Syracuse	1-25-94
24	Daniel Ochefu (VU) at Seton Hall	1-3-15
23	DeJuan Blair (Pitt) at Connecticut	2-16-09
	Dan Schayes (SU) vs. Georgetown	2-9-81
22	Kentrell Gransberry (USF) at DePaul DeJuan Blair (Pitt) vs. Notre Dame	3-3-07 1-31-09
22	Emeka Okafor (UConn) vs. Notre Dame	2-21-04
	Michael Smith (PC) vs. Connecticut	1-22-92
	Ed Pinckney (VU) vs. Georgetown	1-31-83
21	Erron Maxey (PC) vs. Boston College	2-26-00
	Derrick Coleman (SU) vs. Providence	1-20-90
00	Jerome Lane (Pitt) vs. Connecticut	2-21-87
20	Herb Pope (SHU) vs. Syracuse Jamine Peterson (PC) vs. Rutgers	1-8-11 1-9-10
	Hasheem Thabeet (UConn) vs. Seton Hall	2-14-09
	Cedric McGowan (CIN) vs. DePaul	1-4-06
	Aaron Gray (Pitt) vs. Marquette	1-28-06
	Mike Sweetney (GU) vs. Notre Dame	2-9-02
	Troy Murphy (ND) vs. Seton Hall	1-8-01
	Gerald Jordan (Pitt) vs. West Virginia	1-6-96 1-22-94
	Danya Abrams (BC) vs. Providence Michael Smith (PC) vs. Seton Hall	1-22-94
	Chris McNeal (Pitt) vs. Boston College	3-3-92
	Bobby Martin (Pitt) vs. Georgetown	2-7-90
	Harold Pressley (VU) vs. St. John's	2-18-86
Assi	sts	
22	Sherman Douglas (SU) vs. Providence	1-28-89
18	Dwayne Washington (SU) vs. St. John's	2-27-84
16	Levance Fields (Pitt) at DePaul	2-17-09
	Marcus Williams (UConn) vs. Notre Dame Kevin Braswell (GU) vs. Rutgers	1-30-05 3-2-02
	Carlton Screen (PC) vs. Syracuse	1-20-90
	Mark Jackson (STJ) vs. Providence	2-3-86
15	Dee Davis (XU) vs. Providence	2-7-15
	Tory Jackson (ND) vs. Syracuse	1-18-10
	Carl Krauser (Pitt) vs. West Virginia	2-5-05
1.4	Omar Cook (STJ) vs. Connecticut	1-6-01
14	Vincent Council (PC) vs. Rutgers Vincent Council (PC) vs. Louisville	2-1-12 1-10-12
	Brandin Knight (Pitt) vs. West Virginia	3-2-02
	Jason Hart (SU) vs. Villanova	2-23-00
	Shaheen Holloway (SHU) vs. West Virginia	2-5-00
	Shaheen Holloway (SHU) at Syracuse	2-7-98
	Kevin Ollie (UConn) vs. Boston College	2-21-95
	David Cain (STJ) vs Seton Hall	3-6-93
	David Cain (STJ) vs. Connecticut Michael Gardner (UM) vs. Pittsburgh	1-30-93 1-23-93
	Darelle Porter (Pitt) vs. Syracuse	1-23-90
	Darelle Porter (Pitt) vs. Syracuse Greg Harvey (STJ) vs. Providence	1-23-90 3-5-88
	Darelle Porter (Pitt) vs. Syracuse Greg Harvey (STJ) vs. Providence Stewart Granger (VU) vs. Boston College	

Top Performances




24	1	-
-	РЯ	15

11	John Linehan (PC) vs. Rutgers	1-22-02
10	Marcus Hatten (STJ) vs. Syracuse	2-18-03
	Allen Iverson (GU) vs. Miami	1-13-96
9	Jerome Dyson (UConn) vs. St. John's	1-8-08
	DeShaun Williams (SU) vs. Boston College	3-3-02
	John Linehan (PC) vs. Boston College	2-2-02
	James Thues (SU) vs. Rutgers	1-2-02
	John Linehan (PC) vs. Georgetown	2-27-99
	Kevin Braswell (GU) at Notre Dame	2-10-99
	John Linehan (PC) vs. Pittsburgh	1-10-98
	Gary Massey (VU) vs. Providence	2-20-88

Blocked Shots


12	Dikembe Mutombo (GU) vs. St. John's	1-23-89
11	Samuel Dalembert (SHU) vs. St. John's	1-18-00
10	Fab Melo (SU) vs. Seton Hall	2-28-11
	Hasheem Thabeet (UConn) at Seton Hall	1-31-09
	Hasheem Thabeet (UConn) at Notre Dame	1-5-08
	Eric Hicks (CIN) vs. Marquette	1-7-06
	Harold Pressley (VU) vs. Providence	1-11-86
9	Hamady Ndiaye (RU) vs. St. John's	2-2-10
	Hasheem Thabeet (UConn) at Seton Hall	2-14-09
	Hilton Armstrong (UConn) vs. Louisville	3-4-06
	Herbert Hill (PC) vs. Villanova	1-11-05
	Josh Boone (UConn) vs. St. John's	2-5-05
	Emeka Okafor (UConn) vs. St. John's	2-2-03
	Marcus Douthit (PC) vs. Connecticut	3-5-03
	Emeka Okafor (UConn) vs. Boston College	2-16-02
	Emeka Okafor (UConn) vs. Rutgers	1-30-02
	Etan Thomas (SU) vs. Pittsburgh	2-16-00
	Samuel Dalembert (SHU) vs. Georgetown	1-8-00
	Etan Thomas (SU) vs. Connecticut	1-24-98
	Cliff Robinson (UConn) vs. Georgetown	2-6-88
	Alonzo Mourning (GU) vs. Boston College	1-14-89
	Tom Greis (VU) vs. Georgetown	2-1-88



GAMES PLAYED VS ALL OPPONENTS

Poin	TS .	
52 48 46 45 45	Marshon Brooks (PC) vs. Notre Dame Eric Murdock (PC) vs. Pittsburgh Dominique Jones (USF) at Providence Doug McDermott (CU) vs. Providence Eric Murdock (PC) vs. Arizona	2-23-11 1-23-91 1-23-10 3-8-14 12-23-90
Rebo	unds	
26 24 23	Michael Smith (PC) vs. Syracuse Daniel Ochefu (VU) at Seton Hall DeJuan Blair (Pitt) at Connecticut Dan Schayes (SU) vs. Georgetown Derrick Coleman (SU) vs. Villanova Kentrell Gransberry (USF) at DePaul	1-25-94 1-3-15 2-16-09 2-9-81 3-10-90 3-3-07
Assi	sts	
22 18	Sherman Douglas (SU) vs. Providence Dwayne Washington (SU) vs. St. John's	1-28-89 2-27-84
Stea	ls	
11	John Linehan (PC) vs. Rutgers Drew Schifino (WVU) vs. Arkansas-Monticello Chris Thomas (ND) vs. New Hampshire	1-22-02 12-1-01 11-16-01
10	Marcus Hatten (STJ) vs. Syracuse Todd Burgan (SU) vs. Colgate Allen Iverson (GU) vs. Miami God Shammgod (PC) vs. Brown	2-18-03 11-30-97 1-13-96 12-21-96

Block	ed Shots	
12	Dikembe Mutombo (GU) vs. St. John's	1-23-89
11	Chris Obekpa (SJU) vs. vs. Fordham	12-8-12
	Jordan Cornette (ND) vs. Belmont	11-17-02
	Samuel Dalembert (SHU) vs. St. John's	1-18-00
	Dikembe Mutombo (GU) vs. Hawaii-Loa	11-23-90
	Alonzo Mourning (GU) vs. St. Leo	12-7-88
10	Fab Melo (SU) vs. Seton Hall	2-28-11
	Hamady Ndiaye (RU) vs. Saint Peter's	12-22-09
	Hasheem Thabeet (UConn) vs. Providence	1-31-09
	Eric Hicks (CIN) vs. Marquette	1-7-06
	Emeka Okafor (UConn) vs. Army	12-6-03
	Eddie Griffin (SHU) vs. Norfolk State	12-4-00
	Karim Shabazz (PC) vs. Rhode Island	12-2-00
	Karim Shabazz (PC) vs. Long Island	12-27-99
	Donyell Marshall (UConn) vs. Hartford	1-17-94
	Harold Pressley (VU) vs. Providence	1-11-86
	Hasheem Thabeet (UConn) vs. Notre Dame	1-5-08
	Hasheem Thabeet (UConn) vs. Texas Southern	12-3-06
	Hugh Mattis (USF) at Winston-Salem State	12-7-06



DOLLANDO								- Antolo	y				
POINTS NAME	SCHOOL	CAREER	YRS.	GP	AVG.	POINTS	REBOUNDS NAME	SCHOOL	CAREER	YRS.	GP	AVG.	POINTS
Lawrence Moten	Syracuse	1991-95	4	72	19.5	1405	Derrick Coleman	Syracuse	1986-90	1K3.	64	11.0	701
Troy Bell	Boston College	1999-03	4	62	22.4	1388	Luke Harangody	Notre Dame	2006-10	4	65	10.2	662
Luke Harangody	Notre Dame	2006-10	4	65	20.5	1329	Michael Smith	Providence	1991-94	3	54	11.7	630
Terry Dehere	Seton Hall	1989-93	4	68	19.4	1320	Danya Abrams	Boston College	1993-97	4	71 68	8.6	609
Jeremy Hazell Chris Mullin	Seton Hall St. John's	2007-11 1981-85	4 4	68 62	19.4 20.8	1316 1290	Geoff McDermott Patrick Ewing	Providence Georgetown	2005-09 1981-85	4 4	68 62	8.8 9.6	598 597
Kerry Kittles	Villanova	1992-96	4	69	18.7	1288	John Wallace	Syracuse	1992-96	4	72	8.1	582
Dana Barros	Boston College	1985-89	4	64	19.6	1257	Zendon Hamilton	St. John's	1994-98	4	72	8.1	580
Felipe Lopez	St. John's	1994-98	4	72	17.0	1222	Jeff Adrien	Connecticut	2005-09	4	67	8.7	580
Scottie Reynolds D'Angelo Harrison	Villanova St. John's	2006-10 2011-15	4 4	70 69	17.4 17.1	1221 1178	Bill Curley Kevin Jones	Boston College West Virginia	1990-94 2008-12	4 4	70 72	8.0 7.8	561 560
Bill Curley	Boston College	1990-94	4	70	16.8	1177	Tim James	Miami	1995-99	4	72	7.5	545
Ryan Gomes	Providence	2001-05	4	64	18.3	1173	Ryan Gomes	Providence	2001-05	4	64	8.3	534
John Wallace	Syracuse	1992-96	4	72	16.3	1170	Rony Seikaly	Syracuse	1984-88	4	64	8.3	531
Malik Sealy	St. John's	1988-92 1994-98	4 4	64 72	18.2 16.0	1165 1152	Othella Harrington	Georgetown	1992-96 1981-85	4 4	72 61	7.3 8.7	529 528
Zendon Hamilton Danya Abrams	St. John's Boston College	1994-98	4	72	16.0	1132	Ed Pinckney Charles Smith	Villanova Pittsburgh	1984-88	4	64	6.7 7.8	502
Eric Murdock	Providence	1987-91	4	63	18.2	1145	Herb Pope	Seton Hall	2009-12	3	53	9.4	500
Chris Smith	Connecticut	1988-92	4	64	17.8	1140	Otis Thorpe	Providence	1980-84	4	58	8.6	500
Jamel Thomas	Providence	1995-99	4	72	15.7	1135	Harold Pressley	Villanova	1982-86	4	64	7.7	495
D'Vauntes Smith-Rivera Andre McCloud	Georgetown Seton Hall	2012-16 1982-86	4 4	71 64	15.7 17.4	1113 1113	Adrian Griffin Jake Voskuhl	Seton Hall Connecticut	1992-96 1996-00	4 4	72 67	6.8 7.3	493 490
Pat Garrity	Notre Dame	1902-00	3	54	20.5	1113	Jason Lawson	Villanova	1990-00	4	71	7.3 6.8	489
Chris Thomas	Notre Dame	2001-05	4	64	17.2	1099	Alonzo Mourning	Georgetown	1988-92	4	62	7.9	489
LaDonte Henton	Provvidence	2011-15	4	72	15.2	1092	Yancy Gates	Cincinnati	2008-12	4	70	6.9	486
Dominique Jones	USF	2007-10	3	54	20.1	1087	Mouphtaou Yarou	Villanova	2009-13	4	70	6.9	486
Brandon Young Tim James	DePaul Miami	2010-14 1995-99	4 4	72 72	14.8 14.7	1068 1062	Emeka Okafor Hakim Warrick	Connecticut Syracuse	2001-04 2001-05	3 4	48 63	10.0 7.6	482 481
Darius Rice	Miami	2000-04	4	61	17.4	1062	Kadeen Batts	Providence	2010-14	4	72	6.7	479
Bryce Cotton	Providence	2010-14	4	71	14.7	1047	Mark Bryant	Seton Hall	1984-88	4	62	7.7	477
Charles Smith	Pittsburgh	1984-88	4	64	16.4	1047	Etan Thomas	Syracuse	1996-00	4	64	7.4	474
Deonta Vaughn Richard Hamilton	Cincinnati Connecticut	2006-10 1996-99	4 3	70 53	15.0 19.7	1047 1046	Ricardo Greer Kevin Freeman	Pittsburgh Connecticut	1997-01 1996-00	4 4	67 69	7.0 6.8	471 469
Jerel McNeal	Marquette	2005-09	4	66	15.7	1048	Jerome Lane	Pittsburgh	1985-88	3	48	9.7	467
Derrick Coleman	Syracuse	1986-90	4	64	16.1	1033			1500 00	Ü		5.,	
Da'Sean Butler	West Virginia	2006-10	4	70	14.6	1024	REBOUND AV						
Allan Ray	Villanova	2002-06	4	63	16.1	1013	NAME Michael Smith	SCHOOL Drawidanaa	CAREER 1991-94	YRS. 3	GP 54	REB 630	AVG. 11.66
Gerry McNamara Mark Bryant	Syracuse Seton Hall	2002-06 1984-88	4 4	64 62	15.8 16.2	1010 1005	Michael Smith Kentrell Gransberry	Providence USF	2006-08	2	34	374	11.00
Ray Allen	Connecticut	1993-96	3	54	18.5	1003	Derrick Coleman	Syracuse	1986-90	4	64	701	10.95
•							DeJuan Blair	Pittsburgh	2007-09	2	36	394	10.94
SCORING AVE			VD0		****		Luke Harangody	Notre Dame	2006-10	4	65	662	10.18
NAME Marcus Hatten	SCHOOL St. John's	CAREER 2001-03	YRS. 2	GP 32	AVG. 736	POINTS 23.0	Ryan Humphrey Angel Delgado	Notre Dame Seton Hall	2000-02 2014-	2	32 36	313 361	10.10 10.03
Allen Iverson	Georgetown	1994-96	2	36	814	22.6	Emeka Okafor	Connecticut	2001-04	3	48	482	10.00
Troy Bell	Boston College	1999-03	4	62	1388	22.4	Troy Murphy	Notre Dame	1998-01	3	47	465	9.89
Dan Callandrillo	Seton Hall	1979-82	3	34	737	21.7	Jerome Lane	Pittsburgh	1985-88	3	48	467	9.73
Troy Murphy	Notre Dame	1998-01	3 3	47 34	999 714	21.3 21.0	Walter Berry Patrick Ewing	St. John's Georgetown	1984-86 1981-85	2 4	32 62	310 597	9.69 9.63
John Bagley Chris Mullin	Boston College St. John's	1979-82 1981-85	3 4	62	1290	20.8	Mike Sweetney	Georgetown	2000-03	3	48	461	9.60
Pat Garrity	Notre Dame	1995-98	3	54	1107	20.5	Herb Pope	Seton Hall	2009-12	3	53	500	9.43
Luke Harangody	Notre Dame	2006-10	4	65	1329	20.5	Jerome Williams	Georgetown	1994-96	2	36	337	9.36
Dominique Jones	USF	2007-10 1984-86	3	54	1087	20.1	Mac Koshwal Geoff McDermott	DePaul	2007-10	3	50	442 598	8.84
Walter Berry Richard Hamilton	St. John's Connecticut	1984-86	2	32 53	633 1046	19.8 19.7	Jeff Adrien	Providence Connecticut	2005-09 2005-09	4 4	68 67	580	8.79 8.66
Mike Sweetney	Georgetown	2000-03	3	48	942	19.6	Ed Pinckney	Villanova	1981-85	4	61	528	8.65
Dana Barros	Boston College	1985-89	4	64	1257	19.6	Dikembe Mutombo	Georgetown	1988-91	3	48	415	8.65
Lawrence Moten	Syracuse	1991-95	4	72	1405	19.5	Otis Thorpe	Providence	1980-84	4	58	500	8.62
Clyde Vaughan Terry Dehere	Pittsburgh Seton Hall	1982-84 1989-93	2 4	32 68	623 1320	19.5 19.4	Danya Abrams Clyde Vaughan	Boston College Pittsburgh	1993-97 1982-84	4 2	71 32	609 273	8.58 8.53
Jeremy Hazell	Seton Hall	2007-11	4	68	1316	19.4	Billy Owens	Syracuse	1988-91	3	48	406	8.46
Billy Owens	Syracuse	1988-91	3	48	908	18.9	Ryan Gomes	Providence	2001-05	4	64	534	8.34
Kerry Kittles	Villanova	1992-96	4	69	1288	18.7	Kameron Woods	Butler	2013-15	2	35	291	8.31
Dominique Jones	USF	2007-09	2	36	670	18.6	Rony Seikaly	Syracuse	1984-88	4	64	531	8.30
Ray Allen Brian Shorter	Connecticut Pittsburgh	1993-96 1988-91	3 3	54 48	1001 886	18.5 18.5	Brian Shorter Hasheem Thabeet	Pittsburgh Connecticut	1988-91 2006-09	3 3	48 52	390 421	8.13 8.10
Daryll Hill	St. John's	2003-06	3	41	757	18.5	John Wallace	Syracuse	1992-96	4	72	582	8.08
Ryan Gomes	Providence	2001-04	4	64	1173	18.3	Pat Garrity	Notre Dame	1995-98	3	54	436	8.07
Malik Sealy	St. John's	1988-92	4	64	1165	18.2	Zendon Hamilton	St. John's	1994-98	4	72	580	8.06
Eric Murdock	Providence	1987-91	4	63	1145	18.2	Corny Thompson	Connecticut	1979-82	3	34	274	8.06
Eric Floyd	Georgetown	1979-82	3	34	620	18.2	Bill Curley	Boston College	1990-94	4	70	561	8.01
One-year Players Doug McDermott	Creighton	2013-14	1	18	498	27.7	One-year Player Michael Bradley	rs Villanova	2000-01	1	16	173	10.80
Michael Bradley	Villanova	2000-01	1	16	357	22.3	Eric Hicks	Cincinnati	2005-01	1	16	164	10.80
Carmelo Anthony	Syracuse	2002-03	1	16	342	21.4	Carmelo Anthony	Syracuse	2002-03	1	16	161	10.06
Louis Orr	Syracuse	1979-80	1	6	123	20.5	Eddie Griffin	Seton Hall	2000-01	1	15	150	10.00
Steve Novak	Marquette	2005-06	1	16	326	20.4	Roosevelt Bouie Henry Ellenson	Syracuse Marquette	1979-80 2015-16	1 1	6 18	59 175	9.83 9.72
							i Homy Enerson	marquette	2010-10	1	10	1/3	J.1 C



		V6.55%		- 2		· ·
PIPI D COALC						
FIELD GOALS		VEADC	•	FCM		
NAME Luke Harangody	SCHOOL Natra Dama	YEARS 2006-10	G	FGM		
Lawrence Moten	Notre Dame Syracuse	1991-95	65 72	503 499		
Kerry Kittles	Villanova	1992-96	69	466		
Chris Mullin	St. John's	1981-85	62	460		
John Wallace	Syracuse	1992-96	72	436		
Ryan Gomes	Providence	2001-05	64	435		
Jeremy Hazell	Seton Hall	2007-11	68	434		
Andre McCloud	Seton Hall	1982-86	64	432		
Dana Barros	Boston College	1985-89	64	430		
Tim James	Miami	1995-99	72	423		
FIELD GOALS	ATTEMBTI	en.				
NAME	SCHOOL	YEARS	GP	FGA		
Luke Harangody	Notre Dame	2006-10	65	1085	,	
Lawrence Moten	Syracuse	1991-95	72	1069		
Jeremy Hazell	Seton Hall	2007-11	68	1054		
Felipe Lopez	St. John's	1994-98	72	1039)	
Dana Barros	Boston College	1985-89	64	981		
Jamel Thomas	Providence	1995-99	72	954		
Kerry Kittles	Villanova	1992-96	69	947		
Chris Thomas	Notre Dame	2001-05	64	945		
Troy Bell	Boston College	1999-03	62	941		
Brandon Young	DePaul	2010-14	72	928		
FIELD GOAL P	ERCENTAG	F (*Minin	num 5		nor gamo)	
NAME	SCHOOL	CAREER	YRS		FGM-FGA	PCT
Patrick Ewing	Georgetown	1981-85	4	62	377-620	.608
Emeka Okafor	Connecticut	2001-04	3	48	270-455	.593
Otis Thorpe	Providence	1980-84	4	58	337-586	.575
Chris Taft	Pittsburgh	2003-05	2	32	182-319	.571
Dwayne McClain	Villanova	1981-85	4	58	297-531	.559
Derrick Coleman	Syracuse	1986-90	4	64	361-647	.558
Dwayne Washington	Syracuse	1983-86	3	48		.553
Marty Headd	Syracuse	1979-81	2		107-194	.552
Chris Mullin	St. John's	1981-85	4 2	62 36	460-835 196-356	.551 .551
Greg Monroe	Georgetown	2008-10	2	30	190-330	.551
One-year Players						
One-year Players Michael Bradley	Villanova	2000-01	1	16	140-207	.676
Michael Bradley		2000-01	1	16	140-207	.676
Michael Bradley FREE THROWS	MADE					.676
Michael Bradley FREE THROWS NAME	S MADE SCHOOL	CAREER	YRS.	GP	FTM	.676
Michael Bradley FREE THROWS	MADE					.676
Michael Bradley FREE THROWS NAME Troy Bell	SCHOOL Boston College	CAREER 1999-03	YRS.	GP 62	FTM 449	.676
Michael Bradley FREE THROWS NAME Troy Bell Zendon Hamilton	SCHOOL Boston College St. John's	CAREER 1999-03 1994-98	YRS. 4 4	GP 62 72	FTM 449 402	.676
Michael Bradley FREE THROWS NAME Troy Bell Zendon Hamilton Alonzo Mourning	SCHOOL Boston College St. John's Georgetown	CAREER 1999-03 1994-98 1988-92	YRS. 4 4 4	GP 62 72 62	FTM 449 402 402	.676
Michael Bradley FREE THROWS NAME Troy Bell Zendon Hamilton Alonzo Mourning Danya Abrams Bill Curley Chris Mullin	S MADE SCHOOL Boston College St. John's Georgetown Boston College Boston College St. John's	CAREER 1999-03 1994-98 1988-92 1993-97 1990-94 1981-85	YRS. 4 4 4 4 4 4	GP 62 72 62 71 70 62	FTM 449 402 402 387 381 370	.676
Michael Bradley FREE THROWS NAME Troy Bell Zendon Hamilton Alonzo Mourning Danya Abrams Bill Curley Chris Mullin Terry Dehere	S MADE SCHOOL Boston College St. John's Georgetown Boston College Boston College St. John's Seton Hall	CAREER 1999-03 1994-98 1988-92 1993-97 1990-94 1981-85 1989-93	YRS. 4 4 4 4 4 4 4	GP 62 72 62 71 70 62 68	FTM 449 402 402 387 381 370 362	.676
Michael Bradley FREE THROWS NAME Troy Bell Zendon Hamilton Alonzo Mourning Danya Abrams Bill Curley Chris Mullin Terry Dehere Charles Smith	S MADE SCHOOL Boston College St. John's Georgetown Boston College Boston College St. John's Seton Hall Pittsburgh	CAREER 1999-03 1994-98 1988-92 1993-97 1990-94 1981-85 1989-93 1984-88	YRS. 4 4 4 4 4 4 4	GP 62 72 62 71 70 62 68 64	FTM 449 402 402 387 381 370 362 334	.676
Michael Bradley FREE THROWS NAME Troy Bell Zendon Hamilton Alonzo Mourning Danya Abrams Bill Curley Chris Mullin Terry Dehere Charles Smith Scottie Reynolds	S MADE SCHOOL Boston College St. John's Georgetown Boston College Boston College St. John's Seton Hall Pittsburgh Villanova	CAREER 1999-03 1994-98 1988-92 1993-97 1990-94 1981-85 1989-93 1984-88 2006-10	YRS. 4 4 4 4 4 4 4	GP 62 72 62 71 70 62 68 64 70	FTM 449 402 402 387 381 370 362 334 330	.676
Michael Bradley FREE THROWS NAME Troy Bell Zendon Hamilton Alonzo Mourning Danya Abrams Bill Curley Chris Mullin Terry Dehere Charles Smith Scottie Reynolds D'Angelo Harrison	S MADE SCHOOL Boston College St. John's Georgetown Boston College Boston College St. John's Seton Hall Pittsburgh Villanova St. John's	CAREER 1999-03 1994-98 1988-92 1993-97 1990-94 1981-85 1989-93 1984-88 2006-10 2011-15	YRS. 4 4 4 4 4 4 4 4 4	GP 62 72 62 71 70 62 68 64 70 69	FTM 449 402 402 387 381 370 362 334 330 329	.676
Michael Bradley FREE THROWS NAME Troy Bell Zendon Hamilton Alonzo Mourning Danya Abrams Bill Curley Chris Mullin Terry Dehere Charles Smith Scottie Reynolds D'Angelo Harrison Malik Sealy	SCHOOL Boston College St. John's Georgetown Boston College Boston College St. John's Seton Hall Pittsburgh Villanova St. John's St. John's	CAREER 1999-03 1994-98 1988-92 1993-97 1990-94 1981-85 1989-93 1984-88 2006-10 2011-15 1988-92	YRS. 4 4 4 4 4 4 4 4 4 4 4	GP 62 72 62 71 70 62 68 64 70 69 64	FTM 449 402 402 387 381 370 362 334 330 329 323	.676
Michael Bradley FREE THROWS NAME Troy Bell Zendon Hamilton Alonzo Mourning Danya Abrams Bill Curley Chris Mullin Terry Dehere Charles Smith Scottie Reynolds D'Angelo Harrison Malik Sealy JayVaughn Pinkston	S MADE SCHOOL Boston College St. John's Georgetown Boston College Boston College St. John's Seton Hall Pittsburgh Villanova St. John's St. John's Villanova	CAREER 1999-03 1994-98 1988-92 1993-97 1990-94 1981-85 1989-93 1984-88 2006-10 2011-15 1988-92 2011-15	YRS. 4 4 4 4 4 4 4 4 4 4 4 4	GP 62 72 62 71 70 62 68 64 70 69 64 72	FTM 449 402 402 387 381 370 362 334 330 329 323 314	.676
Michael Bradley FREE THROWS NAME Troy Bell Zendon Hamilton Alonzo Mourning Danya Abrams Bill Curley Chris Mullin Terry Dehere Charles Smith Scottie Reynolds D'Angelo Harrison Malik Sealy JayVaughn Pinkston Brian Shorter	S MADE SCHOOL Boston College St. John's Georgetown Boston College Boston College St. John's Seton Hall Pittsburgh Villanova St. John's Villanova Pittsburgh	CAREER 1999-03 1994-98 1988-92 1993-97 1990-94 1981-85 1989-93 1984-88 2006-10 2011-15 1988-92 2011-15	YRS. 4 4 4 4 4 4 4 4 4 3	GP 62 72 62 71 70 62 68 64 70 69 64 72 48	FTM 449 402 402 387 381 370 362 334 330 329 323 314 310	.676
Michael Bradley FREE THROWS NAME Troy Bell Zendon Hamilton Alonzo Mourning Danya Abrams Bill Curley Chris Mullin Terry Dehere Charles Smith Scottie Reynolds D'Angelo Harrison Malik Sealy JayVaughn Pinkston Brian Shorter Mike Sweetney	S MADE SCHOOL Boston College St. John's Georgetown Boston College Boston College St. John's Seton Hall Pittsburgh Villanova St. John's St. John's Villanova Pittsburgh Georgetown	CAREER 1999-03 1994-98 1988-92 1993-97 1990-94 1981-85 1989-93 1984-88 2006-10 2011-15 1988-92 2011-15 1988-91 2000-03	YRS. 4 4 4 4 4 4 4 4 4 4 4 4	GP 62 72 62 71 70 62 68 64 70 69 64 72	FTM 449 402 402 387 381 370 362 334 330 329 323 314 310 308	.676
Michael Bradley FREE THROWS NAME Troy Bell Zendon Hamilton Alonzo Mourning Danya Abrams Bill Curley Chris Mullin Terry Dehere Charles Smith Scottie Reynolds D'Angelo Harrison Malik Sealy JayVaughn Pinkston Brian Shorter Mike Sweetney Derrick Coleman	S MADE SCHOOL Boston College St. John's Georgetown Boston College Boston College St. John's Seton Hall Pittsburgh Villanova St. John's Villanova Pittsburgh	CAREER 1999-03 1994-98 1988-92 1993-97 1990-94 1981-85 1989-93 1984-88 2006-10 2011-15 1988-92 2011-15 1988-91 2000-03 1986-90	YRS. 4 4 4 4 4 4 4 4 3 3	GP 62 72 62 71 70 62 68 64 70 69 64 72 48	FTM 449 402 402 387 381 370 362 334 330 329 323 314 310 308 307	.676
Michael Bradley FREE THROWS NAME Troy Bell Zendon Hamilton Alonzo Mourning Danya Abrams Bill Curley Chris Mullin Terry Dehere Charles Smith Scottie Reynolds D'Angelo Harrison Malik Sealy JayVaughn Pinkston Brian Shorter Mike Sweetney	S MADE SCHOOL Boston College St. John's Georgetown Boston College Boston College St. John's Seton Hall Pittsburgh Villanova St. John's St. John's Villanova Pittsburgh Georgetown Syracuse	CAREER 1999-03 1994-98 1988-92 1993-97 1990-94 1981-85 1989-93 1984-88 2006-10 2011-15 1988-92 2011-15 1988-91 2000-03	YRS. 4 4 4 4 4 4 4 4 4 4 4 4 4 4 4 4 4 4 4	GP 62 72 62 71 70 62 68 64 70 69 64 72 48 48	FTM 449 402 402 387 381 370 362 334 330 329 323 314 310 308	.676
Michael Bradley FREE THROWS NAME Troy Bell Zendon Hamilton Alonzo Mourning Danya Abrams Bill Curley Chris Mullin Terry Dehere Charles Smith Scottie Reynolds D'Angelo Harrison Malik Sealy JayVaughn Pinkston Brian Shorter Mike Sweetney Derrick Coleman Luke Harangody	SCHOOL Boston College St. John's Georgetown Boston College Boston College Boston College St. John's Seton Hall Pittsburgh Villanova St. John's St. John's Villanova Pittsburgh Georgetown Syracuse Notre Dame	CAREER 1999-03 1994-98 1988-92 1993-97 1990-94 1981-85 1989-93 1984-88 2006-10 2011-15 1988-91 2000-03 1986-90 2006-10	YRS. 4 4 4 4 4 4 4 4 4 4 4 4 4 4 4 4 4 4 4	GP 62 72 62 71 70 62 68 64 70 69 64 72 48 48 64 65	FTM 449 402 402 387 381 370 362 334 330 329 323 314 310 308 307 299	.676
Michael Bradley FREE THROWS NAME Troy Bell Zendon Hamilton Alonzo Mourning Danya Abrams Bill Curley Chris Mullin Terry Dehere Charles Smith Scottie Reynolds D'Angelo Harrison Malik Sealy JayVaughn Pinkston Brian Shorter Mike Sweetney Derrick Coleman Luke Harangody Troy Murphy	SCHOOL Boston College St. John's Georgetown Boston College Boston College Boston College St. John's Seton Hall Pittsburgh Villanova St. John's St. John's Villanova Pittsburgh Georgetown Syracuse Notre Dame Notre Dame	CAREER 1999-03 1994-98 1988-92 1993-97 1990-94 1981-85 1989-93 1984-88 2006-10 2011-15 1988-91 2000-03 1986-90 2006-10 1998-01	YRS. 4 4 4 4 4 4 4 4 4 4 3 3 4 4 3	GP 62 72 62 71 70 62 68 64 70 69 64 72 48 64 65 47	FTM 449 402 387 381 370 362 334 330 329 323 314 310 308 307 299 295	.676
Michael Bradley FREE THROWS NAME Troy Bell Zendon Hamilton Alonzo Mourning Danya Abrams Bill Curley Chris Mullin Terry Dehere Charles Smith Scottie Reynolds D'Angelo Harrison Malik Sealy JayVaughn Pinkston Brian Shorter Mike Sweetney Derrick Coleman Luke Harangody Troy Murphy Jason Lawson Dominique Jones Hakim Warrick	S MADE SCHOOL Boston College St. John's Georgetown Boston College Boston College St. John's Seton Hall Pittsburgh Villanova St. John's St. John's Villanova Pittsburgh Georgetown Syracuse Notre Dame Villanova USF Syracuse	CAREER 1999-03 1994-98 1988-92 1993-97 1990-94 1981-85 1989-93 1984-88 2006-10 2011-15 1988-92 2011-15 1988-91 2000-03 1986-90 2006-10 1998-01 1993-97 2007-10 2001-05	YRS. 4 4 4 4 4 4 4 4 4 4 3 3 4 4 3 4 3 4	GP 62 72 62 62 71 70 62 68 64 70 69 48 64 65 47 71 54 63	FTM 449 402 402 387 381 370 362 334 330 329 323 314 310 308 307 299 295 286 281 279	.676
Michael Bradley FREE THROWS NAME Troy Bell Zendon Hamilton Alonzo Mourning Danya Abrams Bill Curley Chris Mullin Terry Dehere Charles Smith Scottie Reynolds D'Angelo Harrison Malik Sealy JayVaughn Pinkston Brian Shorter Mike Sweetney Derrick Coleman Luke Harangody Troy Murphy Jason Lawson Dominique Jones Hakim Warrick Felipe Lopez	S MADE SCHOOL Boston College St. John's Georgetown Boston College Boston College St. John's Seton Hall Pittsburgh Villanova St. John's St. John's Villanova Pittsburgh Georgetown Syracuse Notre Dame Notre Dame Villanova USF Syracuse St. John's	CAREER 1999-03 1994-98 1988-92 1993-97 1990-94 1981-85 1989-93 1984-88 2006-10 2011-15 1988-91 2000-03 1986-90 2006-10 1993-97 2007-10 2001-05 1994-98	YRS. 4 4 4 4 4 4 4 4 4 4 4 4 4 4 4 4 4 4 4	GP 62 72 62 71 70 62 68 64 70 69 64 47 71 54 63 72	FTM 449 402 402 387 381 370 362 334 330 329 323 314 310 308 307 299 295 286 281 279 279	.676
Michael Bradley FREE THROWS NAME Troy Bell Zendon Hamilton Alonzo Mourning Danya Abrams Bill Curley Chris Mullin Terry Dehere Charles Smith Scottie Reynolds D'Angelo Harrison Malik Sealy JayVaughn Pinkston Brian Shorter Mike Sweetney Derrick Coleman Luke Harangody Troy Murphy Jason Lawson Dominique Jones Hakim Warrick Felipe Lopez Lawrence Moten	SCHOOL Boston College St. John's Georgetown Boston College Boston College Boston College St. John's Seton Hall Pittsburgh Villanova St. John's St. John's Villanova Pittsburgh Georgetown Syracuse Notre Dame Notre Dame Villanova USF Syracuse St. John's Syracuse	CAREER 1999-03 1994-98 1988-92 1993-97 1990-94 1981-85 1989-93 1984-88 2006-10 2011-15 1988-91 2000-03 1986-90 2006-10 1998-01 1993-97 2007-10 2001-05 1994-98 1991-95	YRS. 4 4 4 4 4 4 4 4 4 4 4 4 4 4 4 4 4 4 4	GP 62 72 72 68 64 70 69 64 47 71 54 63 72 72	FTM 449 402 402 387 381 370 362 334 330 329 323 314 310 308 307 299 295 286 281 279 277	.676
Michael Bradley FREE THROWS NAME Troy Bell Zendon Hamilton Alonzo Mourning Danya Abrams Bill Curley Chris Mullin Terry Dehere Charles Smith Scottie Reynolds D'Angelo Harrison Malik Sealy JayVaughn Pinkston Brian Shorter Mike Sweetney Derrick Coleman Luke Harangody Troy Murphy Jason Lawson Dominique Jones Hakim Warrick Felipe Lopez Lawrence Moten Jerry McCullough	SCHOOL Boston College St. John's Georgetown Boston College Boston College Boston College St. John's Seton Hall Pittsburgh Villanova St. John's St. John's Villanova Pittsburgh Georgetown Syracuse Notre Dame Notre Dame Villanova USF Syracuse St. John's Syracuse St. John's Syracuse Pittsburgh	CAREER 1999-03 1994-98 1988-92 1993-97 1990-94 1981-85 1989-93 1984-88 2006-10 2011-15 1988-91 2000-03 1986-90 2006-10 1998-01 1993-97 2007-10 2001-05 1994-98 1991-96	YRS. 4 4 4 4 4 4 4 4 4 4 4 4 4 4 4 4 4 4 4	GP 62 72 70 62 68 64 70 69 64 72 48 64 65 47 71 54 63 72 72 70	FTM 449 402 387 381 370 362 334 330 329 323 314 310 308 307 299 295 286 281 279 277 276	.676
Michael Bradley FREE THROWS NAME Troy Bell Zendon Hamilton Alonzo Mourning Danya Abrams Bill Curley Chris Mullin Terry Dehere Charles Smith Scottie Reynolds D'Angelo Harrison Malik Sealy JayVaughn Pinkston Brian Shorter Mike Sweetney Derrick Coleman Luke Harangody Troy Murphy Jason Lawson Dominique Jones Hakim Warrick Felipe Lopez Lawrence Moten Jerry McCullough John Wallace	SCHOOL Boston College St. John's Georgetown Boston College Boston College Boston College St. John's Seton Hall Pittsburgh Villanova St. John's St. John's Villanova Pittsburgh Georgetown Syracuse Notre Dame Notre Dame Villanova USF Syracuse St. John's Syracuse St. John's Syracuse Pittsburgh Syracuse Pittsburgh Syracuse	CAREER 1999-03 1994-98 1988-92 1993-97 1990-94 1981-85 1989-93 1984-88 2006-10 2011-15 1988-91 2000-03 1986-90 2006-10 1998-01 1993-97 2007-10 2001-05 1994-98 1991-96 1992-96	YRS. 4 4 4 4 4 4 4 4 4 4 4 4 4 4 4 4 4 4 4	GP 62 72 62 71 70 62 68 64 72 48 65 47 71 54 63 72 70 72	FTM 449 402 387 381 370 362 334 330 329 323 314 310 308 307 299 295 286 281 279 277 276 276	.676
Michael Bradley FREE THROWS NAME Troy Bell Zendon Hamilton Alonzo Mourning Danya Abrams Bill Curley Chris Mullin Terry Dehere Charles Smith Scottie Reynolds D'Angelo Harrison Malik Sealy JayVaughn Pinkston Brian Shorter Mike Sweetney Derrick Coleman Luke Harangody Troy Murphy Jason Lawson Dominique Jones Hakim Warrick Felipe Lopez Lawrence Moten Jerry McCullough John Wallace Othella Harrington	SCHOOL SCHOOL Boston College St. John's Georgetown Boston College Boston College Boston College St. John's Seton Hall Pittsburgh Villanova St. John's St. John's Villanova Pittsburgh Georgetown Syracuse Notre Dame Notre Dame Notre Dame Villanova USF Syracuse St. John's Syracuse Pittsburgh Syracuse Pittsburgh Syracuse Georgetown	CAREER 1999-03 1994-98 1988-92 1993-97 1990-94 1981-85 1989-93 1984-88 2006-10 2011-15 1988-92 2011-15 1988-91 2000-03 1986-90 2006-10 1998-01 1993-97 2007-10 2001-05 1994-98 1991-95 1991-96 1992-96	YRS. 4 4 4 4 4 4 4 4 4 4 4 4 4 4 4 4 4 4 4	GP 62 72 62 71 70 62 68 64 70 69 64 72 48 64 65 47 71 54 63 72 72 72	FTM 449 402 402 387 381 370 362 334 330 329 323 314 310 308 307 299 295 286 281 279 277 276 276 276 270	.676
Michael Bradley FREE THROWS NAME Troy Bell Zendon Hamilton Alonzo Mourning Danya Abrams Bill Curley Chris Mullin Terry Dehere Charles Smith Scottie Reynolds D'Angelo Harrison Malik Sealy JayVaughn Pinkston Brian Shorter Mike Sweetney Derrick Coleman Luke Harangody Troy Murphy Jason Lawson Dominique Jones Hakim Warrick Felipe Lopez Lawrence Moten Jerry McCullough John Wallace Othella Harrington Arturas Karnishovas	SCHOOL SCHOOL Boston College St. John's Georgetown Boston College Boston College Boston College St. John's Seton Hall Pittsburgh Villanova St. John's St. John's Villanova Pittsburgh Georgetown Syracuse Notre Dame Votre Dame Villanova USF Syracuse St. John's Syracuse Pittsburgh Georgetown Syracuse St. John's Syracuse Georgetown Seton Hall	CAREER 1999-03 1994-98 1988-92 1993-97 1990-94 1981-85 1989-93 1984-88 2006-10 2011-15 1988-92 2011-15 1988-91 2000-03 1986-90 2006-10 1993-97 2007-10 2001-05 1994-98 1991-96 1992-96 1990-94	YRS. 4 4 4 4 4 4 4 4 4 4 4 4 4 4 4 4 4 4 4	GP 62 72 62 71 70 62 68 64 70 69 64 77 71 54 63 72 72 72 68	FTM 449 402 402 387 381 370 362 334 330 329 323 314 310 308 307 299 295 286 281 279 277 276 276 276 270 271	.676
Michael Bradley FREE THROWS NAME Troy Bell Zendon Hamilton Alonzo Mourning Danya Abrams Bill Curley Chris Mullin Terry Dehere Charles Smith Scottie Reynolds D'Angelo Harrison Malik Sealy JayVaughn Pinkston Brian Shorter Mike Sweetney Derrick Coleman Luke Harangody Troy Murphy Jason Lawson Dominique Jones Hakim Warrick Felipe Lopez Lawrence Moten Jerry McCullough John Wallace Othella Harrington Arturas Karnishovas Pat Garrity	S MADE SCHOOL Boston College St. John's Georgetown Boston College Boston College Boston College St. John's Seton Hall Pittsburgh Villanova St. John's St. John's St. John's Villanova Pittsburgh Georgetown Syracuse Notre Dame Notre Dame Villanova USF Syracuse St. John's Syracuse Pittsburgh Georgetown Syracuse St. John's Syracuse Pittsburgh Syracuse Pittsburgh Syracuse Pittsburgh Syracuse Pittsburgh Syracuse Pittsburgh Syracuse Pittsburgh Syracuse Roeorgetown Seton Hall Notre Dame	CAREER 1999-03 1994-98 1988-92 1993-97 1990-94 1981-85 1989-93 1984-88 2006-10 2011-15 1988-91 2000-03 1986-90 2006-10 1993-97 2007-10 2001-05 1994-98 1991-96 1992-96 1990-94 1995-98	YRS. 4 4 4 4 4 4 4 4 4 4 4 4 4 4 4 4 4 4 4	GP 62 72 72 68 54	FTM 449 402 402 387 381 370 362 334 330 329 323 314 310 308 307 299 295 286 281 279 277 276 276 270 271 271	.676
Michael Bradley FREE THROWS NAME Troy Bell Zendon Hamilton Alonzo Mourning Danya Abrams Bill Curley Chris Mullin Terry Dehere Charles Smith Scottie Reynolds D'Angelo Harrison Malik Sealy JayVaughn Pinkston Brian Shorter Mike Sweetney Derrick Coleman Luke Harangody Troy Murphy Jason Lawson Dominique Jones Hakim Warrick Felipe Lopez Lawrence Moten Jerry McCullough John Wallace Othella Harrington Arturas Karnishovas Pat Garrity Chris Smith	SCHOOL Boston College St. John's Georgetown Boston College Boston College Boston College St. John's Seton Hall Pittsburgh Villanova St. John's St. John's Villanova Pittsburgh Georgetown Syracuse Notre Dame Notre Dame Villanova USF Syracuse St. John's Syracuse Georgetown Syracuse Pittsburgh Syracuse Pittsburgh Syracuse Pittsburgh Syracuse Ceorgetown Syracuse Ceorgetown Syracuse Ceorgetown Syracuse Ceorgetown Syracuse Ceorgetown	CAREER 1999-03 1994-98 1988-92 1993-97 1990-94 1981-85 1989-93 1984-88 2006-10 2011-15 1988-91 2000-03 1986-90 2006-10 1998-01 1998-01 1993-97 2007-10 2001-05 1994-98 1991-96 1992-96 1992-96 1992-96 1995-98 1988-92	YRS. 4 4 4 4 4 4 4 4 4 4 4 4 4 4 4 4 4 4 4	GP 62 72 72 68 64 72 48 64 65 47 71 54 63 72 72 72 72 68 84 64 64 65 64 64 65 64 64	FTM 449 402 387 381 370 362 334 330 329 323 314 310 308 307 299 295 286 281 279 277 276 276 276 270 271 265	.676
Michael Bradley FREE THROWS NAME Troy Bell Zendon Hamilton Alonzo Mourning Danya Abrams Bill Curley Chris Mullin Terry Dehere Charles Smith Scottie Reynolds D'Angelo Harrison Malik Sealy JayVaughn Pinkston Brian Shorter Mike Sweetney Derrick Coleman Luke Harangody Troy Murphy Jason Lawson Dominique Jones Hakim Warrick Felipe Lopez Lawrence Moten Jerry McCullough John Wallace Othella Harrington Arturas Karnishovas Pat Garrity Chris Smith Ed Pinckney	SCHOOL Boston College St. John's Georgetown Boston College Boston College Boston College St. John's Seton Hall Pittsburgh Villanova St. John's St. John's St. John's Villanova Pittsburgh Georgetown Syracuse Notre Dame Notre Dame Villanova USF Syracuse St. John's Syracuse Georgetown Syracuse Pittsburgh Syracuse Pittsburgh Syracuse Connecticut Villanova	CAREER 1999-03 1994-98 1988-92 1993-97 1990-94 1981-85 1989-93 1984-88 2006-10 2011-15 1988-91 2000-03 1986-90 2006-10 1998-01 1993-97 2007-10 2001-05 1994-98 1991-96 1992-96 1990-94 1995-98 1988-92 1981-85	YRS. 4 4 4 4 4 4 4 4 4 4 4 4 4 4 4 4 4 4 4	GP 62 72 70 62 68 64 70 69 64 72 48 64 65 47 71 54 63 72 72 72 68 54 64 61	FTM 449 402 387 381 370 362 334 330 329 323 314 310 308 307 299 295 286 281 279 277 276 276 276 270 271 271 265 264	.676
Michael Bradley FREE THROWS NAME Troy Bell Zendon Hamilton Alonzo Mourning Danya Abrams Bill Curley Chris Mullin Terry Dehere Charles Smith Scottie Reynolds D'Angelo Harrison Malik Sealy JayVaughn Pinkston Brian Shorter Mike Sweetney Derrick Coleman Luke Harangody Troy Murphy Jason Lawson Dominique Jones Hakim Warrick Felipe Lopez Lawrence Moten Jerry McCullough John Wallace Othella Harrington Arturas Karnishovas Pat Garrity Chris Smith	SCHOOL Boston College St. John's Georgetown Boston College Boston College Boston College St. John's Seton Hall Pittsburgh Villanova St. John's St. John's Villanova Pittsburgh Georgetown Syracuse Notre Dame Notre Dame Villanova USF Syracuse St. John's Syracuse Georgetown Syracuse Pittsburgh Syracuse Pittsburgh Syracuse Pittsburgh Syracuse Ceorgetown Syracuse Ceorgetown Syracuse Ceorgetown Syracuse Ceorgetown Syracuse Ceorgetown	CAREER 1999-03 1994-98 1988-92 1993-97 1990-94 1981-85 1989-93 1984-88 2006-10 2011-15 1988-91 2000-03 1986-90 2006-10 1998-01 1998-01 1993-97 2007-10 2001-05 1994-98 1991-96 1992-96 1992-96 1992-96 1995-98 1988-92	YRS. 4 4 4 4 4 4 4 4 4 4 4 4 4 4 4 4 4 4 4	GP 62 72 72 68 64 72 48 64 65 47 71 54 63 72 72 72 72 68 84 64 64 65 64 64 65 64 64	FTM 449 402 387 381 370 362 334 330 329 323 314 310 308 307 299 295 286 281 279 277 276 276 276 270 271 265	.676
Michael Bradley FREE THROWS NAME Troy Bell Zendon Hamilton Alonzo Mourning Danya Abrams Bill Curley Chris Mullin Terry Dehere Charles Smith Scottie Reynolds D'Angelo Harrison Malik Sealy JayVaughn Pinkston Brian Shorter Mike Sweetney Derrick Coleman Luke Harangody Troy Murphy Jason Lawson Dominique Jones Hakim Warrick Felipe Lopez Lawrence Moten Jerry McCullough John Wallace Othella Harrington Arturas Karnishovas Pat Garrity Chris Smith Ed Pinckney Eric Murdock	SCHOOL SCHOOL Boston College St. John's Georgetown Boston College Boston College Boston College St. John's Seton Hall Pittsburgh Villanova St. John's St. John's St. John's Villanova Pittsburgh Georgetown Syracuse Notre Dame Notre Dame Villanova USF Syracuse St. John's Syracuse Pittsburgh Syracuse Georgetown Seton Hall Notre Dame Connecticut Villanova Providence	CAREER 1999-03 1994-98 1988-92 1993-97 1990-94 1981-85 1989-93 1984-88 2006-10 2011-15 1988-91 2000-03 1986-90 2006-10 1998-01 1998-01 1993-97 2007-10 2001-05 1994-98 1991-95 1991-96 1992-96 1992-96 1992-96 1990-94 1995-98 1988-92 1981-85	YRS. 4 4 4 4 4 4 4 4 4 4 4 4 4 4 4 4 4 4 4	GP 62 72 62 71 70 62 68 64 70 69 64 71 54 63 72 72 68 54 661 63	FTM 449 402 402 387 381 370 362 334 330 329 323 314 310 308 307 299 295 286 281 279 279 276 276 270 271 265 264 263	.676
Michael Bradley FREE THROWS NAME Troy Bell Zendon Hamilton Alonzo Mourning Danya Abrams Bill Curley Chris Mullin Terry Dehere Charles Smith Scottie Reynolds D'Angelo Harrison Malik Sealy JayVaughn Pinkston Brian Shorter Mike Sweetney Derrick Coleman Luke Harangody Troy Murphy Jason Lawson Dominique Jones Hakim Warrick Felipe Lopez Lawrence Moten Jerry McCullough John Wallace Othella Harrington Arturas Karnishovas Pat Garrity Chris Smith Ed Pinckney Eric Murdock Darryl Bryant D'Vauntes Smith-Rivera Rob Hodgson	SMADE SCHOOL Boston College St. John's Georgetown Boston College Boston College Boston College St. John's Seton Hall Pittsburgh Villanova St. John's Syracuse Notre Dame Notre Dame Villanova USF Syracuse St. John's Syracuse Pittsburgh Syracuse Georgetown Seton Hall Notre Dame Connecticut Villanova Providence West Virginia Georgetown Rutgers	CAREER 1999-03 1994-98 1988-92 1993-97 1990-94 1981-85 1989-93 1984-88 2006-10 2011-15 1988-92 2011-15 1988-92 2006-10 1998-01 1993-97 2007-10 2001-05 1994-98 1991-95 1991-96 1992-96 1992-96 1992-96 1990-94 1995-98 1988-92 1981-85 1987-91 2008-12	YRS. 4 4 4 4 4 4 4 4 4 4 4 4 4 4 4 4 4 4 4	GP 62 72 72 68 64 72 72 72 72 72 72 72 72 72 72 71 70	FTM 449 402 402 387 381 370 362 334 330 329 323 314 310 308 307 299 295 286 281 279 277 276 276 270 271 265 264 263 263 262 262	.676
Michael Bradley FREE THROWS NAME Troy Bell Zendon Hamilton Alonzo Mourning Danya Abrams Bill Curley Chris Mullin Terry Dehere Charles Smith Scottie Reynolds D'Angelo Harrison Malik Sealy JayVaughn Pinkston Brian Shorter Mike Sweetney Derrick Coleman Luke Harangody Troy Murphy Jason Lawson Dominique Jones Hakim Warrick Felipe Lopez Lawrence Moten Jerry McCullough John Wallace Othella Harrington Arturas Karnishovas Pat Garrity Chris Smith Ed Pinckney Eric Murdock Darryl Bryant D'Vauntes Smith-Rivera	SCHOOL Boston College St. John's Georgetown Boston College St. John's Georgetown Boston College Boston College St. John's Seton Hall Pittsburgh Villanova St. John's St. John's St. John's Villanova Pittsburgh Georgetown Syracuse Notre Dame Notre Dame Villanova USF Syracuse St. John's Syracuse Pittsburgh Georgetown Syracuse Georgetown Seton Hall Notre Dame Connecticut Villanova Providence West Virginia Georgetown	CAREER 1999-03 1994-98 1988-92 1993-97 1990-94 1981-85 1989-93 1984-88 2006-10 2011-15 1988-92 2011-15 1988-91 2000-03 1986-90 2006-10 1998-01 1993-97 2007-10 2001-05 1994-98 1991-96 1992-96 1990-94 1995-98 1988-92 1981-85 1987-91 2008-12 2012-16	YRS. 4 4 4 4 4 4 4 4 4 4 4 4 4 4 4 4 4 4 4	GP 62 72 62 71 70 62 68 64 72 48 64 65 47 72 72 72 72 68 54 64 61 63 72 71	FTM 449 402 402 387 381 370 362 334 330 329 323 314 310 308 307 299 295 286 281 279 277 276 276 276 276 270 271 271 265 264 263 263 262	.676

FREE THROW		2				
NAME	SCHOOL	YEARS	GP	FTA		
Zendon Hamilton	St. John's	1994-98	72	572		
Danya Abrams	Boston College	1993-97	71	565		
Alonzo Mourning	Georgetown	1988-92	62	532		
Troy Bell	Boston College	1999-03	62	516		
Bill Curley	Boston College	1990-94	70	483		
Charles Smith	Pittsburgh	1984-88	64	447		
Brian Shorter	Pittsburgh	1988-91	48	446		
Terry Dehere	Seton Hall	1989-93	68	446		
Malik Sealy	St. John's	1988-92	64	441		
Derrick Coleman	Syracuse	1986-90	64	438		
FREE THROW I	PERCENTA	GE (*Mir	nimum	25F	TM ner gar	ne)
NAME	SCHOOL	CAREER	YRS		FTM-FTA	PCT
Gerry McNamara	Syracuse	2002-06	4	64	199-217	.917
Gary Buchanan	Villanova	1999-03	4	63	179-196	.913
Sean Miller	Pittsburgh	1987-92	4	66	209-230	.909
Jason Matthews	Pittsburgh	1987-91	4	64	255-287	.889
Sharaud Curry	Providence	2005-10	4	66	197-224	.879
Ashton Gibbs	Pittsburgh	2008-12	4	69	175-199	.879
Troy Bell	Boston College	1999-03	4	62	449-516	.870
Chris Mullin	St. John's	1981-85	4	62	370-430	.861
Chris Thomas	Notre Dame	2001-05	4	64	256-299	.856
Haanif Cheatham	Marquette	2015-	1	18	59-69	.855
Dana Barros	Boston College	1985-89	4	64	252-295	.854
Dan Schayes	Syracuse	1979-81	2	20	91-107	.851
James Jones	Miami	1999-03	4	63	167-197	.848
Maalik Wayns	Villanova	2009-12	3	51	182-215	.847
Richard Hamilton	Connecticut	1996-99	3	53		.844
Greg Woodard	Villanova	1988-92	4	66		.842
Earl Kelley	Connecticut	1982-86	4	49		.839
D'Vauntes Smith-Rivera	Georgetown	2012-16	4	71	262-313	.837
Greg Harvey	St. John's	1987-90	2	30	100-120	.833
John Salmons	Miami	1998-01	4	66	196-236	.831
Allan Ray	Villanova	2002-06	4	63		.830
Davante Gardner	Marquette	2010-14	4	62		.828
Geoff Billett	Rutgers	1995-99	4 4	72	234-283	.826 .826
Matt Carroll Russ Smith	Notre Dame Louisville	1999-02 2010-13	3	63 45	161-195 151-183	.825
Johnny Hemsley	Miami	1996-00	4	60	153-186	.823
Lazar Hayward	Marquette	2006-10	4	70		.821
Scottie Reynolds	Villanova	2006-10	4	70	330-403	.819
Rob Hodgson	Rutgers	1995-99	4	70	262-320	.818
Kellen Dunham	Butler	2013-16	3	54	196-240	.817
Gerald Riley	Georgetown	2000-04	4	64	170-208	.817
Bryce Cotton	Providence	2010-14	4	71	247-303	.815
Carlton Screen	Providence	1986-90	4	62		.815
Khalid El-Amin	Connecticut	1997-00	3	52	131-161	.814
Corny Thompson	Connecticut	1979-82	3	34	143-176	.813
Terry Dehere	Seton Hall	1989-93	4	68	362-446	.812
Marcus Williams	Connecticut	2003-06	3	34	98-121	.810
Arturas Karnishovas	Seton Hall	1990-94	4	68	271-336	.807
Dan Callandrillo	Seton Hall	1979-82	3	34	199-247	.806
Michael Jackson	Georgetown	1982-86	4	62	178-221	.805
One-year Players		0005.65		1.0	50.50	0.55
Steve Novak	Marquette	2005-06	1	16	50-52	.962
Bernard Rencher	St. John's	1979-80	1	6	15-17	.882
Jonathan Hargett	West Virginia Louisville	2001-02	1	16	58-66	.879
Taquan Dean	Louisville	2005-06	1	14	44-51	.863

THREE-POINT FIELD GOALS MADE


NAME	SCHOOL	YEARS	GP	3FGM
Jeremy Hazell	Seton Hall	2007-11	68	201
Colin Falls	Notre Dame	2003-07	64	189
Gerry McNamara	Syracuse	2002-06	64	183
Steve Edwards	Miami	1992-96	72	178
Deonta Vaughn	Cincinnati	2006-10	70	172
Allan Ray	Villanova	2002-06	63	168
Gary Buchanan	Villanova	1999-03	63	167
Kerry Kittles	Villanova	1992-96	69	166
Terry Dehere	Seton Hall	1989-93	68	166
Troy Bell	Boston College	1999-03	62	165
Matt Carroll	Notre Dame	1999-03	63	159
Scottie Reynolds	Villanova	2006-10	70	159
Bryce Cotton	Providence	2010-14	71	156
Darius Lane	Seton Hall	1999-02	48	155
Geoff Billett	Rutgers	1995-99	72	154
D'Angelo Harrison	St. John's	2011-15	69	153
Chris Thomas	Notre Dame	2001-05	64	149
Ryan Arcidiacono	Villanova	2012-16	72	147
D'Vauntes Smith-Rivera	Georgetown	2012-16	71	147
Darius Rice	Miami	2000-04	61	147
Dana Barros	Boston College	1985-89	64	145
Andy Rautins	Syracuse	2005-10	63	143
Donnie McGrath	Providence	2002-06	63	142
Jamar Nutter	Seton Hall	2004-07	65	141
Chris Quinn	Notre Dame	2002-06	64	141
Ricky Shields	Rutgers	2001-05	64	141
Kyle McAlarney	Notre Dame	2005, 07-09	52	140
Jason Matthews	Pittsburgh	1987-91	64	139
Ashton Gibbs	Pittsburgh	2008-12	69	139
Colin Falls	Notre Dame	2003-06	48	135
Kevin Pittsnogle	West Virginia	2002-06	64	135
Rashad Anderson	Connecticut	2002-06	58	130
Lawrence Moten	Syracuse	1991-95	72	130
Richard Hamilton	Connecticut	1996-99	53	129
Ray Allen	Connecticut	1993-96	54	129

THREE-POINT FIELD GOALS ATTEMPTED

THREE-PUINT	LIELD GO	ALS AT	r. F. IAI	PTE
NAME	SCHOOL	CAREER	GP	3FGA
Jeremy Hazell	Seton Hall	2007-11	68	593
Gerry McNamara	Syracuse	2002-06	64	545
Deonta Vaughn	Cincinnati	2006-10	70	514
Steve Edwards	Miami	1992-96	72	508
Colin Falls	Note Dame	2003-07	64	466
Gary Buchanan	Villanova	1999-03	63	448
Troy Bell	Boston College	1999-03	62	446
Allan Ray	Villanova	2002-06	63	440
Chris Thomas	Notre Dame	2001-05	64	438
Terry Dehere	Seton Hall	1989-93	68	437
Darius Rice	Miami	2000-04	61	431
Bryce Cotton	Providence	2010-14	71	422
D'Angelo Harrison	St. John's	2011-15	69	419
Lawrence Moten	Syracuse	1991-95	72	415
Scottie Reynolds	Villanova	2006-10	70	413
Ricky Shields	Rutgers	2001-05	64	409
Geoff Billett	Rutgers	1995-99	72	407
Matt Carroll	Notre Dame	1999-03	63	406
Kerry Kittles	Villanova	1992-96	69	405
Darius Lane	Seton Hall	1999-02	48	404
Donnie McGrath	Providence	2002-06	63	392
Ryan Arcidiacono	Villanova	2012-16	72	381
Jamar Nutter	Seton Hall	2004-07	65	376
Andy Rautins	Syracuse	2005-10	63	372
Dana Barros	Boston College	1985-89	64	363
Jamel Thomas	Providence	1995-99	72	359
Shaheen Holloway	Seton Hall	1996-99	68	357
Patrick Beilein	West Virginia	2002-06	64	356
Andre Barrett	Seton Hall	2000-04	64	348
Levell Sanders	Seton Hall	1994-98	72	348
Richard Hamilton	Connecticut	1996-99	53	345
Ashton Gibbs	Pittsburgh	2008-12	69	343
Kevin Pittsnogle	West Virginia	2002-06	64	340
Will Walker	DePaul	2006-10	67	340
Darryl Bryant	West Virginia	2008-12	72	340

THREE-POINT FIELD GOAL PERCENTAGE

(*Minimum 1.5 3FGN	A per game: vears	indicate wh	en 3-po:	inter	was in effe	ct)
NAME	SCHOOL	CAREER	YRS		3FGM-FGA	PCT
Jason Matthews	Pittsburgh	1987-91	4	64	139-298	.466
Ryan Ayers	Notre Dame	2005-09	4	59	90-200	.455
Tim Abromaitis	Notre Dame	2007-11	3	39	88-201	.438
Chris Quinn	Notre Dame	2002-06	4	64	141-323	.437
Howard Eisley	Boston College	1990-94	4	70	110-253	.435
Brian Chase	Virginia Tech	2000-03	3	45	105-243	.432
Sterling Gibbs	Seton Hall	2013-15	2	33	66-154	.429
Albert Mouring	Connecticut	1997-01	4	58	96-225	.427
Alex Barlow	Butler	2013-15	2	36	61-144	.424
Kyle McAlarney	Notre Dame	2006-09	4	52	140-332	.422
Todd Billet	Rutgers	1999-01	2	32	98-233	.421
Ray Allen	Connecticut	1993-96	3	54	129-298	.420
Keith Friel	Notre Dame	1996-98	2	20	37-89	.416
Ronald Ramon	Pittsburgh	2004-08	4	65	119-287	.415
Doron Sheffer	Connecticut	1993-96	3	54	105-255	.412
Kerry Kittles	Villanova	1992-96	4	69	166-405	.410
Delray Brooks	Providence	1986-88	2	32	77-188	.410
Colin Falls	Notre Dame	2003-07	3	64	189-466	.406
Ashton Gibbs	Pittsburgh	2008-12	4	69	139-343	.405
Kyle Kuric	Louisville	2008-12	4	57	96-237	.405
Darius Johnson-Odom	. 4	2009-12	3	54	125-309	.405
Sean Miller	Pittsburgh	1987-92	4	66	117-291	.402
Jake Morton	Miami	1991-93	2	33	51-127	.401
Greg Woodard	Villanova	1988-92	4	66	102-255	.400
One-year Players	S					
Steve Novak	Marquette	2005-06	1	16	70-148	.473
Doug McDermott	Creighton	2013-14	1	18	50-108	.463
Rick Kreklow	Creighton	2014-15	1	17	33-73	.452
Ethan Wragge	Creighton	2013-14	1	18	50-110	.455
Damon Santiago	Rutgers	1995-96	1	18	53-120	.442
Luke Hancock	Louisville	2013-14	1	18	32-74	.432
Sean Connelly	Providence	1998-99	1	18	37-90	.411





ASSISTS							STEALS	
NAME	SCHOOL	CAREER	YRS.	GP	AVG.	Α	NAME SCHOOL	
Vincent Council	Providence	2009-13	4	71	6.4	454	John Linehan Providence	Э
Sherman Douglas	Syracuse	1985-89	4	61	7.0	426	Eric Murdock Providence	Э
Chris Thomas	Notre Dame	2001-05	4	64	6.4	413	Jerry McCullough Pittsburgh	
Sean Miller	Pittsburgh	1987-92	4	66	6.0	401	Jason Hart Syracuse	
Shaheen Holloway	Seton Hall	1996-00	4	68	5.9	398	Kevin Braswell Georgetow	n
Tory Jackson	Notre Dame	2006-10	4	70	5.6	392	Kerry Kittles Villanova	
Jason Hart	Syracuse	1996-00	4	70	5.6	389	Fuquan Edwin Seton Hall	l .
Brandin Knight	Pittsburgh	1999-03	4	64	5.9	375	Brandin Knight Pittsburgh	
Joey Brown	Georgetown	1990-94	4	69	5.3	364	Michael Adams Boston Co	lle
Kevin Braswell	Georgetown	1998-02	4	66	5.5	363	Troy Bell Boston Co	lle
Jerry McCullough	Pittsburgh	1991-96	4	70	5.1	360	Jerel McNeal Marquette	
Adrian Autry	Syracuse	1990-94	4	69	5.0	347	Scott Burrell Connectice	ut
Mark Jackson	St. John's	1983-87	4	64	5.3	342	Shaheen Holloway Seton Hall	J
Jason Buchanan	St. John's	1988-92	4	66	5.1	339	Allen Iverson Georgetow	'n
Kevin Ollie	Connecticut	1991-95	4	71	4.6	329	Joey Brown Georgetow	'n
Kevin Norris	Miami	1994-98	4	72	4.5	325	Vernon Jennings Miami	
Scoop Jardine	Syracuse	2007,09-1	2 4	70	4.6	323	Lawrence Moten Syracuse	
Dominic James	Marquette	2005-09	4	65	4.9	320	Vonteego Cummings Pittsburgh	
Dwayne Washington	Syracuse	1983-86	3	48	6.6	317	Jeremy Hazell Seton Hall	
Peyton Siva	Louisville	2009-13	4	72	6.6	315	Adrian Griffin Seton Hall	1
Taliek Brown	Connecticut	2000-04	4	60	5.3	315	Adrian Autry Syracuse	
Andre Barrett	Seton Hall	2000-04	4	64	4.9	312	Kevin Norris Miami	
Carl Krauser	Pittsburgh	2002-06	4	63	4.9	309	Paul Gause Seton Hall	1
Chris Howard	USF	2006-10	4	68	4.5	307	Dominic James Marquette	
Doron Sheffer	Connecticut	1993-96	3	54	5.7	306	Gerry McNamara Syracuse	
Darelle Porter	Pittsburgh	1987-91	4	64	4.7	301	Ricardo Greer Pittsburgh	
Vernon Jennings	Miami	1996-00	4	68	4.4	300	Damian Owens West Virgi	
Michael Jackson	Georgetown	1982-86	4	62	4.8	299	Malik Sealy St. John's	
Gerry McNamara	Syracuse	2002-06	4	64	4.7	299	Kris Dunn Providence	
Brandon Young	DePaul	2010-14	4	72	4.1	296	Levell Sanders Seton Hall	
Kenny Wilson	Villanova	1985-89	4	64	4.6	295	Alvin Williams Villanova	
Howard Eisley	Boston College	1990-94	4	70	4.2	294	Chris Mullin St. John's	
Duane Woodward	Boston College	1994-98	4	69	4.2	293	Kellii Taylor Pittsburgh	
Jordan Theodore	Seton Hall	2008-12	4	72	4.2	290	Duane Woodward Boston Co	
Vonteego Cummings	Pittsburgh	1995-99	4	62	4.6	290	Dualle Woodward Boston Co	IIE
John Celestand	Villanova	1995-99	4	70	4.0	290		
Joini Gelestand	villaliova	1333-33	4	70	4.1	230	STEALS AVERAGE	
ASSISTS AV	PD A CP						NAME SCHOOL	
ADDIDID AV							: Mike Moses St. John's	
		CAREER	VDC	CD	ACCICT	AVC	Mike Moses St. John's	
NAME	SCHOOL	CAREER	YRS.	GP	ASSIST.	AVG.	Allen Iverson Georgetow	n
NAME Marcus Williams	SCHOOL Connecticut	2003-06	3	34	276	8.1		
NAME Marcus Williams Sherman Douglas	SCHOOL Connecticut Syracuse	2003-06 1985-89	3	34 61	276 426	8.1 7.0	Allen Iverson Georgetow	е
NAME Marcus Williams Sherman Douglas God Shammgod	SCHOOL Connecticut Syracuse Providence	2003-06 1985-89 1995-97	3 4 2	34 61 35	276 426 241	8.1 7.0 6.9	Allen Iverson Georgetow John Linehan Providence	е
NAME Marcus Williams Sherman Douglas God Shammgod Maurice Watson Jr.	SCHOOL Connecticut Syracuse Providence Creighton	2003-06 1985-89 1995-97 2015-	3 4 2 1	34 61 35 18	276 426 241 121	8.1 7.0 6.9 6.7	Allen Iverson Georgetow John Linehan Providence Eric Murdock Providence	e e
NAME Marcus Williams Sherman Douglas God Shammgod Maurice Watson Jr. Dwayne Washington	SCHOOL Connecticut Syracuse Providence Creighton Syracuse	2003-06 1985-89 1995-97 2015- 1983-86	3 4 2 1 3	34 61 35 18 48	276 426 241 121 317	8.1 7.0 6.9 6.7 6.6	Allen Iverson Georgetow John Linehan Providence Eric Murdock Providence Marcus Hatten St. John's	e e elleg
NAME Marcus Williams Sherman Douglas God Shammgod Maurice Watson Jr. Dwayne Washington Chris Thomas	SCHOOL Connecticut Syracuse Providence Creighton Syracuse Notre Dame	2003-06 1985-89 1995-97 2015- 1983-86 2001-05	3 4 2 1 3 4	34 61 35 18 48 64	276 426 241 121 317 413	8.1 7.0 6.9 6.7 6.6 6.4	Allen Iverson Georgetow John Linehan Providence Eric Murdock Providence Marcus Hatten St. John's Michael Adams Boston Co	e e Ileg
NAME Marcus Williams Sherman Douglas God Shammgod Maurice Watson Jr. Dwayne Washington Chris Thomas Vincent Council	SCHOOL Connecticut Syracuse Providence Creighton Syracuse Notre Dame Providence	2003-06 1985-89 1995-97 2015- 1983-86 2001-05 2009-13	3 4 2 1 3 4	34 61 35 18 48 64 71	276 426 241 121 317 413 454	8.1 7.0 6.9 6.7 6.6 6.4 6.4	Allen Iverson Georgetow John Linehan Providence Eric Murdock Providence Marcus Hatten St. John's Michael Adams Boston Co Kevin Braswell Georgetow	e e Ileg
NAME Marcus Williams Sherman Douglas God Shammgod Maurice Watson Jr. Dwayne Washington Chris Thomas Vincent Council Abdul Abdullah	SCHOOL Connecticut Syracuse Providence Creighton Syracuse Notre Dame Providence Providence	2003-06 1985-89 1995-97 2015- 1983-86 2001-05 2009-13 1992-94	3 4 2 1 3 4 4 2	34 61 35 18 48 64 71 35	276 426 241 121 317 413 454 213	8.1 7.0 6.9 6.7 6.6 6.4 6.4 6.1	Allen Iverson Georgetow John Linehan Providence Eric Murdock Providence Marcus Hatten St. John's Michael Adams Boston Co Kevin Braswell Georgetow Jerry McCullough Pittsburgh Jason Hart Syracuse	e e illeg in
NAME Marcus Williams Sherman Douglas God Shammgod Maurice Watson Jr. Dwayne Washington Chris Thomas Vincent Council Abdul Abdullah Sean Miller	SCHOOL Connecticut Syracuse Providence Creighton Syracuse Notre Dame Providence Providence Prittsburgh	2003-06 1985-89 1995-97 2015- 1983-86 2001-05 2009-13 1992-94 1987-92	3 4 2 1 3 4 4 2 4	34 61 35 18 48 64 71 35 66	276 426 241 121 317 413 454 213 401	8.1 7.0 6.9 6.7 6.6 6.4 6.4 6.1 6.0	Allen Iverson Georgetow John Linehan Providence Eric Murdock Providence Marcus Hatten St. John's Michael Adams Boston Co Kevin Braswell Georgetow Jerry McCullough Pittsburgh Jason Hart Syracuse Kellii Taylor Pittsburgh	e e illeg in
NAME Marcus Williams Sherman Douglas God Shammgod Maurice Watson Jr. Dwayne Washington Chris Thomas Vincent Council Abdul Abdullah Sean Miller Dee Davis	SCHOOL Connecticut Syracuse Providence Creighton Syracuse Notre Dame Providence Providence Pittsburgh Xavier	2003-06 1985-89 1995-97 2015- 1983-86 2001-05 2009-13 1992-94 1987-92 2013-15	3 4 2 1 3 4 4 2 4 2	34 61 35 18 48 64 71 35 66 36	276 426 241 121 317 413 454 213 401 213	8.1 7.0 6.9 6.7 6.6 6.4 6.4 6.1 6.0 5.9	Allen Iverson Georgetow John Linehan Providence Eric Murdock Providence Marcus Hatten St. John's Michael Adams Boston Co Kevin Braswell Georgetow Jerry McCullough Pittsburgh Jason Hart Syracuse Kellii Taylor Pittsburgh Brandin Knight Pittsburgh	e e olleg on i
NAME Marcus Williams Sherman Douglas God Shammgod Maurice Watson Jr. Dwayne Washington Chris Thomas Vincent Council Abdul Abdullah Sean Miller Dee Davis Brandin Knight	SCHOOL Connecticut Syracuse Providence Creighton Syracuse Notre Dame Providence Providence Providence Pittsburgh Xavier Pittsburgh	2003-06 1985-89 1995-97 2015- 1983-86 2001-05 2009-13 1992-94 1987-92 2013-15 1999-03	3 4 2 1 3 4 4 2 4 2 4	34 61 35 18 48 64 71 35 66 36 64	276 426 241 121 317 413 454 213 401 213 375	8.1 7.0 6.9 6.7 6.6 6.4 6.4 6.1 6.0 5.9	Allen Iverson Georgetow John Linehan Providence Eric Murdock Providence Marcus Hatten St. John's Michael Adams Boston Co Kevin Braswell Georgetow Jerry McCullough Pittsburgh Jason Hart Syracuse Kellii Taylor Pittsburgh Brandin Knight Pittsburgh Troy Bell Boston Co	e e illeg in i
MAME Marcus Williams Sherman Douglas God Shammgod Maurice Watson Jr. Dwayne Washington Chris Thomas Vincent Council Abdul Abdullah Sean Miller Dee Davis Brandin Knight Shaheen Holloway	SCHOOL Connecticut Syracuse Providence Creighton Syracuse Notre Dame Providence Providence Providence Pittsburgh Xavier Pittsburgh Seton Hall	2003-06 1985-89 1995-97 2015- 1983-86 2001-05 2009-13 1992-94 1987-92 2013-15 1999-03 1996-00	3 4 2 1 3 4 4 2 4 2 4 2 4	34 61 35 18 48 64 71 35 66 36 64 68	276 426 241 121 317 413 454 213 401 213 375 398	8.1 7.0 6.9 6.7 6.6 6.4 6.4 6.1 6.0 5.9 5.9	Allen Iverson Georgetow John Linehan Providence Eric Murdock Providence Marcus Hatten St. John's Michael Adams Boston Co Kevin Braswell Georgetow Jerry McCullough Pittsburgh Jason Hart Syracuse Kellii Taylor Pittsburgh Brandin Knight Pittsburgh Troy Bell Boston Co Scott Burrell Connectice	e e illeg in i
MAME Marcus Williams Sherman Douglas God Shammgod Maurice Watson Jr. Dwayne Washington Chris Thomas Vincent Council Abdul Abdullah Sean Miller Dee Davis Brandin Knight Shaheen Holloway Doron Sheffer	SCHOOL Connecticut Syracuse Providence Creighton Syracuse Notre Dame Providence Providence Providence Pittsburgh Xavier Pittsburgh Seton Hall Connecticut	2003-06 1985-89 1995-97 2015- 1983-86 2001-05 2009-13 1992-94 1987-92 2013-15 1999-03 1996-00 1993-96	3 4 2 1 3 4 4 2 4 2 4 2 4 3	34 61 35 18 48 64 71 35 66 36 64 68 54	276 426 241 121 317 413 454 213 401 213 375 398 306	8.1 7.0 6.9 6.7 6.6 6.4 6.1 6.0 5.9 5.9 5.9	Allen Iverson Georgetow John Linehan Providence Eric Murdock Providence Marcus Hatten St. John's Michael Adams Boston Co Kevin Braswell Georgetow Jerry McCullough Pittsburgh Jason Hart Syracuse Kellii Taylor Pittsburgh Brandin Knight Pittsburgh Troy Bell Boston Co Scott Burrell Connectici Kerry Kittles Villanova	e e illeg in i
MAME Marcus Williams Sherman Douglas God Shammgod Maurice Watson Jr. Dwayne Washington Chris Thomas Vincent Council Abdul Abdullah Sean Miller Dee Davis Brandin Knight Shaheen Holloway Doron Sheffer Stewart Granger	SCHOOL Connecticut Syracuse Providence Creighton Syracuse Notre Dame Providence Providence Prittsburgh Xavier Pittsburgh Seton Hall Connecticut Villanova	2003-06 1985-89 1995-97 2015- 1983-86 2001-05 2009-13 1992-94 1987-92 2013-15 1999-03 1996-00	3 4 2 1 3 4 4 2 4 2 4 2 4 3 3 3 3	34 61 35 18 48 64 71 35 66 36 64 68 54 44	276 426 241 121 317 413 454 213 401 213 375 398 306 250	8.1 7.0 6.9 6.7 6.6 6.4 6.1 6.0 5.9 5.9 5.9 5.7	Allen Iverson Georgetow John Linehan Providence Eric Murdock Providence Marcus Hatten St. John's Michael Adams Boston Co Kevin Braswell Georgetow Jerry McCullough Pittsburgh Jason Hart Syracuse Kellii Taylor Pittsburgh Brandin Knight Pittsburgh Troy Bell Boston Co Scott Burrell Connectici Kerry Kittles Villanova Dwayne Washington	e e illeg in i
MAME Marcus Williams Sherman Douglas God Shammgod Maurice Watson Jr. Dwayne Washington Chris Thomas Vincent Council Abdul Abdullah Sean Miller Dee Davis Brandin Knight Shaheen Holloway Doron Sheffer	SCHOOL Connecticut Syracuse Providence Creighton Syracuse Notre Dame Providence Providence Providence Pittsburgh Xavier Pittsburgh Seton Hall Connecticut	2003-06 1985-89 1995-97 2015- 1983-86 2001-05 2009-13 1992-94 1987-92 2013-15 1999-03 1996-00 1993-96	3 4 2 1 3 4 4 2 4 2 4 2 4 3	34 61 35 18 48 64 71 35 66 36 64 68 54	276 426 241 121 317 413 454 213 401 213 375 398 306	8.1 7.0 6.9 6.7 6.6 6.4 6.1 6.0 5.9 5.9 5.9	Allen Iverson Georgetow John Linehan Providence Eric Murdock Providence Marcus Hatten St. John's Michael Adams Boston Co Kevin Braswell Georgetow Jerry McCullough Pittsburgh Jason Hart Syracuse Kellii Taylor Pittsburgh Brandin Knight Pittsburgh Troy Bell Boston Co Scott Burrell Connecticu Kerry Kittles Villanova Dwayne Washington Syracuse Eddie Moss Syracuse	e e vn i i ut
MAME Marcus Williams Sherman Douglas God Shammgod Maurice Watson Jr. Dwayne Washington Chris Thomas Vincent Council Abdul Abdullah Sean Miller Dee Davis Brandin Knight Shaheen Holloway Doron Sheffer Stewart Granger	SCHOOL Connecticut Syracuse Providence Creighton Syracuse Notre Dame Providence Providence Prittsburgh Xavier Pittsburgh Seton Hall Connecticut Villanova	2003-06 1985-89 1995-97 2015- 1983-86 2001-05 2009-13 1992-94 1987-92 2013-15 1999-03 1996-00 1993-96 1980-83	3 4 2 1 3 4 4 2 4 2 4 2 4 3 3 3 3	34 61 35 18 48 64 71 35 66 36 64 68 54 44	276 426 241 121 317 413 454 213 401 213 375 398 306 250	8.1 7.0 6.9 6.7 6.6 6.4 6.1 6.0 5.9 5.9 5.9 5.7	Allen Iverson Georgetow John Linehan Providence Eric Murdock Providence Marcus Hatten St. John's Michael Adams Boston Co Kevin Braswell Georgetow Jerry McCullough Pittsburgh Jason Hart Syracuse Kellii Taylor Pittsburgh Brandin Knight Pittsburgh Troy Bell Boston Co Scott Burrell Connectici Kerry Kittles Villanova Dwayne Washington Syracuse Eddie Moss Syracuse Dan Callandrillo Seton Hall	e e illeg in i i illeg ut
NAME Marcus Williams Sherman Douglas God Shammgod Maurice Watson Jr. Dwayne Washington Chris Thomas Vincent Council Abdul Abdullah Sean Miller Dee Davis Brandin Knight Shaheen Holloway Doron Sheffer Stewart Granger Jerian Grant	SCHOOL Connecticut Syracuse Providence Creighton Syracuse Notre Dame Providence Providence Prittsburgh Xavier Pittsburgh Seton Hall Connecticut Villanova Notre Dame	2003-06 1985-89 1995-97 2015- 1983-86 2001-05 2009-13 1992-94 1987-92 2013-15 1999-03 1996-00 1993-96 1980-83 2011-13	3 4 2 1 3 4 4 2 4 2 4 4 2 4 3 3 3 2	34 61 35 18 48 64 71 35 66 36 64 68 54 44 36	276 426 241 121 317 413 454 213 401 213 375 398 306 250 203	8.1 7.0 6.9 6.7 6.6 6.4 6.1 6.0 5.9 5.9 5.7 5.7 5.6	Allen Iverson Georgetow John Linehan Providence Eric Murdock Providence Marcus Hatten St. John's Michael Adams Boston Co Kevin Braswell Georgetow Jerry McCullough Pittsburgh Jason Hart Syracuse Kellii Taylor Pittsburgh Brandin Knight Pittsburgh Troy Bell Boston Co Scott Burrell Connectici Kerry Kittles Uillanova Dwayne Washington Eddie Moss Syracuse Dan Callandrillo Seton Hall Paul Gause Seton Hall	e e villeg vin i i i illeg ut
MAME Marcus Williams Sherman Douglas God Shammgod Maurice Watson Jr. Dwayne Washington Chris Thomas Vincent Council Abdul Abdullah Sean Miller Dee Davis Brandin Knight Shaheen Holloway Doron Sheffer Stewart Granger Jerian Grant Jason Hart	SCHOOL Connecticut Syracuse Providence Creighton Syracuse Notre Dame Providence Providence Providence Pittsburgh Xavier Pittsburgh Seton Hall Connecticut Villanova Notre Dame Syracuse	2003-06 1985-89 1995-97 2015- 1983-86 2001-05 2009-13 1992-94 1987-92 2013-15 1999-03 1996-00 1993-96 1980-83 2011-13 1996-00	3 4 2 1 3 4 4 2 4 2 4 4 3 3 3 4 4 4 4 2 4 4 4 4	34 61 35 18 48 64 71 35 66 36 64 68 54 44 36 70	276 426 241 121 317 413 454 213 401 213 375 398 306 250 203 389	8.1 7.0 6.9 6.7 6.6 6.4 6.1 6.0 5.9 5.9 5.7 5.7 5.6 5.6	Allen Iverson Georgetow John Linehan Providence Eric Murdock Providence Marcus Hatten St. John's Michael Adams Boston Co Kevin Braswell Georgetow Jerry McCullough Pittsburgh Jason Hart Syracuse Kellii Taylor Pittsburgh Brandin Knight Pittsburgh Troy Bell Boston Co Scott Burrell Connectice Kerry Kittles Villanova Dwayne Washington Syracuse Eddie Moss Syracuse Dan Callandrillo Seton Hall Paul Gause Seton Hall	e e e illeg in i i illeg ut
MAME Marcus Williams Sherman Douglas God Shammgod Maurice Watson Jr. Dwayne Washington Chris Thomas Vincent Council Abdul Abdullah Sean Miller Dee Davis Brandin Knight Shaheen Holloway Doron Sheffer Stewart Granger Jerian Grant Jason Hart Billy Culbertson	SCHOOL Connecticut Syracuse Providence Creighton Syracuse Notre Dame Providence Providence Pittsburgh Xavier Pittsburgh Seton Hall Connecticut Villanova Notre Dame Syracuse Pittsburgh	2003-06 1985-89 1995-97 2015- 1983-86 2001-05 2009-13 1992-94 1987-92 2013-15 1999-03 1996-00 1993-96 1980-83 2011-13 1996-00 1982-84	3 4 2 1 3 4 4 2 4 2 4 3 3 3 2 4 4 2 4 2 4 2 4 2	34 61 35 18 48 64 71 35 66 36 64 68 54 44 36 70 32	276 426 241 121 317 413 454 213 401 213 375 398 306 250 203 389 178	8.1 7.0 6.9 6.7 6.6 6.4 6.4 6.1 6.0 5.9 5.9 5.9 5.7 5.7 5.6 5.6	Allen Iverson Georgetow John Linehan Providence Eric Murdock Providence Marcus Hatten St. John's Michael Adams Boston Co Kevin Braswell Georgetow Jerry McCullough Pittsburgh Jason Hart Syracuse Kellii Taylor Pittsburgh Brandin Knight Pittsburgh Troy Bell Boston Co Scott Burrell Connectici Kerry Kittles Villanova Dwayne Washington Eddie Moss Syracuse Dan Callandrillo Seton Hall Paul Gause Seton Hall Fuquan Edwin Seton Hall Damian Owens West Virgin	e e illeg in i i illeg ut
MAME Marcus Williams Sherman Douglas God Shammgod Maurice Watson Jr. Dwayne Washington Chris Thomas Vincent Council Abdul Abdullah Sean Miller Dee Davis Brandin Knight Shaheen Holloway Doron Sheffer Stewart Granger Jerian Grant Jason Hart Billy Culbertson Tory Jackson	SCHOOL Connecticut Syracuse Providence Creighton Syracuse Notre Dame Providence Providence Providence Providence Pittsburgh Xavier Pittsburgh Seton Hall Connecticut Villanova Notre Dame Syracuse Pittsburgh Notre Dame USF	2003-06 1985-89 1995-97 2015- 1983-86 2001-05 2009-13 1992-94 1987-92 2013-15 1996-00 1993-96 1980-83 2011-13 1996-00 1982-84 2006-10	3 4 2 1 3 4 4 2 4 2 4 3 3 3 2 4 4 4 2 4 4 2 4 4 4 4	34 61 35 18 48 64 71 35 66 36 64 68 54 44 36 70 32 70	276 426 241 121 317 413 454 213 401 213 375 398 306 250 203 389 178 392	8.1 7.0 6.9 6.7 6.6 6.4 6.4 6.1 6.0 5.9 5.9 5.7 5.7 5.6 5.6 5.6	Allen Iverson Georgetow John Linehan Providence Eric Murdock Providence Marcus Hatten St. John's Michael Adams Boston Co Kevin Braswell Georgetow Jerry McCullough Pittsburgh Jason Hart Syracuse Kellii Taylor Pittsburgh Brandin Knight Pittsburgh Troy Bell Boston Co Scott Burrell Connectict Kerry Kittles Villanova Dwayne Washington Eddie Moss Syracuse Dan Callandrillo Seton Hall Paul Gause Seton Hall Fuquan Edwin Seton Hall Damian Owens West Virgil	e e vn i i i illeg ut
MAME Marcus Williams Sherman Douglas God Shammgod Maurice Watson Jr. Dwayne Washington Chris Thomas Vincent Council Abdul Abdullah Sean Miller Dee Davis Brandin Knight Shaheen Holloway Doron Sheffer Stewart Granger Jerian Grant Jason Hart Billy Culbertson Tory Jackson Anthony Collins	SCHOOL Connecticut Syracuse Providence Creighton Syracuse Notre Dame Providence Providence Providence Providence Pittsburgh Xavier Pittsburgh Seton Hall Connecticut Villanova Notre Dame Syracuse Pittsburgh Notre Dame	2003-06 1985-89 1995-97 2015- 1983-86 2001-05 2009-13 1992-94 1987-92 2013-15 1996-00 1993-96 1980-83 2011-13 1996-00 1982-84 2006-10 2011-13	3 4 2 1 3 4 4 2 4 2 4 3 3 2 4 4 2 4 2 4 2 4 2 4	34 61 35 18 48 64 71 35 66 36 64 44 36 70 32 70 36	276 426 241 121 317 413 454 213 401 213 375 398 306 250 203 389 178 392 198	8.1 7.0 6.9 6.7 6.6 6.4 6.4 6.1 6.0 5.9 5.9 5.7 5.7 5.6 5.6 5.6 5.6	Allen Iverson Georgetow John Linehan Providence Eric Murdock Providence Marcus Hatten St. John's Michael Adams Boston Co Kevin Braswell Georgetow Jerry McCullough Pittsburgh Jason Hart Syracuse Kellii Taylor Pittsburgh Brandin Knight Pittsburgh Troy Bell Boston Co Scott Burrell Connectici Kerry Kittles Villanova Dwayne Washington Eddie Moss Syracuse Dan Callandrillo Seton Hall Paul Gause Seton Hall Fuquan Edwin Seton Hall Damian Owens West Virgi Jerel McNeal Marquette Kris Dunn Providence	e e vn i i i illeg ut
MAME Marcus Williams Sherman Douglas God Shammgod Maurice Watson Jr. Dwayne Washington Chris Thomas Vincent Council Abdul Abdullah Sean Miller Dee Davis Brandin Knight Shaheen Holloway Doron Sheffer Stewart Granger Jerian Grant Jason Hart Billy Culbertson Tory Jackson Anthony Collins Kevin Braswell	SCHOOL Connecticut Syracuse Providence Creighton Syracuse Notre Dame Providence Providence Providence Providence Pittsburgh Xavier Pittsburgh Seton Hall Connecticut Villanova Notre Dame Syracuse Pittsburgh Notre Dame USF Georgetown	2003-06 1985-89 1995-97 2015- 1983-86 2001-05 2009-13 1992-94 1987-92 2013-15 1999-03 1996-00 1983-96 1980-83 2011-13 1996-00 1982-84 2006-10 2011-13 1998-02 1979-81	3 4 2 1 3 4 4 2 4 2 4 3 3 2 4 4 2 4 2 4 2 4 2 4	34 61 35 18 48 64 71 35 66 36 64 44 36 70 32 70 36 66	276 426 241 121 317 413 454 213 401 213 375 398 306 250 203 389 178 392 198 363 108	8.1 7.0 6.9 6.7 6.6 6.4 6.1 6.0 5.9 5.9 5.7 5.7 5.6 5.6 5.6 5.5 5.5	Allen Iverson Georgetow John Linehan Providence Eric Murdock Providence Marcus Hatten St. John's Michael Adams Boston Co Kevin Braswell Georgetow Jerry McCullough Pittsburgh Jason Hart Syracuse Kellii Taylor Pittsburgh Brandin Knight Pittsburgh Troy Bell Boston Co Scott Burrell Connecticu Kerry Kittles Villanova Dwayne Washington Syracuse Eddie Moss Syracuse Dan Callandrillo Seton Hall Paul Gause Seton Hall Fuquan Edwin Seton Hall Damian Owens West Virgi Jerel McNeal Marquette Kris Dunn Providence Billy Owens	e e e illeg i i i i i i i i i i i i i i i i i i i
MAME Marcus Williams Sherman Douglas God Shammgod Maurice Watson Jr. Dwayne Washington Chris Thomas Vincent Council Abdul Abdullah Sean Miller Dee Davis Brandin Knight Shaheen Holloway Doron Sheffer Stewart Granger Jerian Grant Jason Hart Billy Culbertson Tory Jackson Anthony Collins Kevin Braswell Eddie Moss Kris Dunn	SCHOOL Connecticut Syracuse Providence Creighton Syracuse Notre Dame Providence Providence Pittsburgh Xavier Pittsburgh Seton Hall Connecticut Villanova Notre Dame Syracuse Pittsburgh Notre Dame USF Georgetown Syracuse Providence	2003-06 1985-89 1995-97 2015- 1983-86 2001-05 2009-13 1992-94 1987-92 2013-15 1999-03 1996-00 1993-96 1980-83 2011-13 1996-00 1982-84 2006-10 2011-13 1998-02	3 4 2 1 3 4 4 2 4 2 4 2 4 2 4 2 4 2 4 2 4 2 4 2	34 61 35 18 48 64 71 35 66 36 64 44 44 43 67 70 36 66 20 54	276 426 241 121 317 413 454 213 401 213 375 398 306 250 203 389 178 392 198 363 108 286	8.1 7.0 6.9 6.7 6.6 6.4 6.1 6.0 5.9 5.9 5.7 5.6 5.6 5.6 5.5 5.5 5.5	Allen Iverson Georgetow John Linehan Providence Eric Murdock Providence Marcus Hatten St. John's Michael Adams Boston Co Kevin Braswell Georgetow Jerry McCullough Pittsburgh Jason Hart Syracuse Kellii Taylor Pittsburgh Brandin Knight Pittsburgh Troy Bell Boston Co Scott Burrell Connectice Kerry Kittles Villanova Dwayne Washington Eddie Moss Syracuse Dan Callandrillo Seton Hall Paul Gause Seton Hall Fuquan Edwin Seton Hall Damian Owens West Virgi Jerel McNeal Marquette Kris Dunn Providence Billy Owens Marvis 'Bootsy'	e e e lleg rn i i lleg ut l l nia
MAME Marcus Williams Sherman Douglas God Shammgod Maurice Watson Jr. Dwayne Washington Chris Thomas Vincent Council Abdul Abdullah Sean Miller Dee Davis Brandin Knight Shaheen Holloway Doron Sheffer Stewart Granger Jerian Grant Jason Hart Billy Culbertson Tory Jackson Anthony Collins Kevin Braswell Eddie Moss	SCHOOL Connecticut Syracuse Providence Creighton Syracuse Notre Dame Providence Providence Providence Pittsburgh Xavier Pittsburgh Seton Hall Connecticut Villanova Notre Dame Syracuse Pittsburgh Notre Dame USF Georgetown Syracuse Providence Connecticut	2003-06 1985-89 1995-97 2015- 1983-86 2001-05 2009-13 1992-94 1987-92 2013-15 1996-00 1993-96 1980-83 2011-13 1996-00 1982-84 2006-10 2011-13 1998-02 201979-81 2012-16 2000-04	3 4 2 1 3 4 4 2 4 2 4 3 3 2 4 2 4 2 4 2 4 2 4 2	34 61 35 18 48 64 71 35 66 36 64 44 44 44 47 36 70 32 70 36 66 20	276 426 241 121 317 413 454 213 401 213 375 398 306 250 203 389 178 392 198 363 108 286 315	8.1 7.0 6.9 6.7 6.6 6.4 6.4 6.1 6.0 5.9 5.9 5.7 5.6 5.6 5.6 5.5 5.5 5.5 5.5	Allen Iverson Georgetow John Linehan Providence Eric Murdock Providence Marcus Hatten St. John's Michael Adams Boston Co Kevin Braswell Georgetow Jerry McCullough Pittsburgh Jason Hart Syracuse Kellii Taylor Pittsburgh Brandin Knight Pittsburgh Troy Bell Boston Co Scott Burrell Connectici Kerry Kittles Villanova Dwayne Washington Eddie Moss Syracuse Dan Callandrillo Seton Hall Paul Gause Seton Hall Fuquan Edwin Seton Hall Damian Owens West Virgi Jerel McNeal Marquette Kris Dunn Billy Owens Marvis 'Bootsy' Thornton St. John's	e e e e e e e e e e e e e e e e e e e
MAME Marcus Williams Sherman Douglas God Shammgod Maurice Watson Jr. Dwayne Washington Chris Thomas Vincent Council Abdul Abdullah Sean Miller Dee Davis Brandin Knight Shaheen Holloway Doron Sheffer Stewart Granger Jerian Grant Jason Hart Billy Culbertson Tory Jackson Anthony Collins Kevin Braswell Eddie Moss Kris Dunn Taliek Brown Joey Brown	SCHOOL Connecticut Syracuse Providence Creighton Syracuse Notre Dame Providence Providence Providence Providence Pittsburgh Xavier Pittsburgh Seton Hall Connecticut Villanova Notre Dame Syracuse Pittsburgh Notre Dame USF Georgetown Syracuse Providence Connecticut Georgetown	2003-06 1985-89 1995-97 2015- 1983-86 2001-05 2009-13 1992-94 1987-92 2013-15 1996-00 1993-96 1980-83 2011-13 1996-00 1982-84 2006-10 2011-13 1998-02 1979-81 2012-16 2000-04 1990-94	3 4 2 1 3 4 4 2 4 2 4 3 3 2 4 2 4 2 4 2 4 2 4 2	34 61 35 18 48 64 71 35 66 64 68 54 44 36 70 32 70 36 66 60 60 60 60 60 60 60 60 60 60 60 60	276 426 241 121 317 413 454 213 401 213 375 398 306 250 203 389 178 392 198 363 108 286 315 364	8.1 7.0 6.9 6.7 6.6 6.4 6.4 6.1 6.0 5.9 5.9 5.7 5.7 5.6 5.6 5.6 5.5 5.5 5.3	Allen Iverson John Linehan Providence Eric Murdock Marcus Hatten Michael Adams Michael Adams Moston Co Kevin Braswell Jerry McCullough Jason Hart Kellii Taylor Brandin Knight Troy Bell Boston Co Scott Burrell Kerry Kittles Dan Callandrillo Paul Gause Dan Callandrillo Paul Gause Dan Callandrillo Paul Gause Dan Callandrillo Paul Gause Seton Hall Damian Owens Marvis 'Bootsy' Thornton St. John's God Shammgod Marcuselted Brovidence Serosed Brovidence B	e e e e e e e e e e e e e e e e e e e
MAME Marcus Williams Sherman Douglas God Shammgod Maurice Watson Jr. Dwayne Washington Chris Thomas Vincent Council Abdul Abdullah Sean Miller Dee Davis Brandin Knight Shaheen Holloway Doron Sheffer Stewart Granger Jerian Grant Jason Hart Billy Culbertson Tory Jackson Anthony Collins Kevin Braswell Eddie Moss Kris Dunn Taliek Brown Joey Brown Mark Jackson	SCHOOL Connecticut Syracuse Providence Creighton Syracuse Notre Dame Providence Providence Providence Providence Providence Pittsburgh Xavier Pittsburgh Seton Hall Connecticut Villanova Notre Dame Syracuse Pittsburgh Notre Dame USF Georgetown Syracuse Providence Connecticut Georgetown St. John's	2003-06 1985-89 1995-97 2015- 1983-86 2001-05 2009-13 1992-94 1987-92 2013-15 1996-00 1993-96 1980-83 2011-13 1996-00 1982-84 2006-10 2011-13 1998-02 1979-81 2012-16 2000-04 1990-94 1983-87	3 4 2 1 3 4 4 2 4 2 4 2 4 2 4 2 4 2 4 2 4 2 4 2	34 61 35 18 48 64 71 35 66 64 68 54 44 44 47 70 36 66 20 54 60 69 64	276 426 241 121 317 413 454 213 401 213 375 398 306 250 203 389 178 392 198 363 108 286 315 364 342	8.1 7.0 6.9 6.7 6.6 6.4 6.1 6.0 5.9 5.9 5.7 5.7 5.6 5.6 5.5 5.5 5.5 5.3 5.3	Allen Iverson Georgetow John Linehan Providence Eric Murdock Providence Marcus Hatten St. John's Michael Adams Boston Co Kevin Braswell Georgetow Jerry McCullough Pittsburgh Jason Hart Syracuse Kellii Taylor Pittsburgh Brandin Knight Pittsburgh Troy Bell Boston Co Scott Burrell Connectici Kerry Kittles Villanova Dwayne Washington Eddie Moss Syracuse Dan Callandrillo Seton Hall Paul Gause Seton Hall Fuquan Edwin Seton Hall Damian Owens West Virgi Jerel McNeal Marquette Kris Dunn Billy Owens Marvis 'Bootsy' Thornton St. John's	e e e e e e e e e e e e e e e e e e e
MAME Marcus Williams Sherman Douglas God Shammgod Maurice Watson Jr. Dwayne Washington Chris Thomas Vincent Council Abdul Abdullah Sean Miller Dee Davis Brandin Knight Shaheen Holloway Doron Sheffer Stewart Granger Jerian Grant Jason Hart Billy Culbertson Tory Jackson Anthony Collins Kevin Braswell Eddie Moss Kris Dunn Taliek Brown Joey Brown	SCHOOL Connecticut Syracuse Providence Creighton Syracuse Notre Dame Providence Providence Providence Providence Pittsburgh Xavier Pittsburgh Seton Hall Connecticut Villanova Notre Dame Syracuse Pittsburgh Notre Dame USF Georgetown Syracuse Providence Connecticut Georgetown	2003-06 1985-89 1995-97 2015- 1983-86 2001-05 2009-13 1992-94 1987-92 2013-15 1999-03 1996-00 1993-96 1980-83 2011-13 1996-00 2011-13 1998-02 1979-81 2012-16 2000-04 1990-94 1983-87 1991-96	3 4 2 1 3 4 4 2 4 2 4 3 3 2 4 2 4 2 4 2 4 2 4 2	34 61 35 18 48 64 71 35 66 64 68 54 44 36 70 32 70 36 66 60 60 60 60 60 60 60 60 60 60 60 60	276 426 241 121 317 413 454 213 401 213 375 398 306 250 203 389 178 392 198 363 108 286 315 364 342 360	8.1 7.0 6.9 6.7 6.6 6.4 6.4 6.1 6.0 5.9 5.9 5.7 5.7 5.6 5.6 5.6 5.5 5.5 5.3	Allen Iverson John Linehan Providence Eric Murdock Marcus Hatten Michael Adams Moston Co Kevin Braswell Jerry McCullough Jason Hart Kellii Taylor Brandin Knight Troy Bell Scott Burrell Kerry Kittles Dwayne Washington Eddie Moss Dan Callandrillo Paul Gause Fuquan Edwin Damian Owens Marvis 'Bootsy' Thornton God Shammgod Jae Crowder Marquette Marcus Hatten Marcuette Marquette	e e e e e e e e e e e e e e e e e e e
MAME Marcus Williams Sherman Douglas God Shammgod Maurice Watson Jr. Dwayne Washington Chris Thomas Vincent Council Abdul Abdullah Sean Miller Dee Davis Brandin Knight Shaheen Holloway Doron Sheffer Stewart Granger Jerian Grant Jason Hart Billy Culbertson Tory Jackson Anthony Collins Kevin Braswell Eddie Moss Kris Dunn Taliek Brown Joey Brown Mark Jackson Jerry McCullough	SCHOOL Connecticut Syracuse Providence Creighton Syracuse Notre Dame Providence Providence Providence Providence Pittsburgh Xavier Pittsburgh Seton Hall Connecticut Villanova Notre Dame Syracuse Pittsburgh Notre Dame USF Georgetown Syracuse Providence Connecticut Georgetown St. John's Pittsburgh	2003-06 1985-89 1995-97 2015- 1983-86 2001-05 2009-13 1992-94 1987-92 2013-15 1996-00 1993-96 1980-83 2011-13 1996-00 1982-84 2006-10 2011-13 1998-02 1979-81 2012-16 2000-04 1990-94 1983-87	3 4 2 1 3 4 4 2 4 2 4 2 4 2 4 2 4 2 4 2 4 2 4 2	34 61 35 18 48 47 71 35 66 63 66 64 44 36 70 36 66 20 54 69 69 64 70	276 426 241 121 317 413 454 213 401 213 375 398 306 250 203 389 178 392 198 363 108 286 315 364 342	8.1 7.0 6.9 6.7 6.6 6.4 6.1 6.0 5.9 5.9 5.7 5.7 5.6 5.6 5.5 5.5 5.4 5.3 5.3 5.3 5.3	Allen Iverson John Linehan Providence Eric Murdock Marcus Hatten Michael Adams Moston Co Kevin Braswell Jerry McCullough Jason Hart Wellii Taylor Brandin Knight Troy Bell Scott Burrell Kerry Kittles Dwayne Washington Eddie Moss Dan Callandrillo Paul Gause Dan Callandrillo Paul Gause Seton Hall Damian Owens Marquette Kris Dunn Billy Owens Marvis 'Bootsy' Thornton God Shammgod Jae Crowder Drevear Players Michael Arovidence Marquette Marquette One-year Players	e e e e e e e e
MAME Marcus Williams Sherman Douglas God Shammgod Maurice Watson Jr. Dwayne Washington Chris Thomas Vincent Council Abdul Abdullah Sean Miller Dee Davis Brandin Knight Shaheen Holloway Doron Sheffer Stewart Granger Jerian Grant Jason Hart Billy Culbertson Tory Jackson Anthony Collins Kevin Braswell Eddie Moss Kris Dunn Taliek Brown Joey Brown Mark Jackson Jerry McCullough Jason Buchanan	SCHOOL Connecticut Syracuse Providence Creighton Syracuse Notre Dame Providence Providence Providence Pittsburgh Sation Seton Hall Connecticut Villanova Notre Dame Syracuse Pittsburgh Notre Dame USF Georgetown Syracuse Providence Connecticut Georgetown St. John's Pittsburgh St. John's	2003-06 1985-89 1995-97 2015- 1983-86 2001-05 2009-13 1992-94 1987-92 2013-15 1999-03 1996-00 1993-96 1980-83 2011-13 1996-00 2011-13 1998-02 1979-81 2012-16 2000-04 1990-94 1983-87 1991-96	3 4 2 1 3 4 4 2 4 2 4 2 4 2 4 2 4 2 4 2 4 2 4 2	34 61 35 18 48 47 71 35 66 63 66 64 44 36 70 36 66 20 54 69 69 64 70	276 426 241 121 317 413 454 213 401 213 375 398 306 250 203 389 178 392 198 363 108 286 315 364 342 360	8.1 7.0 6.9 6.7 6.6 6.4 6.1 6.0 5.9 5.9 5.7 5.7 5.6 5.6 5.5 5.5 5.4 5.3 5.3 5.3 5.3	Allen Iverson Georgetow John Linehan Providence Eric Murdock Providence Marcus Hatten St. John's Michael Adams Boston Co Kevin Braswell Georgetow Jerry McCullough Pittsburgh Jason Hart Syracuse Kellii Taylor Pittsburgh Troy Bell Boston Co Scott Burrell Connectice Kerry Kittles Villanova Dwayne Washington Eddie Moss Syracuse Dan Callandrillo Seton Hall Paul Gause Seton Hall Fuquan Edwin Seton Hall Damian Owens West Virgi Jerel McNeal Marquette Kris Dunn Providence Billy Owens Marvis 'Bootsy' Thornton St. John's God Shammgod Providence Jae Crowder Players Nadav Henefeld Connectice	e e e e e e e e e e e e e e e e e e e
MAME Marcus Williams Sherman Douglas God Shammgod Maurice Watson Jr. Dwayne Washington Chris Thomas Vincent Council Abdul Abdullah Sean Miller Dee Davis Brandin Knight Shaheen Holloway Doron Sheffer Stewart Granger Jerian Grant Jason Hart Billy Culbertson Tory Jackson Anthony Collins Kevin Braswell Eddie Moss Kris Dunn Taliek Brown Joey Brown Mark Jackson Jerry McCullough Jason Buchanan	SCHOOL Connecticut Syracuse Providence Creighton Syracuse Notre Dame Providence Providence Providence Pittsburgh Sation Hall Connecticut Villanova Notre Dame Syracuse Pittsburgh Notre Dame USF Georgetown Syracuse Providence Connecticut Georgetown St. John's Pittsburgh St. John's	2003-06 1985-89 1995-97 2015- 1983-86 2001-05 2009-13 1992-94 1987-92 2013-15 1996-00 1993-96 1980-83 2011-13 1996-00 2011-13 1998-02 1979-81 2012-16 2000-04 1990-94 1983-87	3 4 2 1 3 4 4 2 4 2 4 2 4 2 4 2 4 2 4 2 4 2 4	34 61 35 18 48 64 71 35 66 63 64 44 43 66 70 32 70 36 66 20 69 64 70 66	276 426 241 121 317 413 454 213 401 213 375 398 306 250 203 389 178 392 198 363 108 286 315 364 342 360 339	8.1 7.0 6.9 6.7 6.6 6.4 6.4 6.1 6.0 5.9 5.9 5.7 5.6 5.6 5.6 5.5 5.4 5.3 5.3 5.3 5.3 5.1	Allen Iverson John Linehan Providence Eric Murdock Providence Marcus Hatten Michael Adams Michael Mich	e e e e e e e e e e e e e e e e e e e
Mame Marcus Williams Sherman Douglas God Shammgod Maurice Watson Jr. Dwayne Washington Chris Thomas Vincent Council Abdul Abdullah Sean Miller Dee Davis Brandin Knight Shaheen Holloway Doron Sheffer Stewart Granger Jerian Grant Jason Hart Billy Culbertson Tory Jackson Anthony Collins Kevin Braswell Eddie Moss Kris Dunn Taliek Brown Joey Brown Mark Jackson Jerry McCullough Jason Buchanan One-year player Omar Cook	SCHOOL Connecticut Syracuse Providence Creighton Syracuse Notre Dame Providence Providence Providence Providence Pittsburgh Saton Hall Connecticut Villanova Notre Dame Syracuse Pittsburgh Notre Dame USF Georgetown Syracuse Providence Connecticut Georgetown St. John's Pittsburgh St. John's	2003-06 1985-89 1995-97 2015- 1983-86 2001-05 2009-13 1992-94 1987-92 2013-15 1996-00 1993-96 1980-83 2011-13 1996-00 1982-84 2006-10 2011-13 1998-02 1979-81 2012-16 2000-04 1990-94 1983-87 1991-96	3 4 2 1 3 4 4 2 4 2 4 2 4 2 4 2 4 2 4 2 4 2 4 4 2 4	34 61 35 18 48 48 64 71 35 66 63 66 44 44 36 67 70 36 66 20 69 64 70 66 66 66 66 66 66 66 66 66 66 66 66 66	276 426 241 121 317 413 454 213 401 213 375 398 306 250 203 389 178 392 198 363 108 286 315 364 342 360 339	8.1 7.0 6.9 6.7 6.6 6.4 6.4 6.1 6.0 5.9 5.9 5.7 5.7 5.6 5.6 5.6 5.5 5.5 5.3 5.3 5.3 5.3	Allen Iverson John Linehan Providence Eric Murdock Providence Marcus Hatten Michael Adams Michael Adams Michael Adams Moreus Harten Jerry McCullough Jerry McCullough Jason Hart Syracuse Kellii Taylor Brandin Knight Troy Bell Boston Co Scott Burrell Connectici Kerry Kittles Villanova Dwayne Washington Eddie Moss Dan Callandrillo Paul Gause Dan Callandrillo Paul Gause Seton Hall Damian Owens Jerel McNeal Kris Dunn Billy Owens Marvis 'Bootsy' Thornton St. John's God Shammgod Jae Crowder Nadav Henefeld Bernard Rencher Jerowiednece St. John's Gonnectici St. John's Gone-year Players Nadav Henefeld Bernard Rencher Jerowiednece St. John's Gonnectici St. John's Gonnectici St. John's Gone-year Players Nadav Henefeld Bernard Rencher Jerowiednece St. John's Gonnectici St. John's Gonnectici	e e e e e e e e e e e e e e e e e e e
MAME Marcus Williams Sherman Douglas God Shammgod Maurice Watson Jr. Dwayne Washington Chris Thomas Vincent Council Abdul Abdullah Sean Miller Dee Davis Brandin Knight Shaheen Holloway Doron Sheffer Stewart Granger Jerian Grant Jason Hart Billy Culbertson Tory Jackson Anthony Collins Kevin Braswell Eddie Moss Kris Dunn Taliek Brown Joey Brown Mark Jackson Jerry McCullough Jason Buchanan One-year player Omar Cook Kenny Brunner	SCHOOL Connecticut Syracuse Providence Creighton Syracuse Notre Dame Providence Providence Providence Providence Providence Providence Pittsburgh Seton Hall Connecticut Villanova Notre Dame Syracuse Pittsburgh Notre Dame USF Georgetown Syracuse Providence Connecticut Georgetown St. John's Pittsburgh St. John's St. John's Georgetown	2003-06 1985-89 1995-97 2015- 1983-86 2001-05 2009-13 1992-94 1987-92 2013-15 1996-00 1993-96 1980-83 2011-13 1996-00 1982-84 2006-10 2011-13 1998-02 1979-81 2012-16 2000-04 1990-94 1983-87 1991-96 1988-92	3 4 2 1 3 4 4 2 4 2 4 2 4 2 4 2 4 2 4 2 4 2 4 2	34 61 35 18 48 48 64 71 35 66 63 66 64 44 43 66 70 32 70 36 66 69 64 70 66 66 66 66 66 66 66 66 66 66 66 66 66	276 426 241 121 317 413 454 213 401 213 375 398 306 250 203 389 178 392 198 363 108 286 315 364 342 360 339	8.1 7.0 6.9 6.7 6.6 6.4 6.1 6.0 5.9 5.9 5.7 5.7 5.6 5.6 5.5 5.5 5.3 5.3 5.3 5.3 5.1	Allen Iverson John Linehan Providence Eric Murdock Marcus Hatten Michael Adams Michael Adams Moston Co Kevin Braswell Jerry McCullough Jason Hart Kellii Taylor Brandin Knight Troy Bell Boston Co Scott Burrell Kerry Kittles Dan Callandrillo Paul Gause Dan Callandrillo Paul Gause Dan Callandrillo Seton Hall Damian Owens Jerel McNeal Marquette Kris Dunn Billy Owens Marvis 'Bootsy' Thornton St. John's God Shammgod Jae Crowder Dre-year Players Nadav Henefeld Bernard Rencher St. John's Jerome Scott Miami John Duren Georgetow	e e e e e e e e e e e e e e e e e e e
MAME Marcus Williams Sherman Douglas God Shammgod Maurice Watson Jr. Dwayne Washington Chris Thomas Vincent Council Abdul Abdullah Sean Miller Dee Davis Brandin Knight Shaheen Holloway Doron Sheffer Stewart Granger Jerian Grant Jason Hart Billy Culbertson Tory Jackson Anthony Collins Kevin Braswell Eddie Moss Kris Dunn Taliek Brown Joey Brown Mark Jackson Jerry McCullough Jason Buchanan One-year player Omar Cook Kenny Brunner John Duren	SCHOOL Connecticut Syracuse Providence Creighton Syracuse Notre Dame Providence Providence Providence Providence Providence Providence Pittsburgh Seton Hall Connecticut Villanova Notre Dame Syracuse Pittsburgh Notre Dame USF Georgetown Syracuse Providence Connecticut Georgetown St. John's Pittsburgh St. John's Georgetown Georgetown Georgetown Georgetown Georgetown Georgetown	2003-06 1985-89 1995-97 2015- 1983-86 2001-05 2009-13 1992-94 1987-92 2013-15 1996-00 1993-96 1980-83 2011-13 1996-00 1982-84 2006-10 2011-13 1998-02 1979-81 2012-16 2000-04 1983-87 1991-96 1988-92	3 4 2 1 3 4 4 2 4 2 4 2 4 2 4 2 4 2 4 2 4 2 4 2	34 61 35 18 48 48 71 35 66 63 66 64 44 36 70 36 66 20 54 60 69 64 70 66	276 426 241 121 317 413 454 213 401 213 375 398 306 250 203 389 178 392 198 363 108 286 315 364 342 360 339	8.1 7.0 6.9 6.7 6.6 6.4 6.1 6.0 5.9 5.9 5.7 5.7 5.6 5.6 5.5 5.5 5.3 5.3 5.3 5.3 5.1 5.1	Allen Iverson John Linehan Providence Eric Murdock Marcus Hatten Michael Adams Michael Adams Moston Co Kevin Braswell Jerry McCullough Jason Hart Syracuse Kellii Taylor Brandin Knight Troy Bell Boston Co Scott Burrell Kerry Kittles Dayayne Washington Eddie Moss Dan Callandrillo Paul Gause Dan Callandrillo Paul Gause Seton Hall Paul Gause Jerel McNeal Fuquan Edwin Jerel McNeal Kris Dunn Billy Owens Marvis 'Bootsy' Thornton St. John's God Shammgod Jae Crowder Dne-year Players Nadav Henefeld Bernard Rencher Jerome Scott Miami John Duren Georgetow Syracuse St. John's Jerome Scott Miami John Duren Georgetow Syracuse	e e e e e e e e ut
MAME Marcus Williams Sherman Douglas God Shammgod Maurice Watson Jr. Dwayne Washington Chris Thomas Vincent Council Abdul Abdullah Sean Miller Dee Davis Brandin Knight Shaheen Holloway Doron Sheffer Stewart Granger Jerian Grant Jason Hart Billy Culbertson Tory Jackson Anthony Collins Kevin Braswell Eddie Moss Kris Dunn Taliek Brown Joey Brown Mark Jackson Jerry McCullough Jason Buchanan One-year player Omar Cook Kenny Brunner	SCHOOL Connecticut Syracuse Providence Creighton Syracuse Notre Dame Providence Providence Providence Providence Providence Providence Pittsburgh Seton Hall Connecticut Villanova Notre Dame Syracuse Pittsburgh Notre Dame USF Georgetown Syracuse Providence Connecticut Georgetown St. John's Pittsburgh St. John's St. John's Georgetown	2003-06 1985-89 1995-97 2015- 1983-86 2001-05 2009-13 1992-94 1987-92 2013-15 1996-00 1993-96 1980-83 2011-13 1996-00 1982-84 2006-10 2011-13 1998-02 1979-81 2012-16 2000-04 1990-94 1983-87 1991-96 1988-92	3 4 2 1 3 4 4 2 4 2 4 2 4 2 4 2 4 2 4 2 4 2 4 2	34 61 35 18 48 48 64 71 35 66 63 66 64 44 43 66 70 32 70 36 66 69 64 70 66 66 66 66 66 66 66 66 66 66 66 66 66	276 426 241 121 317 413 454 213 401 213 375 398 306 250 203 389 178 392 198 363 108 286 315 364 342 360 339	8.1 7.0 6.9 6.7 6.6 6.4 6.1 6.0 5.9 5.9 5.7 5.7 5.6 5.6 5.5 5.5 5.3 5.3 5.3 5.3 5.1	Allen Iverson John Linehan Providence Eric Murdock Marcus Hatten Michael Adams Michael Adams Moston Co Kevin Braswell Jerry McCullough Jason Hart Kellii Taylor Brandin Knight Troy Bell Boston Co Scott Burrell Kerry Kittles Dan Callandrillo Paul Gause Dan Callandrillo Paul Gause Dan Callandrillo Seton Hall Damian Owens Jerel McNeal Marquette Kris Dunn Billy Owens Marvis 'Bootsy' Thornton St. John's God Shammgod Jae Crowder Dre-year Players Nadav Henefeld Bernard Rencher St. John's Jerome Scott Miami John Duren Georgetow	e e e e e e e e ut

STEALS							
NAME	SCHOOL	CAREER	YRS.	GP	AVG.	STLS	
John Linehan	Providence	1997-02	4	68	3.3	226	
Eric Murdock	Providence	1987-91	4	63	3.1	197	
lerry McCullough	Pittsburgh	1991-96	4 4	70 70	2.5	174	
lason Hart Kevin Braswell	Syracuse Georgetown	1996-00 1998-02	4	66	2.4 2.5	168 165	
Kerry Kittles	Villanova	1992-96	4	69	2.3	156	
Fuguan Edwin	Seton Hall	2010-14	4	70	2.2	153	
Brandin Knight	Pittsburgh	1999-03	4	64	2.3	149	
Michael Adams	Boston College	1981-85	4	58	2.6	148	
Troy Bell	Boston College	1999-03	4	62	2.3	144	
lerel McNeal	Marquette	2005-09	4	66	2.1	141	
Scott Burrell	Connecticut	1989-93	4	61	2.3	138	
Shaheen Holloway	Seton Hall	1996-00	4	68	1.9	131	
Allen Iverson	Georgetown	1994-96	2	36	3.6	131	
loey Brown	Georgetown	1990-94	4 4	69	1.9	131	
/ernon Jennings _awrence Moten	Miami Syracuse	1996-00 1991-95	4	68 72	1.9 1.8	130 129	
/onteego Cummings	Pittsburgh	1995-99	4	62	2.1	128	
leremy Hazell	Seton Hall	2007-11	4	68	1.9	127	
Adrian Griffin	Seton Hall	1992-96	4	72	1.7	125	
Adrian Autry	Syracuse	1990-94	4	69	1.8	123	
Kevin Norris	Miami	1994-98	4	72	1.7	122	
Paul Gause	Seton Hall	2005-09	4	54	2.2	121	
Dominic James	Marquette	2005-09	4	65	1.9	120	
Gerry McNamara	Syracuse	2002-06	4	64	1.9	119	
Ricardo Greer	Pittsburgh	1997-01	4	67	1.7	118	
Damian Owens	West Virginia	1995-98	3	54	2.2	117	
Malik Sealy	St. John's Providence	1988-92	4	64	1.8	116	
Kris Dunn ∟evell Sanders	Seton Hall	2012-16 1994-98	3 4	54 72	2.1 1.6	115 115	
Alvin Williams	Villanova	1994-96	4	71	1.6	115	
Chris Mullin	St. John's	1981-85	4	62	1.8	113	
Kellii Taylor	Pittsburgh	1996-00	4	47	2.4	112	
Duane Woodward	Boston College	1994-98	4	69	1.6	112	
STEALS AVE	PACE						
TINUD MAN	ILAUL						
NAME	SCHOOL	CARFFR	VRS	GP	STEALS	ΔVG	
NAME Mike Moses	SCHOOL St. John's	CAREER 1983-85	YRS .	GP 32	STEALS 125	AVG. 3.91	
NAME Mike Moses Allen Iverson	St. John's	CAREER 1983-85 1994-96	YRS. 2 2	GP 32 36	125 131	AVG. 3.91 3.64	
Mike Moses		1983-85	2	32	125	3.91	
Mike Moses Allen Iverson	St. John's Georgetown	1983-85 1994-96	2	32 36	125 131	3.91 3.64	
Mike Moses Allen Iverson Iohn Linehan Eric Murdock Marcus Hatten	St. John's Georgetown Providence Providence St. John's	1983-85 1994-96 1997-02	2 2 4 4 2	32 36 68 63 32	125 131 226 197 94	3.91 3.64 3.32 3.13 2.94	
Mike Moses Allen Iverson Iohn Linehan Eric Murdock Marcus Hatten Michael Adams	St. John's Georgetown Providence Providence St. John's Boston College	1983-85 1994-96 1997-02 1987-91 2001-03 1981-85	2 2 4 4 2 4	32 36 68 63 32 58	125 131 226 197 94 148	3.91 3.64 3.32 3.13 2.94 2.55	
Mike Moses Allen Iverson Iohn Linehan Eric Murdock Marcus Hatten Michael Adams Kevin Braswell	St. John's Georgetown Providence Providence St. John's Boston College Georgetown	1983-85 1994-96 1997-02 1987-91 2001-03 1981-85 1998-02	2 2 4 4 2 4	32 36 68 63 32 58 66	125 131 226 197 94 148 165	3.91 3.64 3.32 3.13 2.94 2.55 2.50	
Mike Moses Allen Iverson Iohn Linehan Eric Murdock Marcus Hatten Michael Adams (evin Braswell Ierry McCullough	St. John's Georgetown Providence Providence St. John's Boston College Georgetown Pittsburgh	1983-85 1994-96 1997-02 1987-91 2001-03 1981-85 1998-02 1991-96	2 2 4 4 2 4 4 4	32 36 68 63 32 58 66 70	125 131 226 197 94 148 165 174	3.91 3.64 3.32 3.13 2.94 2.55 2.50 2.48	
Mike Moses Allen Iverson John Linehan Eric Murdock Marcus Hatten Michael Adams Kevin Braswell Jerry McCullough Jason Hart	St. John's Georgetown Providence Providence St. John's Boston College Georgetown Pittsburgh Syracuse	1983-85 1994-96 1997-02 1987-91 2001-03 1981-85 1998-02 1991-96 1996-00	2 4 4 2 4 4 4 4	32 36 68 63 32 58 66 70	125 131 226 197 94 148 165 174 168	3.91 3.64 3.32 3.13 2.94 2.55 2.50 2.48 2.40	
Mike Moses Allen Iverson John Linehan Eric Murdock Marcus Hatten Michael Adams Kevin Braswell Jerry McCullough Jason Hart Kellii Taylor	St. John's Georgetown Providence Providence St. John's Boston College Georgetown Pittsburgh Syracuse Pittsburgh	1983-85 1994-96 1997-02 1987-91 2001-03 1981-85 1998-02 1991-96 1996-00 1996-00	2 4 4 2 4 4 4 4 4	32 36 68 63 32 58 66 70 70 47	125 131 226 197 94 148 165 174 168 112	3.91 3.64 3.32 3.13 2.94 2.55 2.50 2.48 2.40 2.38	
Mike Moses Allen Iverson John Linehan Eric Murdock Marcus Hatten Michael Adams Kevin Braswell Jerry McCullough Jason Hart Kellii Taylor Brandin Knight	St. John's Georgetown Providence Providence St. John's Boston College Georgetown Pittsburgh Syracuse Pittsburgh Pittsburgh	1983-85 1994-96 1997-02 1987-91 2001-03 1981-85 1998-02 1991-96 1996-00 1996-00 1999-03	2 2 4 4 2 4 4 4 4 4 4	32 36 68 63 32 58 66 70 70 47 64	125 131 226 197 94 148 165 174 168 112 149	3.91 3.64 3.32 3.13 2.94 2.55 2.50 2.48 2.40 2.38 2.33	
Mike Moses Allen Iverson Iohn Linehan Eric Murdock Marcus Hatten Michael Adams Kevin Braswell Ierry McCullough Iason Hart Kellii Taylor Brandin Knight Froy Bell	St. John's Georgetown Providence Providence St. John's Boston College Georgetown Pittsburgh Syracuse Pittsburgh Pittsburgh Boston College	1983-85 1994-96 1997-02 1987-91 2001-03 1981-85 1998-02 1991-96 1996-00 1996-00 1999-03 1999-03	2 2 4 4 2 4 4 4 4 4 4 4 4	32 36 68 63 32 58 66 70 70 47 64 62	125 131 226 197 94 148 165 174 168 112 149	3.91 3.64 3.32 3.13 2.94 2.55 2.50 2.48 2.40 2.38 2.33 2.32	
Mike Moses Allen Iverson John Linehan Eric Murdock Marcus Hatten Michael Adams Kevin Braswell Jerry McCullough Jason Hart Kellii Taylor Brandin Knight Froy Bell Scott Burrell	St. John's Georgetown Providence Providence St. John's Boston College Georgetown Pittsburgh Syracuse Pittsburgh Pittsburgh Boston College Connecticut	1983-85 1994-96 1997-02 1987-91 2001-03 1981-85 1998-02 1991-96 1996-00 1996-00 1999-03 1999-03 1989-93	2 2 4 4 2 4 4 4 4 4 4 4 4 4	32 36 68 63 32 58 66 70 70 47 64 62 61	125 131 226 197 94 148 165 174 168 112 149 144	3.91 3.64 3.32 3.13 2.94 2.55 2.50 2.48 2.40 2.38 2.33 2.32 2.26	
Mike Moses Allen Iverson John Linehan Eric Murdock Marcus Hatten Michael Adams Kevin Braswell Jerry McCullough Jason Hart Kellii Taylor Brandin Knight Froy Bell Scott Burrell Kerry Kittles	St. John's Georgetown Providence Providence St. John's Boston College Georgetown Pittsburgh Syracuse Pittsburgh Pittsburgh Boston College	1983-85 1994-96 1997-02 1987-91 2001-03 1981-85 1998-02 1991-96 1996-00 1996-00 1999-03 1999-03	2 2 4 4 2 4 4 4 4 4 4 4 4	32 36 68 63 32 58 66 70 70 47 64 62	125 131 226 197 94 148 165 174 168 112 149	3.91 3.64 3.32 3.13 2.94 2.55 2.50 2.48 2.40 2.38 2.33 2.32	
Mike Moses Allen Iverson John Linehan Eric Murdock Marcus Hatten Michael Adams Kevin Braswell Jerry McCullough Jason Hart Kellii Taylor Brandin Knight Froy Bell Scott Burrell	St. John's Georgetown Providence Providence St. John's Boston College Georgetown Pittsburgh Syracuse Pittsburgh Pittsburgh Boston College Connecticut Villanova	1983-85 1994-96 1997-02 1987-91 2001-03 1981-85 1998-02 1991-96 1996-00 1996-00 1999-03 1999-03 1999-03	2 2 4 4 2 4 4 4 4 4 4 4 4 4	32 36 68 63 32 58 66 70 70 47 64 62 61 69	125 131 226 197 94 148 165 174 168 112 149 144 138 156	3.91 3.64 3.32 3.13 2.94 2.55 2.50 2.48 2.40 2.38 2.33 2.32 2.26 2.26	
Mike Moses Allen Iverson John Linehan Eric Murdock Marcus Hatten Michael Adams Kevin Braswell Jerry McCullough Jason Hart Kellii Taylor Brandin Knight Froy Bell Scott Burrell Kerry Kittles Dwayne Washington Eddie Moss Dan Callandrillo	St. John's Georgetown Providence Providence St. John's Boston College Georgetown Pittsburgh Syracuse Pittsburgh Pittsburgh Boston College Connecticut Villanova Syracuse	1983-85 1994-96 1997-02 1987-91 2001-03 1981-85 1998-02 1991-96 1996-00 1996-00 1999-03 1999-03 1999-03 1999-93 1992-96 1983-86 1979-81 1979-82	2 2 4 4 2 4 4 4 4 4 4 4 4 4 4 3 2 3 3 2 3	32 36 68 63 32 58 66 70 70 47 64 62 61 69 48	125 131 226 197 94 148 165 174 168 112 149 144 138 156 108 45 76	3.91 3.64 3.32 3.13 2.94 2.55 2.50 2.48 2.40 2.38 2.33 2.32 2.26 2.26 2.25 2.25 2.25	
Mike Moses Allen Iverson John Linehan Eric Murdock Marcus Hatten Michael Adams Kevin Braswell Jerry McCullough Jason Hart Kellii Taylor Brandin Knight Froy Bell Scott Burrell Kerry Kittles Dwayne Washington Eddie Moss Dan Callandrillo Paul Gause	St. John's Georgetown Providence Providence St. John's Boston College Georgetown Pittsburgh Syracuse Pittsburgh Boston College Connecticut Villanova Syracuse Syracuse Seton Hall	1983-85 1994-96 1997-02 1987-91 2001-03 1981-85 1998-02 1991-96 1996-00 1996-00 1999-03 1999-03 1999-03 1999-96 1983-86 1979-81 1979-82 2005-09	2 2 4 4 2 4 4 4 4 4 4 4 4 4 4 4 4 4 4 4	32 36 68 63 32 58 66 70 47 64 62 61 69 48 20 34 54	125 131 226 197 94 148 165 174 168 112 149 144 138 156 108 45 76 121	3.91 3.64 3.32 3.13 2.94 2.55 2.50 2.48 2.40 2.38 2.32 2.26 2.26 2.25 2.25 2.25 2.24 2.24	
Mike Moses Allen Iverson John Linehan Eric Murdock Marcus Hatten Michael Adams Kevin Braswell Jerry McCullough Jason Hart Kellii Taylor Brandin Knight Froy Bell Scott Burrell Kerry Kittles Dwayne Washington Eddie Moss Dan Callandrillo Paul Gause Fuquan Edwin	St. John's Georgetown Providence Providence St. John's Boston College Georgetown Pittsburgh Syracuse Pittsburgh Pittsburgh Boston College Connecticut Villanova Syracuse Syracuse Syracuse Seton Hall Seton Hall	1983-85 1994-96 1997-02 1987-91 2001-03 1981-85 1998-02 1991-96 1996-00 1999-03 1999-03 1999-03 1999-96 1983-86 1979-81 1979-82 2005-09 2010-14	2 2 4 4 2 4 4 4 4 4 4 4 4 4 4 4 4 4 4 4	32 36 68 63 32 58 66 70 47 64 62 61 69 48 20 34 54	125 131 226 197 94 148 165 174 168 112 149 144 138 156 108 45 76 121 153	3.91 3.64 3.32 3.13 2.94 2.55 2.50 2.48 2.40 2.38 2.33 2.22 2.26 2.25 2.25 2.25 2.24 2.24 2.19	
Mike Moses Allen Iverson John Linehan Eric Murdock Marcus Hatten Michael Adams Kevin Braswell Jerry McCullough Jason Hart Kellii Taylor Brandin Knight Froy Bell Kerry Kittles Dwayne Washington Eddie Moss Dan Callandrillo Paul Gause Fuquan Edwin Damian Owens	St. John's Georgetown Providence Providence St. John's Boston College Georgetown Pittsburgh Syracuse Pittsburgh Pittsburgh Boston College Connecticut Villanova Syracuse Syracuse Syracuse Seton Hall Seton Hall Seton Hall	1983-85 1994-96 1997-02 1987-91 2001-03 1981-85 1998-02 1991-96 1996-00 1999-03 1999-03 1999-03 1999-03 1999-03 1999-03 1999-03 1999-03 1999-03 1999-03 1999-03 1999-03	2 2 4 4 2 4 4 4 4 4 4 4 4 4 4 3 2 3 4 4 3 4 4 3 3 4 4 3 3 4 4 3 3 4 4 3 4 4 3 3 4 4 4 3 3 4 4 3 3 4 4 4 3 3 4 4 4 3 3 3 4 4 4 3 3 3 3 4 4 3 3 3 3 4 4 3 3 3 3 3 4 4 3	32 36 68 63 32 58 66 70 70 47 64 62 61 69 48 20 34 54 70 54	125 131 226 197 94 148 165 174 168 112 149 144 138 156 108 45 76 121 153 117	3.91 3.64 3.32 3.13 2.94 2.55 2.50 2.48 2.40 2.38 2.32 2.26 2.25 2.25 2.25 2.24 2.24 2.19 2.17	
Mike Moses Allen Iverson John Linehan Eric Murdock Marcus Hatten Michael Adams Kevin Braswell Jerry McCullough Jason Hart Kellii Taylor Brandin Knight Froy Bell Scott Burrell Kerry Kittles Dwayne Washington Eddie Moss Dan Callandrillo Paul Gause Fuquan Edwin Damian Owens Jerel McNeal	St. John's Georgetown Providence Providence St. John's Boston College Georgetown Pittsburgh Syracuse Pittsburgh Pittsburgh Boston College Connecticut Villanova Syracuse Syracuse Seton Hall Seton Hall Seton Hall West Virginia Marquette	1983-85 1994-96 1997-02 1987-91 2001-03 1981-85 1998-02 1991-96 1996-00 1996-00 1999-03 1999-03 1999-03 1999-81 1979-82 2005-09 2010-14 1995-98 2005-09	2 2 4 4 4 4 4 4 4 4 4 4 4 4 4 4 4 4 4 4	32 36 68 63 32 58 66 70 70 47 64 62 61 69 48 20 34 54 70 54 66	125 131 226 197 94 148 165 174 168 112 149 144 138 156 108 45 76 121 153 117 141	3.91 3.64 3.32 3.13 2.94 2.55 2.50 2.48 2.40 2.38 2.32 2.26 2.25 2.25 2.25 2.24 2.19 2.17 2.14	
Mike Moses Allen Iverson John Linehan Eric Murdock Marcus Hatten Michael Adams (evin Braswell Jerry McCullough Jason Hart Kellii Taylor Brandin Knight Groy Bell Scott Burrell Kerry Kittles Dwayne Washington Eddie Moss Dan Callandrillo Paul Gause Fuquan Edwin Damian Owens Jerel McNeal Kris Dunn	St. John's Georgetown Providence Providence St. John's Boston College Georgetown Pittsburgh Syracuse Pittsburgh Boston College Connecticut Villanova Syracuse Syracuse Seton Hall Seton Hall Seton Hall West Virginia Marquette Providence	1983-85 1994-96 1997-02 1987-91 2001-03 1981-85 1998-02 1991-96 1996-00 1996-00 1999-03 1999-03 1999-03 1999-03 1999-81 1979-81 1979-82 2005-09 2010-14 1995-98 2005-09 2012-16	2 2 4 4 4 4 4 4 4 4 4 4 4 4 4 4 4 4 4 4	32 36 68 63 32 58 66 70 47 64 62 61 69 48 20 34 54 70 54 66 54	125 131 226 197 94 148 165 174 168 112 149 144 138 156 108 45 76 121 153 117 141 115	3.91 3.64 3.32 3.13 2.94 2.55 2.50 2.48 2.40 2.38 2.32 2.26 2.25 2.25 2.25 2.24 2.19 2.17 2.14 2.13	
Mike Moses Allen Iverson John Linehan Eric Murdock Marcus Hatten Michael Adams Kevin Braswell Jerry McCullough Jason Hart Kellii Taylor Brandin Knight Groy Bell Scott Burrell Kerry Kittles Dwayne Washington Eddie Moss Jan Callandrillo Paul Gause Fuquan Edwin Damian Owens Jerel McNeal Kris Dunn Billy Owens	St. John's Georgetown Providence Providence St. John's Boston College Georgetown Pittsburgh Syracuse Pittsburgh Pittsburgh Boston College Connecticut Villanova Syracuse Syracuse Seton Hall Seton Hall Seton Hall West Virginia Marquette	1983-85 1994-96 1997-02 1987-91 2001-03 1981-85 1998-02 1991-96 1996-00 1996-00 1999-03 1999-03 1999-03 1999-81 1979-82 2005-09 2010-14 1995-98 2005-09	2 2 4 4 4 4 4 4 4 4 4 4 4 4 4 4 4 4 4 4	32 36 68 63 32 58 66 70 70 47 64 62 61 69 48 20 34 54 70 54 66	125 131 226 197 94 148 165 174 168 112 149 144 138 156 108 45 76 121 153 117 141	3.91 3.64 3.32 3.13 2.94 2.55 2.50 2.48 2.40 2.38 2.32 2.26 2.25 2.25 2.25 2.24 2.19 2.17 2.14	
Mike Moses Allen Iverson John Linehan Eric Murdock Marcus Hatten Michael Adams Kevin Braswell Jerry McCullough Jason Hart Kellii Taylor Brandin Knight Froy Bell Scott Burrell Kerry Kittles Dwayne Washington Eddie Moss Dan Callandrillo Paul Gause Fuquan Edwin Damian Owens Jerel McNeal Kris Dunn Billy Owens Marvis 'Bootsy'	St. John's Georgetown Providence Providence St. John's Boston College Georgetown Pittsburgh Syracuse Pittsburgh Pittsburgh Boston College Connecticut Villanova Syracuse Syracuse Syracuse Seton Hall Seton Hall Seton Hall West Virginia Marquette Providence Syracuse	1983-85 1994-96 1997-02 1987-91 2001-03 1981-85 1998-02 1991-96 1996-00 1996-00 1999-03 1999-0	2 2 4 4 4 4 4 4 4 4 4 4 3 2 3 4 4 3 3 3 3	32 36 68 63 32 58 66 70 70 47 64 62 61 69 48 20 34 54 70 54 66 54 48	125 131 226 197 94 148 165 174 168 112 149 144 138 156 108 45 76 121 153 117 141 115	3.91 3.64 3.32 3.13 2.94 2.55 2.50 2.48 2.40 2.33 2.32 2.26 2.25 2.25 2.24 2.24 2.19 2.17 2.14 2.13	
Mike Moses Allen Iverson John Linehan Eric Murdock Marcus Hatten Michael Adams Kevin Braswell Jerry McCullough Jason Hart Kellii Taylor Brandin Knight Froy Bell Scott Burrell Kerry Kittles Dwayne Washington Eddie Moss Dan Callandrillo Paul Gause Fuquan Edwin Damian Owens John Billy Owens Marvis 'Bootsy' Fhornton	St. John's Georgetown Providence Providence St. John's Boston College Georgetown Pittsburgh Syracuse Pittsburgh Boston College Connecticut Villanova Syracuse Steon Hall Seton Hall West Virginia Marquette Providence Syracuse St. John's	1983-85 1994-96 1997-02 1987-91 2001-03 1981-85 1998-02 1991-96 1996-00 1999-03 1999-03 1999-03 1999-03 1999-96 1983-86 1979-81 1979-82 2005-09 2010-14 1995-98 2005-09 2012-16 1988-91	2 2 4 4 4 4 4 4 4 4 4 4 3 2 3 4 4 3 3 4 3 2 3 3 4 3 4	32 36 68 63 32 58 66 70 70 47 64 62 61 69 48 20 54 66 54 48 34	125 131 226 197 94 148 165 174 168 112 149 144 138 156 108 45 76 121 153 117 141 115 102	3.91 3.64 3.32 3.13 2.94 2.55 2.50 2.48 2.40 2.38 2.32 2.26 2.25 2.25 2.24 2.29 2.17 2.14 2.13 2.13	
Mike Moses Allen Iverson John Linehan Eric Murdock Marcus Hatten Michael Adams Kevin Braswell Jerry McCullough Jason Hart Kellii Taylor Brandin Knight Froy Bell Scott Burrell Kerry Kittles Dwayne Washington Eddie Moss Dan Callandrillo Paul Gause Fuquan Edwin Damian Owens Jerel McNeal Kris Dunn Billy Owens Marvis 'Bootsy' Thornton God Shammgod	St. John's Georgetown Providence Providence St. John's Boston College Georgetown Pittsburgh Syracuse Pittsburgh Pittsburgh Boston College Connecticut Villanova Syracuse Syracuse Syracuse Seton Hall Seton Hall Seton Hall West Virginia Marquette Providence Syracuse	1983-85 1994-96 1997-02 1987-91 2001-03 1981-85 1998-02 1991-96 1996-00 1996-00 1999-03 1999-0	2 2 4 4 4 4 4 4 4 4 4 4 3 2 3 4 4 3 3 3 3	32 36 68 63 32 58 66 70 70 47 64 62 61 69 48 20 34 54 70 54 66 54 48	125 131 226 197 94 148 165 174 168 112 149 144 138 156 108 45 76 121 153 117 141 115	3.91 3.64 3.32 3.13 2.94 2.55 2.50 2.48 2.40 2.33 2.32 2.26 2.25 2.25 2.24 2.24 2.19 2.17 2.14 2.13	
Mike Moses Allen Iverson John Linehan Eric Murdock Marcus Hatten Michael Adams Kevin Braswell Jerry McCullough Jason Hart Kellii Taylor Brandin Knight Froy Bell Scott Burrell Kerry Kittles Dwayne Washington Eddie Moss Dan Callandrillo Paul Gause Fuquan Edwin Damian Owens Jerel McNeal Kris Dunn Billy Owens Marvis 'Bootsy'	St. John's Georgetown Providence Providence St. John's Boston College Georgetown Pittsburgh Syracuse Pittsburgh Boston College Connecticut Villanova Syracuse Syracuse Seton Hall Seton Hall Seton Hall West Virginia Marquette Providence Syracuse St. John's Providence	1983-85 1994-96 1997-02 1987-91 2001-03 1981-85 1998-02 1991-96 1996-00 1996-00 1999-03 1999-03 1999-03 1999-03 1999-03 1999-03 1999-03 1992-96 1983-86 1979-81 2005-09 2010-14 1995-98 2005-09 2012-16 1988-91	2 2 4 4 4 4 4 4 4 4 4 4 3 2 3 4 4 3 3 4 3 2 2 2 2	32 36 68 63 32 58 66 70 70 47 64 62 61 69 48 20 34 54 66 54 48 34 35	125 131 226 197 94 148 165 174 168 112 149 144 138 156 108 45 76 121 153 117 141 115 102	3.91 3.64 3.32 3.13 2.94 2.55 2.50 2.48 2.33 2.26 2.26 2.25 2.25 2.24 2.24 2.19 2.17 2.14 2.13 2.13	
Mike Moses Allen Iverson John Linehan Eric Murdock Marcus Hatten Michael Adams Kevin Braswell Jerry McCullough Jason Hart Kellii Taylor Brandin Knight Froy Bell Scott Burrell Kerry Kittles Dwayne Washington Eddie Moss Dan Callandrillo Paul Gause Fuquan Edwin Damian Owens Jerel McNeal Kris Dunn Billy Owens Marvis 'Bootsy' Thornton God Shammgod Jane Crowder Done-year Player	St. John's Georgetown Providence Providence St. John's Boston College Georgetown Pittsburgh Syracuse Pittsburgh Boston College Connecticut Villanova Syracuse Syracuse Seton Hall Seton Hall Seton Hall West Virginia Marquette Providence Syracuse St. John's Providence Marquette	1983-85 1994-96 1997-02 1987-91 2001-03 1981-85 1998-02 1991-96 1996-00 1996-00 1999-03 1999-03 1999-03 1999-03 1999-03 1999-03 1999-01 1995-98 2005-09 2010-14 1995-98 2005-09 2012-16 1988-91	2 2 4 4 4 4 4 4 4 4 4 4 4 4 3 2 3 4 4 3 3 3 3	32 36 68 63 32 58 66 70 70 47 64 62 61 69 82 93 48 54 70 54 48 34 35 48 36 36 36 36 36 36 36 36 36 36 36 36 36	125 131 226 197 94 148 165 174 168 112 149 144 138 156 108 45 76 121 153 117 141 115 102	3.91 3.64 3.32 3.13 2.94 2.55 2.50 2.48 2.40 2.38 2.32 2.26 2.25 2.25 2.24 2.19 2.17 2.14 2.13 2.13 2.09 2.09	
Mike Moses Allen Iverson John Linehan Eric Murdock Marcus Hatten Michael Adams Kevin Braswell Jerry McCullough Jason Hart Kellii Taylor Brandin Knight Froy Bell Scott Burrell Kerry Kittles Dwayne Washington Eddie Moss Dan Callandrillo Paul Gause Fuquan Edwin Damian Owens Jerel McNeal Kris Dunn Billy Owens Marvis 'Bootsy' Fhornton God Shammgod Jae Crowder Done-year Player Nadav Henefeld	St. John's Georgetown Providence Providence St. John's Boston College Georgetown Pittsburgh Syracuse Pittsburgh Boston College Connecticut Villanova Syracuse Syracuse Syracuse Syracuse Seton Hall Seton Hall Seton Hall West Virginia Marquette Providence Syracuse St. John's Providence Marquette Connecticut	1983-85 1994-96 1997-02 1987-91 2001-03 1981-85 1998-02 1991-96 1996-00 1996-00 1999-03 1999-03 1999-03 1999-03 1999-03 1999-01 1979-81 1979-82 2005-09 2010-14 1995-98 2005-09 2012-16 1988-91	2 2 4 4 4 4 4 4 4 4 4 4 3 2 3 4 4 3 3 2 2 2 1	32 36 68 63 32 58 66 70 70 47 64 62 61 69 48 20 34 54 70 54 66 54 48 33 33 34 35 36 36 36 36 36 36 36 36 36 36 36 36 36	125 131 226 197 94 148 165 174 168 112 149 144 138 156 108 45 76 121 153 117 141 115 102	3.91 3.64 3.32 3.13 2.94 2.55 2.50 2.48 2.40 2.38 2.32 2.26 2.25 2.25 2.24 2.24 2.19 2.17 2.14 2.13 2.13 2.09 2.09 2.08	
Mike Moses Allen Iverson John Linehan Eric Murdock Marcus Hatten Michael Adams Kevin Braswell Jerry McCullough Jason Hart Kellii Taylor Brandin Knight Groy Bell Scott Burrell Kerry Kittles Dwayne Washington Eddie Moss Dan Callandrillo Paul Gause Fuquan Edwin Damian Owens Jerel McNeal Kris Dunn Billy Owens Marvis 'Bootsy' Fhornton God Shammgod Jane Crowder Dne-year Player Vaday Henefeld Bernard Rencher	St. John's Georgetown Providence Providence St. John's Boston College Georgetown Pittsburgh Syracuse Pittsburgh Boston College Connecticut Villanova Syracuse Ston Hall Seton Hall West Virginia Marquette Providence Syracuse St. John's Providence Marquette	1983-85 1994-96 1997-02 1987-91 2001-03 1981-85 1998-02 1991-96 1996-00 1996-00 1999-03 1999-03 1999-03 1999-03 1999-03 1999-03 1999-01 2010-14 1995-98 2005-09 2012-16 1988-91 1998-00 1995-97 2010-12	2 2 4 4 4 4 4 4 4 4 4 4 3 2 3 3 4 4 3 3 2 2 2 1	32 36 68 63 32 58 66 70 70 47 64 62 61 69 48 20 54 66 54 48 34 35 36 56 57 57 58 58 58 58 58 58 58 58 58 58 58 58 58	125 131 226 197 94 148 165 174 168 112 149 144 138 156 108 45 76 121 153 117 141 115 102 71 73 75	3.91 3.64 3.32 3.13 2.94 2.55 2.50 2.48 2.40 2.33 2.32 2.26 2.25 2.25 2.24 2.19 2.17 2.14 2.13 2.13 2.09 2.09 2.08	
Mike Moses Allen Iverson John Linehan Eric Murdock Marcus Hatten Michael Adams Kevin Braswell Jerry McCullough Jason Hart Kellii Taylor Brandin Knight Froy Bell Scott Burrell Kerry Kittles Dwayne Washington Eddie Moss Dan Callandrillo Paul Gause Fuquan Edwin Damian Owens John John John John John John John John	St. John's Georgetown Providence Providence St. John's Boston College Georgetown Pittsburgh Syracuse Pittsburgh Boston College Connecticut Villanova Syracuse Steon Hall Seton Hall West Virginia Marquette Providence Syracuse St. John's Providence Marquette Connecticut St. John's Miami	1983-85 1994-96 1997-02 1987-91 2001-03 1981-85 1998-02 1991-96 1996-00 1999-03 1999-03 1999-03 1999-03 1999-03 1999-03 1999-03 1999-04 1979-81 1979-82 2005-09 2010-14 1995-98 2005-09 2012-16 1988-91 1998-00 1995-97 2010-12	2 2 4 4 4 4 4 4 4 4 4 4 3 2 3 3 4 3 3 2 2 2 1 1 1 1 1 1 1 1 1 1 1 1 1 1 1	32 36 68 63 32 58 66 70 70 47 64 62 61 69 48 20 54 66 54 48 35 36 56 56 56 56 56 56 56 56 56 56 56 56 56	125 131 226 197 94 148 165 174 168 112 149 144 138 156 108 45 76 121 153 117 141 115 102 71 73 75	3.91 3.64 3.32 3.13 2.94 2.55 2.50 2.48 2.40 2.33 2.32 2.26 2.25 2.24 2.19 2.17 2.14 2.13 2.09 2.09 2.08	
Mike Moses Allen Iverson John Linehan Eric Murdock Marcus Hatten Michael Adams Kevin Braswell Jerry McCullough Jason Hart Kellii Taylor Brandin Knight Froy Bell Goott Burrell Kerry Kittles Dwayne Washington Eddie Moss Dan Callandrillo Paul Gause "uquan Edwin Damian Owens Jerel McNeal Kris Dunn Billy Owens Marvis 'Bootsy' Thornton God Shammgod Jae Crowder Dane-year Player Nadav Henefeld Bernard Rencher Jerome Scott John Duren	St. John's Georgetown Providence Providence St. John's Boston College Georgetown Pittsburgh Syracuse Pittsburgh Boston College Connecticut Villanova Syracuse Syracuse Seton Hall Seton Hall Seton Hall West Virginia Marquette Providence Syracuse St. John's Providence Marquette Connecticut St. John's Miami Georgetown	1983-85 1994-96 1997-02 1987-91 2001-03 1981-85 1998-02 1991-96 1996-00 1999-03 1999-03 1999-03 1999-03 1999-03 1999-03 1992-96 1983-86 1979-81 2005-09 2010-14 1995-98 2005-09 2012-16 1988-91 1998-00 1995-97 2010-12	2 2 4 4 4 4 4 4 4 4 4 4 3 2 3 4 4 3 3 2 2 2 2	32 36 68 63 32 58 66 70 70 47 64 62 61 69 48 20 34 54 66 54 48 35 36 66 54 48 36 66 56 56 66 56 66 56 66 56 66 66 56 66 6	125 131 226 197 94 148 165 174 168 112 149 144 138 156 108 45 76 121 153 117 141 115 102 71 73 75	3.91 3.64 3.32 3.13 2.94 2.55 2.50 2.48 2.40 2.33 2.26 2.26 2.25 2.24 2.19 2.17 2.14 2.13 2.13 2.09 2.09 2.08	
Mike Moses Allen Iverson Iohn Linehan Eric Murdock Marcus Hatten Michael Adams Kevin Braswell Ierry McCullough Iason Hart Kellii Taylor Brandin Knight Froy Bell Scott Burrell Kerry Kittles Dwayne Washington Eddie Moss Dan Callandrillo Paul Gause Fuquan Edwin Damian Owens Ierel McNeal Kris Dunn Billy Owens Marvis 'Bootsy' Thornton God Shammgod Iae Crowder Dne-year Player Naday Henefeld Bernard Rencher Ierome Scott Iohn Duren Louis Orr	St. John's Georgetown Providence Providence St. John's Boston College Georgetown Pittsburgh Syracuse Pittsburgh Boston College Connecticut Villanova Syracuse Seton Hall Seton Hall Seton Hall West Virginia Marquette Providence Syracuse St. John's Providence Marquette St. John's Connecticut St. John's Miami Georgetown Syracuse	1983-85 1994-96 1997-02 1987-91 2001-03 1981-85 1998-02 1991-96 1996-00 1996-00 1999-03 1999-03 1999-03 1999-03 1999-03 1999-03 1999-09 2010-14 1995-98 2005-09 2010-14 1995-98 2010-19 1998-00 1995-97 2010-12	2 2 4 4 4 4 4 4 4 4 4 4 3 2 3 3 4 4 3 3 3 2 2 2 2	32 36 68 63 32 58 66 70 70 47 64 62 61 69 48 20 34 54 70 54 48 34 35 36 66 66 66 66 66 66 66 66 66 66 66 66	125 131 226 197 94 148 165 174 168 112 149 144 138 156 108 45 76 121 153 117 141 115 102 71 73 75	3.91 3.64 3.32 3.13 2.94 2.55 2.50 2.48 2.40 2.38 2.33 2.32 2.26 2.25 2.25 2.24 2.19 2.17 2.14 2.13 2.13 2.09 2.09 2.08	
Mike Moses Allen Iverson John Linehan Eric Murdock Marcus Hatten Michael Adams Kevin Braswell Jerry McCullough Jason Hart Kellii Taylor Brandin Knight Froy Bell Scott Burrell Kerry Kittles Dwayne Washington Eddie Moss Dan Callandrillo Paul Gause Fuquan Edwin Damian Owens John John John John John John John John	St. John's Georgetown Providence Providence St. John's Boston College Georgetown Pittsburgh Syracuse Pittsburgh Boston College Connecticut Villanova Syracuse Syracuse Seton Hall Seton Hall Seton Hall West Virginia Marquette Providence Syracuse St. John's Providence Marquette Connecticut St. John's Miami Georgetown	1983-85 1994-96 1997-02 1987-91 2001-03 1981-85 1998-02 1991-96 1996-00 1999-03 1999-03 1999-03 1999-03 1999-03 1999-03 1992-96 1983-86 1979-81 2005-09 2010-14 1995-98 2005-09 2012-16 1988-91 1998-00 1995-97 2010-12	2 2 4 4 4 4 4 4 4 4 4 4 3 2 3 4 4 3 3 2 2 2 2	32 36 68 63 32 58 66 70 70 47 64 62 61 69 48 20 34 54 66 54 48 35 36 66 54 48 36 66 56 56 66 56 66 56 66 56 66 66 56 66 6	125 131 226 197 94 148 165 174 168 112 149 144 138 156 108 45 76 121 153 117 141 115 102 71 73 75	3.91 3.64 3.32 3.13 2.94 2.55 2.50 2.48 2.40 2.33 2.26 2.26 2.25 2.24 2.19 2.17 2.14 2.13 2.13 2.09 2.09 2.08	

BLOCKED SH

NAME	SCHOOL	CAREER	YRS.	GP	AVG.	BLKS
Patrick Ewing	Georgetown	1981-85	4	62	3.98	247
Hasheem Thabeet	Connecticut	2006-09	3	52	4.67	243
Etan Thomas	Syracuse	1996-00	4	64	3.63	232
Alonzo Mourning	Georgetown	1988-92	4	62	3.61	224
Jason Lawson	Villanova	1993-97	4	71	3.04	216
Emeka Okafor	Connecticut	2001-04	3	48	4.30	207
Dikembe Mutombo	Georgetown	1988-91	3	48	3.83	184
Constantin Popa	Miami	1991-95	4	72	2.22	160
Charles Smith	Pittsburgh	1984-88	4	64	2.47	158
Hamady Ndiaye	Rutgers	2006-10	4	70	2.24	157
Marcus Douthit	Providence	2000-04	4	63	2.39	151
Rony Seikaly	Syracuse	1984-88	4	64	2.36	151
Derrick Coleman	Syracuse	1986-90	4	64	2.28	146
Chris Obekpa	St. John's	2012-15	3	51	2.82	144
Tim James	Miami	1995-99	4	72	2.00	144
Ruben Boumtje Boumtje	Georgetown	1997-01	4	52	2.75	143
Donyell Marshall	Connecticut	1991-94	3	54	2.61	141
Rick Jackson	Syracuse	2007-11	4	71	1.93	139
Gorgui Dieng	Louisville	2010-13	3	49	2.71	133
Conrad McRae	Syracuse	1989-93	4	60	2.22	133
Ed Pinckney	Villanova	1981-85	4	61	2.11	129
Herve Lamizana	Rutgers	2000-04	4	48	2.56	123
Jeremy McNeil	Syracuse	2000-04	4	60	2.01	121
John Wallace	Syracuse	1992-96	4	72	1.67	120
Eric Mobley	Pittsburgh	1991-94	3	53	2.25	119
Othella Harrington	Georgetown	1992-96	4	72	1.64	118

BLOCKED SHOTS AVERAGE

Eric Hicks

Solomon Jones

Andre Drummond Gregory Echenique

BLOCKED SHOT	'S AVERA	GE					
NAME	SCHOOL	CAREER	YRS.	GP	BLK	AVG.	
Hasheem Thabeet	Connecticut	2006-09	3	52	243	4.67	
Emeka Okafor	Connecticut	2001-04	3	48	207	4.30	
Patrick Ewing	Georgetown	1981-85	4	62	247	3.98	
Dikembe Mutombo	Georgetown	1988-91	3	48	184	3.83	
Etan Thomas	Syracuse	1996-00	4	64	232	3.63	
Alonzo Mourning	Georgetown	1988-92	4	62	224	3.61	
Jason Lawson	Villanova	1993-97	4	71	216	3.04	
Darryl Watkins	Syracuse	2003-07	4	47	117	2.89	
Kassoum Yakwe	St. John's	2015-	1	18	51	2.83	
Chris Obekpa	St. John's	2012-15	3	51	144	2.82	
Ruben Boumtje Boumtje	Georgetown	1997-01	4	52	143	2.75	
D'or Fischer	West Virginia	2003-05	2	31	84	2.71	
Samuel Dalembert	Seton Hall	1999-01	2	32	86	2.69	
Donyell Marshall	Connecticut	1991-94	3	54	141	2.61	
Herve Lamizana	Rutgers	2000-04	4	48	123	2.56	
Ryan Humphrey	Notre Dame	2000-02	2	31	77	2.48	
Charles Smith	Pittsburgh	1984-88	4	64	158	2.47	
Marcus Douthit	Providence	2000-04	4	63	151	2.39	
Rony Seikaly	Syracuse	1984-88	4	64	151	2.36	
Carson Desrosiers	Providence	2013-15	2	33	76	2.30	
Derrick Coleman	Syracuse	1986-90	4	64	146	2.28	
Eric Mobley	Pittsburgh	1991-94	3	53	119	2.25	
Hamady Ndiaye	Rutgers	2006-10	4	70	157	2.24	
Constantin Popa	Miami	1991-95	4	72	160	2.22	
Conrad McRae	Syracuse	1989-93	4	60	133	2.22	
Ed Pinckney	Villanova	1981-85	4	61	129	2.11	
Josh Boone	Connecticut	2003-06	3	47	98	2.09	
One-year Players							
Eddie Griffin	Seton Hall	2000-01	1	15	61	4.07	

2005-06 1 2005-06 1 2011-12 1 2008-09 1

16 53

16

18

18

41 46 44 3.31

2.56 2.56 2.44

Cincinnati

Connecticut Rutgers

USF

GAMES PLAYED


NAME	SCHOOL	CAREER	YRS.	GP
Ryan Arcidiacono	Villanova	2012-16	4	72
LaDontae Henton	Providence	2011-15	4	72
JayVaughn Pinkston	Villanova	2011-15	4	72
Nate Lubick	Georgetown	2010-14	4	72
Brandon Young	DePaul	2010-14	4	72
Kadeem Batts	Providence	2010-14	4	72
Peyton Siva	Louisville	2010-13	4	72
Toarlyn Fitzpatrick	USF	2010-13	4	72
Brandon Triche	Syracuse	2010-13	4	72
Dane Miller	Rutgers	2010-13	4	72
Darryl Bryant	West Virginia	2008-12	4	72
Jason Clark	Georgetown	2008-12	4	72
Jordan Theodore	Seton Hall	2008-12	4	72
John Flowers	West Virginia	2007-11	4	72
Paris Horne	St. John's	2007-11	4	72
Justin Burrell	St. John's	2007-11	4	72
Corey Fisher	Villanova	2007-11	4	72
D.J. Kennedy	St. John's	2007-11	4	72
Rashad Bishop	Cincinnati	2007-11	4	72
Mike Coburn	Rutgers	2007-11	4	72
Gilbert Brown	Pittsburgh	2007-11	4	72
Rick Jackson	Syracuse	2007-11	4	72
Antonio Pena	Villanova	2007-11	4	72
Kevin Jones	West Virginia	2007-11	4	72

GAMES STARTED

NAME	SCHOOL	CAREER	YRS.	GF
Brandon Triche	Syracuse	2010-13	4	72
Ryan Arcidiacono	Villanova	2012-16	4	71
Brandon Young	DePaul	2010-14	4	71
D.J. Kennedy	St. John's	2007-11	4	70
Deonta Vaughn	Cincinnati	2006-10	4	69
Tory Jackson	Notre Dame	2006-10	4	69
Darryl Bryant	West Virginia	2008-12	4	69

MINUTES PLAYED

MILITO L DO L DE					
NAME	SCHOOL	CAREER	YRS.	GP	MP
LaDontae Henton	Providence	2011-15	4	72	2660
Tory Jackson	Notre Dame	2006-10	4	69	2510
Vincent Council	Providence	2010-13	4	71	2498
Chris Thomas	Notre Dame	2001-05	4	64	2487
D'Vauntes Smith-Rivera	Georgetown	2012-16	4	71	2452
D'Angelo Harrison	St. John's	2011-15	4	69	2447
Deonta Vaughn	Cincinnati	2006-10	4	69	2401
Bryce Cotton	Providence	2010-14	4	71	2385
Ryan Arcidiacono	Villanova	2012-16	4	72	2364
Gerry McNamara	Syracuse	2002-06	4	64	2336
Chris Howard	USF	2006-10	4	68	2335
Jeremy Hazell	Seton Hall	2007-11	4	68	2330
Brandon Young	DePaul	2010-14	4	72	2317
Kevin Jones	West Virginia	2007-11	4	72	2315
Andre Barrett	Seton Hall	2000-04	4	64	2297
Geoff McDermott	Providence	2005-09	4	68	2295





T	EAM 9	SCORING
	15-16	Xavier

1979-80 Syracuse 6 195 — 104 494 82.3	2015-16 2014-15 2013-14 2012-13 2001-12 2010-11 2009-10 2008-09 2007-08 2006-07 2005-06 2004-05 2003-04 2002-03 2001-02 2000-01 1999-00 1998-99 1997-98 1995-96 1994-95 1993-94 1992-93 1991-92 1990-91 1988-89 1987-88 1986-87 1985-86 1984-85 1983-84 1982-83 1981-82 1980-81	Xavier Villanova Creighton Louisville Marquette Marquette Willanova Villanova Villanova Notre Dame Notre Dame Notre Dame Connecticut Connecticut Boston College Georgetown Boston College Syracuse St. John's West Virginia West Virginia Connecticut Connecticut Connecticut Connecticut Seton Hall Connecticut Pittsburgh Providence Syracuse	GP 18 18 18 18 18 18 18 18 16 16 16 16 16 16 16 16 16 16 16 16 16	FG 491 441 490 444 464 445 498 489 503 406 427 455 456 420 421 419 520 534 522 515 542 510 440 465 409 452 499 480 450 450 450 450 450 450 450 450 450 45	3FG 136 180 173 88 1018 103 127 120 147 132 172 79 98 112 92 115 92 114 99 86 131 129 108 95 119 101 95 53 60 129 — — — — — —	FT 335 318 249 287 304 324 346 333 295 259 235 300 186 272 330 276 258 268 268 274 276 325 408 346 388 338 242 298 304 326 248 289 265 231 104	PTS. 1453 1380 1402 1263 1339 1317 1469 1431 1448 1203 1259 1233 1194 1296 1268 1247 1206 1412 1385 1395 1489 1453 1383 1395 1307 1337 1304 1262 1327 1255 1367 997	80.7 76.7 77.9 70.2 74.4 73.2 81.6 79.5 80.4 75.2 78.7 77.1 74.6 81.0 79.2 77.9 75.4 76.9 77.7 82.7 82.7 82.7 83.6 81.5 78.5 81.5 78.5 81.6 81.5 78.6 81.5 78.6 81.5 81.6 81.5 81.6 81.5 81.6 81.5 81.6 81.6 81.6 81.6 81.7 81.7 81.7 81.7 81.7 81.7 81.7 81.7
---------------------------------------	--	--	--	---	---	--	---	--

TEAM SCORING MARGIN

2015-16 Villanova 18 1453 80.7 1186 65.9 1 2014-15 Villanova 18 1380 76.7 1150 63.9 1 2013-14 Villanova 18 1390 77.2 1211 67.3 9 2012-13 Louisville 18 1263 70.2 1055 58.6 1 2011-12 Syracuse 18 1286 71.4 1100 61.1 1 2010-11 Pittsburgh 18 1247 69.3 1081 60.1 9 2009-10 Syracuse 18 1389 77.2 1243 69.1 8 2008-09 Pittsburgh 18 1408 78.2 1218 67.7 1 2008-09 Pittsburgh 18 1408 78.2 1218 67.7 1 2007-08 Louisville 18 1282 71.2 1105 61.4 9 2005-06 Connecticut <th colspan="8"></th>								
2005-06 Connecticut 16 1235 77.2 1079 67.4 9 2004-05 Connecticut 16 1233 77.1 1090 68.1 8 2003-04 Connecticut 16 1194 74.6 1036 64.8 9 2002-03 Pittsburgh 16 1156 72.2 985 61.6 1 2001-02 Pittsburgh 16 1169 73.1 1039 64.9 8 2000-01 Boston College 16 1247 77.9 1090 68.1 1 1999-00 Syracuse 16 1206 75.4 1037 64.8 1 1998-99 Connecticut 18 1329 74.9 1137 63.2 1 1997-98 Connecticut 18 1374 76.3 1175 65.3 1 1996-97 Villanova 18 1335 74.2 1236 68.7 9 1994-95 Con	2014-15 2013-14 2012-13 2011-12 2010-11 2009-10 2008-09 2007-08	MARGIN 11.7 12.8 9.9 11.6 10.3 9.2 8.1 10.6 9.8						
1993-94 Connecticut 18 1453 80.7 1280 71.1 91992-93 Seton Hall 18 1383 76.8 1251 69.5	2005-06 2004-05 2003-04 2002-03 2001-02 2000-01 1999-00 1998-99 1997-98 1996-97 1995-96	9.7 9.8 8.9 9.9 10.7 8.1 9.8 10.6 11.8 11.1 5.5						
1990-91 Syracuse 16 1279 79.9 1200 75.0 4 1989-90 Georgetown 16 1257 78.6 1113 69.6 9 1988-89 Syracuse 16 1304 81.5 1175 73.4 8 1987-88 Syracuse 16 1262 78.9 1130 70.6 8 1986-87 Georgetown 16 1183 73.9 1069 66.8 1985-86 Georgetown 16 1256 78.5 1107 69.2 9 1984-85 Georgetown 16 1189 74.3 966 60.4 1 1983-84 Georgetown 16 1212 75.8 1004 62.8 1 1982-83 St. John's 16 1234 77.1 1093 68.3 8 1981-82 Georgetown 14 990 70.7 831 59.4 1 1980-81 8050n 60.4 1 906 64.7 4	1993-94 1992-93 1991-92 1990-91 1988-89 1987-88 1986-87 1985-86 1984-85 1983-84 1982-83 1981-82 1980-81	10.3 9.6 7.3 5.2 4.9 9.0 8.1 8.3 7.1 9.3 13.9 13.0 8.8 11.3 4.7 10.0						

TEAM REBOUNDING

IPWIN	VEDOOMDIL	10		
		GP	REB	AVG.
2015-16	Seton Hall	18	724	40.2
2014-15	Butler	18	655	36.4
2013-14	Providence	18	651	36.2
2012-13	Providence	18	671	37.3
2001-12	Villanova	18	704	39.1
2010-11 2009-10	Pittsburgh	18 18	673 697	37.4 38.7
2009-10	West Virginia Connecticut	18	748	41.6
2003-03	Notre Dame	18	747	41.5
2006-07	Connecticut	16	650	40.6
2005-06	Connecticut	16	713	44.6
2004-05	Connecticut	16	685	42.6
2003-04	Connecticut	16	697	43.6
2002-03	Connecticut	16	667	41.7
2001-02	Notre Dame	16	662	41.4
2000-01	Georgetown	16	671	41.9
1999-00	Georgetown	16	672	42.0
1998-99	Georgetown	18	772	42.9
1997-98 1996-97	Connecticut	18 18	740 810	41.1 45.0
1996-97	Georgetown Georgetown	18	740	41.1
1994-95	Connecticut	18	717	39.8
1993-94	Syracuse	18	706	39.2
1992-93	Providence	18	716	39.8
1991-92	Providence	18	729	40.5
1990-91	Providence	16	643	40.2
1989-90	Georgetown	16	665	41.6
1988-89	Seton Hall	16	614	38.4
1987-88	Syracuse	16	625	39.1
1986-87	Georgetown	16	638	39.9
1985-86	Georgetown	16	620	38.8
1984-85	Georgetown	16	599	37.4
1983-84 1982-83	Georgetown	16 16	591 629	36.9 39.7
1982-83	Syracuse Georgetown	16	629 498	35.6
1980-81	St. John's	14	456	32.6
1979-80	Syracuse	6	241	40.2
13,3 00	0,140430	9	_ 11	.0.2

TEAM REBOUNDING MARGIN

		GP	REB.	AVG.	OPP. REB.	OPP. AVG.	MARGIN
2015-16	Xavier	18	706	39.2	636	35.3	3.9
2013-10	Butler	18	655	36.4	524	29.1	7.3
2013-14	Xavier	18	618	34.3	554	30.8	3.6
2012-13	Marquette	18	620	34.3	547	30.4	4.1
2011-12	West Virginia	18	673	37.4	569	31.6	5.8
2010-11	Pittsburgh	18	673	37.4	544	30.2	7.2
2009-10	West Virginia	18	697	38.7	607	33.7	5.0
2008-09	Pittsburgh	18	713	39.6	525	29.2	10.4
2007-08	Syracuse	18	702	39.0	617	34.3	4.7
2006-07	Pittsburgh	16	553	34.6	471	29.4	5.1
2005-06	Connecticut	16	713	44.6	556	34.8	9.8
2004-05	Connecticut	16	685	42.8	558	34.9	7.9
2003-04	Connecticut	16	697	43.6	582	36.4	7.2
2002-03	Connecticut	16	667	41.7	580	36.2	5.4
2001-02	Connecticut	16	660	41.2	578	36.1	5.1
2000-01 1999-00	Georgetown	16	671 672	41.9 42.0	571 614	35.7 38.4	6.2 3.6
1999-00	Georgetown Connecticut	16 18	721	42.0 40.1	624	34.7	5.6 5.4
1996-99	Connecticut	18	740	41.1	639	35.5	5.4
1996-97	St. John's	18	766	42.6	617	34.3	8.3
1995-96	Connecticut	18	724	40.2	606	33.7	6.5
1994-95	Connecticut	18	717	39.8	624	34.7	5.1
1993-94	Providence	18	705	39.2	605	33.6	5.6
1992-93	Providence	18	716	39.8	594	33.0	6.8
1991-92	Providence	18	729	40.5	612	34.0	6.5
1990-91	Georgetown	16	611	38.2	533	33.3	4.9
1989-90	Georgetown	16	665	41.6	558	34.9	6.7
1988-89	Seton Hall	16	614	38.4	541	33.8	4.6
1987-88	Syracuse	16	625	39.1	525	32.8	6.3
1986-87	Pittsburgh	16	635	39.7	517	32.3	7.4
1985-86	Georgetown	16	620	38.8	533	33.3	5.5
1984-85	Georgetown	16	599	37.4	522	32.6	4.8
1983-84 1982-83	Georgetown	16 16	591 629	36.9 39.7	509 572	31.8	5.1 3.9
	Syracuse					35.8	
1981-82	Georgetown	14	498	35.6	438	31.3	4.3

					*
TEAM	FIELD GOAL	PER	CENT.	AGE	
	. IDDD COMD	GP	FGM	FGA	PCT.
2015-16	Villanova	18	472	1001	.472
2014-15	Villanova	18	441	952	.463
2013-14	Creighton	18	490	982	.499
2012-13	Marquette	18	424	923	.459
2011-12	Marquette	18	464	1018	.456
2010-11	Syracuse	18	468	994	.471
2009-10	Georgetown	18	466	946	.493
2008-09	Syracuse	18 18	532	1088	.489 .463
2007-08 2006-07	Louisville Georgetown	16	460 383	993 758	.505
2005-07	Connecticut	16	363 445	959	.464
2003-00	Syracuse	16	435	913	.476
2003-04	Pittsburgh	16	402	857	.469
2002-03	Pittsburgh	16	406	816	.498
2001-02	Connecticut	16	438	917	.478
2000-01	Villanova	16	401	849	.472
1999-00	Syracuse	16	419	891	.470
1998-99	Miami	18	475	966	.492
1997-98	Connecticut	18	493	1082	.456
1996-97	West Virginia	18	522	1131	.462
1995-96	Connecticut	18	515	1075	.479
1994-95 1993-94	Syracuse	18 18	540 510	1085 1070	.498 .477
1993-94	Connecticut St, John's	18	479	1070	.477
1992-93	Pittsburgh	18	479	1014	.472
1990-91	Seton Hall	16	395	839	.471
1989-90	Providence	16	452	962	.470
1988-89	Syracuse	16	499	972	.513
1987-88	St. John's	16	418	829	.504
1986-87	Syracuse	16	472	935	.505
1985-86	St. John's	16	477	913	.522
1984-85	St. John's	16	448	855	.524
1983-84	Syracuse	16	504	934	.540
1982-83	Syracuse	16	518	1002	.517
1981-82	Villanova	14	357	679	.526
1980-81	Connecticut	14	360	689	.522
1979-80	Connecticut	6	181	331	.547
TEAM '	THREE-POIL	NT FI	ELD G	OAL P	
		GP	3FGM	3FGA	PCT.
2015-16	Butler	18	125	318	.393
2014-15	Villanova	18	180	450	.400
2013-14	Creighton	18	173	424	.408

I HAM			444	UALI	UI.
		GP	3FGM	3FGA	PCT.
2015-16	Butler	18	125	318	.393
2014-15	Villanova	18	180	450	.400
2013-14	Creighton	18	173	424	.408
2012-13	Georgetown	18	113	299	.378
2011-12	Seton Hall	18	133	363	.366
2010-11	Notre Dame	18	143	354	.404
2009-10	Georgetown	18	118	295	.400
2008-09	Notre Dame	18	152	391	.389
2007-08	Notre Dame	18	147	361	.407
2006-07	Notre Dame	16	132	348	.379
2005-06	Marquette	16	144	347	.415
2004-05	Notre Dame	16	155	385	.403
2003-04	Connecticut	16	98	251	.390
2002-03	Connecticut	16	90	233	.386
2001-02	Georgetown	16	98	272	.360
2000-01	Rutgers	16	98	245	.400
	Providence	16	132	330	.400
1999-00	Connecticut	16	89	224	.397
1998-99	Villanova	18	152	392	.388
1997-98	Rutgers	18	124	338	.367
1996-97	Boston College	18	112	298	.376
1995-96	Connecticut	18	131	333	.393
1994-95	Villanova	18	142	345	.412
1993-94	Boston College	18	126	307	.410
1992-93	Boston College	18	101	239	.423
1991-92	Boston College	18 16	120 101	290 235	.414 .430
1990-91 1989-90	Pittsburgh	16	76	233 190	.400
1988-89	Georgetown Pittsburgh	16	92	217	.424
1987-88	Boston College	16	92 87	185	.424
1986-87	Providence	16	129	315	.410
1900-07	FIUVILLETICE	10	129	213	.410

TEAM	FREE	THROW	PER	CENT	AGE	
			GP	FTM	FTA	PCT.

2015-16 2014-15	Villanova Xavier	18 18	306 292	381 390	.803 .749
2013-14	Providence	18	337	441	.764
2012-13	Connecticut	18	271	364	.745
2011-12	Villanova	18	315	419	.752
2010-11	USF	18	248	334	.743
2009-10	Marquette	18	256	337	.760
2008-09	West Virginia	18	231	311	.743
2007-08	Connecticut	18	344	457	.753 .769
2006-07 2005-06	Villanova Villanova	16 16	263 262	342 343	.769
2003-00	West Virginia	16	215	274	.785
2003-04	Villanova	16	231	301	.767
2002-03	Providence	16	274	347	.790
2001-02	Miami	16	275	336	.818
2000-01	Providence	16	281	379	.741
1999-00	Miami	16	236	314	.752
1998-99	Villanova	18	275	370	.743
1997-98 1996-97	Syracuse Boston College	18 18	326 294	458 414	.712 .710
1995-97	Connecticut	18	274	365	.751
1994-95	Connecticut	18	276	361	.765
1993-94	Connecticut	18	325	445	.730
1992-93	Seton Hall	18	408	535	.763
1991-92	Villanova	18	408	532	.767
1990-91	Seton Hall	16	307	405	.758
1989-90	Seton Hall	16	268	360	.744
1988-89 1987-88	Seton Hall Boston College	16 16	365 229	477 303	.776 .756
1986-87	Providence	16	298	376	.793
1985-86	St. John's	16	276	366	.754
1984-85	Connecticut	16	220	288	.764
1983-84	Boston College	16	313	413	.758
1982-83	St. John's	16	368	465	.791
1981-82	St. John's	14	293	379	.773
1980-81	Connecticut	14	234	294	.796
1979-80	Boston College	6	116	159	.730

TEAM ASSISTS

	1001010			
2015-16 2014-15 2013-14 2012-13 2011-12 2010-11 2008-09 2007-08 2006-07 2005-06 2004-05 2003-04 2002-03 2001-02 2000-01 1999-00 1998-99 1997-98 1996-97 1995-96 1994-95 1993-94 1992-93 1991-92 1990-91 1988-89 1987-88 1988-87 1985-86 1984-85 1983-84 1982-83 1981-82 1980-81 1979-80	Xavier Xavier Xavier Creighton Notre Dame Marquette Louisville Syracuse Pittsburgh Notre Dame Pittsburgh West Virginia Connecticut Boston College Boston College Notre Dame Georgetown Syracuse St. John's Villanova Providence Syracuse Connecticut Connecticut St. John's St. John's Pittsburgh Providence Syracuse Villanova Connecticut Syracuse	GP 18 18 18 18 18 18 18 16 16 16 16 16 16 16 16 16 16 16 16 16	AST. 301 290 312 288 302 301 310 325 330 263 282 278 278 300 265 274 302 296 305 340 338 311 289 265 254 277 285 309 278 325 282 312 304 199 212 110	AVG. 16.7 16.1 17.3 16.0 16.8 16.70 17.22 18.06 18.33 16.44 17.63 17.62 17.38 17.38 18.75 16.56 17.12 16.78 16.4 16.9 18.9 17.3 17.4 20.3 17.6 19.3 17.4 20.3 17.6 19.5 19.0 14.2 15.1 18.3



TEAM STEALS

2008-09 Louisville 18 155 8.61 2007-08 Marquette 18 164 9.11 2006-07 Seton Hall 16 142 8.88 2005-06 Syracuse 16 131 8.19 2004-05 Villanova 16 141 8.81 2003-04 Virginia Tech 16 161 10.06 2002-03 St. John's 16 150 9.38 2001-02 Syracuse 16 179 11.19 2000-01 Boston College 16 168 10.50 1999-00 St. John's 16 182 11.38	2007-08 2006-07 2005-06 2004-05 2003-04 2002-03 2001-02 2000-01 1999-00 1998-99 1997-98 1995-96 1994-95 1993-94 1992-93 1991-92 1990-91 1988-89 1987-88 1985-86 1984-85 1983-84 1985-86	Marquette Seton Hall Syracuse Villanova Virginia Tech St. John's Syracuse Boston College St. John's Providence West Virginia West Virginia Georgetown Georgetown St. John's St. John's St. John's St. John's Connecticut Providence Providence Providence Providence Providence Providence Georgetown Georgetown Georgetown Georgetown Georgetown Georgetown	18 16 16 16 16 16 16 18 18 18 18 18 16 16 16 16 16 16 16 16 16 16 16 16 16	164 142 131 141 161 150 179 168 182 192 194 184 201 188 159 161 160 198 152 155 134 167 128 161 151 135	9.11 8.88 8.19 8.81 10.06 9.38 11.19 10.50 11.38 10.67 10.8 10.2 11.2 10.4 8.8 8.9 10.0 12.4 9.5 9.7 8.4 10.4 8.0 10.1 9.3
--	---	--	--	--	--

TEAM BLOCKED SHOTS

IPVIII	Procurb 2	111013		
		GP	BLKS	AVG.
2015-16	St. John's	18	92	5.11
2014-15	St. John's	18	117	6.50
2013-14	St. John's	18	112	6.22
2012-13	St. John's	18	114	6.33
2011-12	Syracuse	18	134	7.44
2010-11	Syracuse	18	123	6.83
2009-10	Connecticut	18	120	6.67
2008-09	Connecticut	18	147	8.17
2007-08	Connecticut	18	165	9.17
2006-07	Connecticut	16	123	7.69
2005-06	Connecticut	16	159	9.94
2004-05	Connecticut	16	128	8.00
2003-04	Connecticut	16	135	8.44
2002-03 2001-02	Connecticut	16 16	125 119	7.81 7.44
2001-02	Rutgers Seton Hall	16	104	6.50
1999-00	Georgetown	16	111	6.94
1998-99	Syracuse	18	122	6.78
1997-98	Pittsburgh	18	98	5.4
1996-97	Villanova	18	123	6.8
1995-96	Connecticut	18	106	5.9
1994-95	Villanova	18	96	5.3
1993-94	Villanova	18	101	5.6
1992-93	Syracuse	18	113	6.3
1991-92	Georgetown	18	112	6.2
1990-91	Georgetown	16	115	7.2
1989-90	Georgetown	16	123	7.7
1988-89	Georgetown	16	137	8.6
1987-88	Syracuse	16	77	4.8
1986-87	Syracuse	16	84	5.3
1985-86	Syracuse	16	91	5.7
1984-85	Georgetown	16	101	6.3
1983-84	Georgetown	16	86	5.4
1982-83	Georgetown	16	78	4.9
1981-82	Georgetown	14	69	4.9
1980-81	Syracuse	14	58	4.1
1979-80	Syracuse	6	31	5.2

TEAM FIELD GOAL PERCENTAGE DEFENSE

		GP	OPP FG%
2015-16	Seton Hall	18	.401
2014-15	Georgetown	18	.401
2013-14	St. John's	18	.419
2012-13	Georgetown	18	.378
2011-12	USF	18	.382
2010-11	Pittsburgh	18	.387
2009-10	Connecticut	18	.404
2008-09	Connecticut	18	.376
2007-08	Georgetown	18	.372
2006-07	Georgetown	16	.391
2005-06	Connecticut	16	.372
2004-05	Connecticut	16	.380
2003-04	Connecticut	16	.372
2002-03	Connecticut	16	.378
2001-02	Connecticut	16	.367
2000-01	Notre Dame	16	.397
1999-00	Miami	16	.377
1998-99	Miami	18	.390
1997-98	Connecticut	18	.387
1996-97	Connecticut	18	.382
1995-96	Connecticut	18	.405
1994-95	Syracuse	18	.415
1993-94	Connecticut	18	.403
1992-93	Georgetown	18	.421
1991-92	Villanova	18	.396
1990-91	Georgetown	16	.360
1989-90	Georgetown	16	.393
1988-89	Georgetown	16	.394
1987-88	Connecticut	16	.453
1986-87	Syracuse	16	.410
1985-86	Syracuse	16	.432
1984-85	Georgetown	16	.418
1983-84	Georgetown	16	.414
1982-83	Villanova	16	.433
1981-82	Georgetown	14	.434
1980-81	Syracuse	14	.470
1979-80	Syracuse	6	.447

TEAM SCORING DEFENSE

		GP	OPP PPG
2015-16	Villanova	18	65.9
2014-15	Villanova	18	63.9
2013-14	Villanova	18	67.3
2012-13	Georgetown	18	56.9
2011-12	USF	18	56.9
2010-11	Pittsburgh	18	60.1
2009-10	Marquette	18	65.6
2008-09	Connecticut	18	62.1
2007-08	Georgetown	18	58.7
2006-07	Georgetown	16	57.8
2005-06	Georgetown	16	60.3
2004-05	Boston College	16	63.2
2003-04	Pittsburgh	16	59.1
2002-03	Pittsburgh	16	61.6
2001-02	Pittsburgh	16	64.9
2000-01	Connecticut	16	67.4
1999-00	Miami	16	58.2
1998-99	Connecticut	18	63.2
1997-98	Connecticut	18	65.3
1996-97	Connecticut	18	62.3
1995-96	Connecticut	18	66.9
1994-95	Villanova	18	69.5
1993-94	Georgetown	18	63.4
1992-93	Georgetown	18	64.4
1991-92	Georgetown	18	64.6
1990-91	Georgetown	16	63.3
1989-90	Georgetown	16	69.6
1988-89	Georgetown	16	66.3
1987-88	Georgetown	16	65.3
1986-87	St. John's	16	65.5
1985-86	Syracuse	16	66.3
1984-85	Georgetown	16	60.4
1983-84	Georgetown	16	62.8
1982-83	Georgetown	16	67.7
1981-82	Georgetown	14	59.4
1980-81	Georgetown	14	60.4
1979-80	Georgetown	6	65.7
	-		

INDIVIDUAL SCORING

TMDIATI	DOWT SCOVING						
		GP	FG	3FG	FT	PTS.	AVG.
2015-16	Ben Bentil, PC	18	128	30	127	413	22.9
2014-15	LaDontae Henton, PC	18	116	36	94	362	20.1
2013-14	Doug McDermott, CU	18	180	50	88	498	27.7
2012-13	Bryce Cotton, PC	18	101	56	72	330	18.3
2011-12	Kevin Jones, WVU	18	129	20	64	342	19.0
2010-11	Marshon Brooks, PC	18	162	37	107	468	26.0
2009-10	Dominique Jones, USF	18	125	27	140	417	23.2
2008-09	Luke Harangody, ND	18	176	8	94	454	25.2
2007-08	Luke Harangody, ND	18	155	3	106	419	23.3
2006-07	Herbert Hill, PC	16	135	0	49	319	19.9
2005-06	Quincy Douby, RU	16	148	60	76	432	27.0
2004-05	Ryan Gomes, PC	16	136	28	71	371	23.2
2003-04	Bryant Matthews, VT	16	120	23	81	344	21.5
2002-03	Troy Bell, BC	16	124	62	134	444	27.8
2001-02	Marcus Hatten, STJ	16	115	27	100	357	22.3
2000-01	Troy Murphy, ND	16	124	14	102	364	22.8
1999-00	Troy Murphy, ND	16	114	11	108	347	21.7
1998-99	Richard Hamilton, UConn	17	123	38	92	376	22.1
1997-98	Pat Garrity, ND	18	144	25	120	433	24.1
1996-97	Victor Page, GU	18	142	49	85	418	23.2
1995-96	Allen Iverson, GU	18	147	46	117	457	25.4
1994-95	Kerry Kittles, VU	18	154	50	59	417	23.2
1993-94	Donyell Marshall, UConn	18	159	26	118	462	25.7
1992-93	Terry Dehere, SHU	18	118	49	114	399	22.2
1991-92	Chris Smith, UConn	18	129	49	91	398	22.1
1990-91	Eric Murdock, PC	16	135	36	129	435	27.2
1989-90	Mark Tillmon, GU	16	116	35	78	345	21.6
1988-89	Dana Barros, BC	16	116	54	85	371	23.2
1987-88	Dana Barros, BC	16	115	48	72	350	21.9
1986-87	Reggie Williams, GU	16	130	40	68	368	23.0
1985-86	Walter Berry, STJ	16	141	_	77	359	22.4
1984-85	Andre McCloud, SHU	16	124	_	80	328	20.5
1983-84	Chris Mullin, STJ	16	145	_	108	398	24.9
1982-83	Clyde Vaughan, PITT	16	135	_	82	352	22.0
1981-82	Dan Callandrillo, SHU	14	142	_	100	384	27.4
1980-81	John Bagley, BC	14	103	_	99	305	21.8
1979-80	Louie Orr, SYR	6	46	_	31	123	20.5

REBOUNDING

FIELD GOAL PERCENTAGE

		GP	FGM	FGA	PCT.
2015-16	Geoffrey Groselle, CU	18	61	93	.656
2014-15	Daniel Ochefu, VU	18	60	90	.667
2013-14	Doug McDermott, CU	18	180	333	.541
2012-13	Nate Lubick, GU	18	56	95	.589
2011-12	Jack Cooley, ND	18	101	163	.620
2010-11	Gary McGhee, Pitt	18	59	95	.621
2009-10	Arinze Onuaku, SYR	18	92	136	.676
2008-09	DeJuan Blair, Pitt	18	118	207	.570
2007-08	Arinze Onuaku, SYR	18	94	152	.618
2006-07	Roy Hibbert, GU	16	79	111	.712
2005-06	Aaron Gray, PITT	16	95	166	.572
2004-05	Josh Pace, SYR	16	80	132	.606
2003-04	Emeka Okafor, UConn	16	123	204	.603
2002-03	Emeka Okafor, UConn	16	106	181	.586
2001-02	Ryan Gomes, PC	16	83	157	.529
2000-01	Michael Bradley, VU	16	140	207	.676
1999-00	Etan Thomas, SYR	16	80	141	.567
1998-99	Troy Murphy, ND	15	100	199	.503
1997-98	Mario Bland, UM	18	90	145	.621
1996-97	Otis Hill, SYR	18	111	201	.552
1995-96	Otis Hill, SYR	18	93	163	.571
1994-95	John Wallace, SYR	18	116	195	.595
1993-94	Othella Harrington, GU	18	99	171	.579
1992-93	Shawnelle Scott, STJ	17	100	173	.578
1991-92	Alonzo Mourning, GU	18	108	196	.551
1990-91	Marques Bragg, PC	16	82	136	.603
1989-90	Michael Cooper, SHU	16	86	156	.551
1988-89	Stephen Thompson, SYR	16	112	184	.609
1987-88	Derrick Coleman, SYR	16	85	146	.582
1986-87	Derrick Coleman, SYR	16	80	132	.606
1985-86	Dwayne Washington, SYR	16	107	194	.552
1984-85	Patrick Ewing, GU	16	98	164	.598
1983-84	Patrick Ewing, GU	16	107	165	.648
1982-83	Otis Thorpe, PC	16	117	182	.643
1981-82	David Russell, STJ	14	81	147	.551
1980-81	Chuck Aleksinas, UConn	14	73	123	.593
1979-80	Roosevelt Bouie, SYR	6	38	56	.678

THREE-POINT FIELD GOAL PERCENTAGE

IUVPP.	LOIM I LIEFD GOVE	FB	RCE.	AIV	GE
(minimum 1.	.5 made per game)	GP	FGM	FGA	PCT.
2015-16	Kellen Dunham, BU	18	49	99	.495
2014-15	Phil Greene IV, STJ	18	44	96	.458
2013-14	Doug McDermott, CU	18	50	108	.463
2012-13	Eric Atkins, ND	18	31	69	.449
2011-12	Hollis, Thompson, GU	18	32	72	.444
2010-11	Ashton Gibbs, Pitt	15	49	101	.485
2009-10	Austin Freeman, GU	17	41	79	.519
2008-09	Sharaud Curry, PC	18	37	82	.451
2007-08	Kyle McAlarney, ND	18	62	134	.463
2006-07	Scottie Reynolds, VU	16	43	100	.430
2005-06	Ronald Ramon, PITT	16	32	63	.508
2004-05	Chris Quinn, ND	16	43	83	.518
2003-04	Allan Ray, VU	16	50	117	.427
2002-03	Brian Chase, VT	14	28	60	.467
2001-02	Brian Chase, VT	16	38	94	.404
2000-01	Lionel Armstead, WVU	14	32	69	.464
1999-00	Albert Mouring, UConn	16	43	85	.506
1998-99	Chuck Moore, SHU	18	35	73	.479
1997-98	Donnell Williams, SHU	16	36	79	.456
1996-97	Vonteego Cummings, PITT	18	28	63	.444
1995-96	Garrick Thomas, PITT	17	33	63	.524
1994-95	Kerry Kittles, VU	18	50	111	.450
1993-94	Howard Eisley, BC	18	53	103	.515
1992-93	Jake Morton, UM	18	34	80	.425
1991-92	Arturas Karnishovas, SHU	17	26	50	.520
1990-91	Greg Woodard, VU	16	38	80	.475
1989-90	Mark Tillmon, GU	16	35	77	.455
1988-89	Jason Matthews, PITT	16	36	69	.522
1987-88	Jamie Benton, BC	16	25	50	.500
1986-87	Mark Jackson, STJ	16	38	77	.494
	Ernie Lewis, PC	16	55	114	.482



FREE T	'HROW PERCENTAGE					STEAL	S			
	2.5 made per game)	GP	FTM	FTA	PCT.	0015.16	W: D DO	GP	STLS.	AVG.
2015-16	Federico Mussini, STJ	18	41	47	.872	2015-16	Kris Dunn, PC	18	44	2.4
2014-15 2013-14	Myles Davis, XU D'Angelo Harrison, STJ	18 18	68 92	77 102	.883 .902	2014-15 2013-14	Kris Dunn, PC Fuquan Edwin, SHU	18 18	50 38	2.8 2.4
2013-14	LaDontae Henton, PC	18	52	59	.881	2012-13	Michael Carter-Wiliams, SU	18	48	2.7
2011-12	Maalik Wayns, VU	15	66	72	.917	2011-12	Jae Crowder, MU	18	53	2.9
2010-11	Ashton Gibbs, Pitt	15	43	46	.935	2010-11	Jeremy Hazell, SHU	14	34	2.4
2009-10	Sharaud Curry, PC	18	78	89	.876	2009-10	Mac Koshwal, DPU	14	30	2.1
2008-09	Sharaud Curry, PC	18	55	63	.873	2008-09	Paul Gause, SHU	18	46	2.56
2007-08	Craig Austrie, UConn	18	49	54	.907	2007-08	Jeff Xavier, PC	18	49	2.72
2006-07 2005-06	Jonathan Wallace, GU Steve Novak, MU	16 16	47 50	53 52	.887 .962	2006-07 2005-06	Paul Gause, SHU Kyle Lowry, VU	16 16	43 39	2.69 2.44
2003-00	Gerry McNamara, SYR	16	53	59	.898	2004-05	Gerry McNamara, SYR	16	36	2.25
2003-04	Gerry McNamara, SYR	16	53	57	.930	2003-04	Bryant Matthews, VT	16	42	2.62
2002-03	Gerry McNamara, SYR	16	53	55	.964	2002-03	Marcus Hatten, STJ	16	45	2.8
2001-02	Gary Buchanan, VU	16	57	62	.919	2001-02	John Linehan, PC	16	77	4.8
2000-01 1999-00	Gary Buchanan, VU Khalid El-Amin, UConn	16 16	56 57	60 61	.933 .934	2000-01 1999-00	John Linehan, PC Erick Barkley, STJ	16 16	53 47	3.3 3.6
1998-99	Rimas Kaukenas, SHU	18	55	64	.859	1998-99	John Linehan, PC	18	60	3.3
1997-98	Richard Hamilton, UConn	18	82	93	.882	1997-98	Kellii Taylor, PITT	18	54	3.0
1996-97	Austin Croshere, PC	18	84	90	.933	1996-97	Kellii Taylor, PITT	18	54	3.0
1995-96	Geoff Billet, RU	18	48	52	.923	1995-96	Allen Iverson, GU	18	67	3.7
1994-95	Donny Marshall, UConn	17	57	66	.864	1994-95	Allen Iverson, GU	18	64	3.6
1993-94 1992-93	Howard Eisley, BC Bill Curley, BC	18 18	62 90	75 105	.827 .857	1993-94 1992-93	Kerry Kittles, VU Joey Brown, GU	18 17	54 44	3.0 2.6
1991-92	Sean Miller, PITT	18	76	82	.927	1991-92	Jerome Scott, UM	18	43	2.4
1990-91	Sean Miller, PITT	16	48	52	.923	1990-91	Scott Burrell, UConn	16	56	3.5
1989-90	Jason Matthews, PITT	16	80	88	.909	1989-90	Nadav Henefeld, Uconn	16	59	3.7
1988-89	Jason Matthews, PITT	16	80	87	.920	1988-89	Eric Murdock, PC	16	54	3.4
1987-88 1986-87	Tate George, UConn	16 16	45 51	50 56	.900 .911	1987-88 1986-87	Eric Murdock, PC Billy Donovan, PC	16 16	55 31	3.4 1.9
1985-86	Dana Barros, BC Harold Jensen, VU	16	44	51	.863	1900-07	Reggie Williams, GU	16	31	1.9
1984-85	Earl Kelley, UConn	16	63	70	.900	1985-86	Harold Starks, PC	12	37	3.1
1983-84	Chris Mullin, STJ	16	108	118	.915	1984-85	Michael Adams, BC	16	41	2.6
1982-83	Chris Mullin, STJ	16	96	108	.889	1983-84	Michael Adams, BC	16	43	2.7
1981-82	Dan Callandrillo, SHU	14	100	121	.826	1982-83	Michael Adams, BC	16	51	3.2
1980-81 1979-80	Dan Schayes, SYR Vin Caraher, BC	14 6	85 16	97 17	.876 .941	1981-82 1980-81	Dan Callandrillo, SHU Eddie Moss, SYR	14 14	30 34	2.1 2.4
	•	O	10	17	.541	1979-80	Bob Dulin, UConn	6	20	3.3
ASSIS7	rs									
	_	GP	AST.	AVG.		BLOCK	ED SHOTS			
2015-16	Maurice Watson Jr., CU	GP 18	AST. 121	AVG. 6.7		BLOCK	ED SHOTS	GP	BLKS	AVG.
2015-16 2014-15	Maurice Watson Jr., CU Kris Dunn, PC	18 18	121 139	6.7 7.7		2015-16	Kassoum Yakwe, STJ	18	51	2.8
2015-16 2014-15 2013-14	Maurice Watson Jr., CU Kris Dunn, PC Bryce Cotton, PC	18 18 18	121 139 109	6.7 7.7 6.1		2015-16 2014-15	Kassoum Yakwe, STJ Chris Obekpa, STJ	18 16	51 48	2.8 3.0
2015-16 2014-15 2013-14 2012-13	Maurice Watson Jr., CU Kris Dunn, PC Bryce Cotton, PC Vincent Council, PC	18 18 18 18	121 139 109 130	6.7 7.7 6.1 7.2		2015-16 2014-15 2013-14	Kassoum Yakwe, STJ Chris Obekpa, STJ Carson Desrosiers, PC	18 16 17	51 48 38	2.8 3.0 2.2
2015-16 2014-15 2013-14	Maurice Watson Jr., CU Kris Dunn, PC Bryce Cotton, PC	18 18 18	121 139 109	6.7 7.7 6.1		2015-16 2014-15	Kassoum Yakwe, STJ Chris Obekpa, STJ Carson Desrosiers, PC Chris Obekpa, St. John's	18 16	51 48	2.8 3.0
2015-16 2014-15 2013-14 2012-13 2011-12	Maurice Watson Jr., CU Kris Dunn, PC Bryce Cotton, PC Vincent Council, PC Vincent Council, PC	18 18 18 18 17	121 139 109 130 136	6.7 7.7 6.1 7.2 8.0 6.1 5.6		2015-16 2014-15 2013-14 2012-13	Kassoum Yakwe, STJ Chris Obekpa, STJ Carson Desrosiers, PC	18 16 17 18	51 48 38 60	2.8 3.0 2.2 3.3
2015-16 2014-15 2013-14 2012-13 2011-12 2010-11 2009-10 2008-09	Maurice Watson Jr., CU Kris Dunn, PC Bryce Cotton, PC Vincent Council, PC Vincent Council, PC Scoop Jardine, SYR Tory Jackson, ND Levance Fields, Pitt	18 18 18 18 17 18 18	121 139 109 130 136 109 101 147	6.7 7.7 6.1 7.2 8.0 6.1 5.6 8.2		2015-16 2014-15 2013-14 2012-13 2011-12 2010-11 2009-10	Kassoum Yakwe, STJ Chris Obekpa, STJ Carson Desrosiers, PC Chris Obekpa, St. John's Fab Melo, SYR Rick Jackson, SYR Hamady Ndiaye, RU	18 16 17 18 15 18	51 48 38 60 56 51 69	2.8 3.0 2.2 3.3 3.7 2.8 3.8
2015-16 2014-15 2013-14 2012-13 2011-12 2010-11 2009-10 2008-09 2007-08	Maurice Watson Jr., CU Kris Dunn, PC Bryce Cotton, PC Vincent Council, PC Vincent Council, PC Scoop Jardine, SYR Tory Jackson, ND Levance Fields, Pitt Tory Jackson, ND	18 18 18 17 18 18 18 18	121 139 109 130 136 109 101 147	6.7 7.7 6.1 7.2 8.0 6.1 5.6 8.2 5.9		2015-16 2014-15 2013-14 2012-13 2011-12 2010-11 2009-10 2008-09	Kassoum Yakwe, STJ Chris Obekpa, STJ Carson Desrosiers, PC Chris Obekpa, St. John's Fab Melo, SYR Rick Jackson, SYR Hamady Ndiaye, RU Hasheem Thabeet, UConn	18 16 17 18 15 18 18	51 48 38 60 56 51 69 89	2.8 3.0 2.2 3.3 3.7 2.8 3.8 4.9
2015-16 2014-15 2013-14 2012-13 2011-12 2010-11 2009-10 2008-09 2007-08 2006-07	Maurice Watson Jr., CU Kris Dunn, PC Bryce Cotton, PC Vincent Council, PC Vincent Council, PC Scoop Jardine, SYR Tory Jackson, ND Levance Fields, Pitt Tory Jackson, ND Tory Jackson, ND	18 18 18 17 18 18 18 18	121 139 109 130 136 109 101 147 107 96	6.7 7.7 6.1 7.2 8.0 6.1 5.6 8.2 5.9 6.0		2015-16 2014-15 2013-14 2012-13 2011-12 2010-11 2009-10 2008-09 2007-08	Kassoum Yakwe, STJ Chris Obekpa, STJ Carson Desrosiers, PC Chris Obekpa, St. John's Fab Melo, SYR Rick Jackson, SYR Hamady Ndiaye, RU Hasheem Thabeet, UConn Hasheem Thabeet, UConn	18 16 17 18 15 18 18 18	51 48 38 60 56 51 69 89 94	2.8 3.0 2.2 3.3 3.7 2.8 3.8 4.9 5.2
2015-16 2014-15 2013-14 2012-13 2011-12 2010-11 2009-10 2008-09 2007-08 2006-07 2005-06	Maurice Watson Jr., CU Kris Dunn, PC Bryce Cotton, PC Vincent Council, PC Vincent Council, PC Scoop Jardine, SYR Tory Jackson, ND Levance Fields, Pitt Tory Jackson, ND Tory Jackson, ND Marcus Williams, UConn	18 18 18 17 18 18 18 18 16	121 139 109 130 136 109 101 147 107 96 137	6.7 7.7 6.1 7.2 8.0 6.1 5.6 8.2 5.9 6.0 8.6		2015-16 2014-15 2013-14 2012-13 2011-12 2010-11 2009-10 2008-09 2007-08 2006-07	Kassoum Yakwe, STJ Chris Obekpa, STJ Carson Desrosiers, PC Chris Obekpa, St. John's Fab Melo, SYR Rick Jackson, SYR Hamady Ndiaye, RU Hasheem Thabeet, UConn Hasheem Thabeet, UConn Hasheem Thabeet, UConn	18 16 17 18 15 18 18 18 18	51 48 38 60 56 51 69 89 94 60	2.8 3.0 2.2 3.3 3.7 2.8 3.8 4.9 5.2 3.8
2015-16 2014-15 2013-14 2012-13 2011-12 2010-11 2009-10 2008-09 2007-08 2006-07	Maurice Watson Jr., CU Kris Dunn, PC Bryce Cotton, PC Vincent Council, PC Vincent Council, PC Scoop Jardine, SYR Tory Jackson, ND Levance Fields, Pitt Tory Jackson, ND Tory Jackson, ND	18 18 18 17 18 18 18 18	121 139 109 130 136 109 101 147 107 96	6.7 7.7 6.1 7.2 8.0 6.1 5.6 8.2 5.9 6.0		2015-16 2014-15 2013-14 2012-13 2011-12 2010-11 2009-10 2008-09 2007-08	Kassoum Yakwe, STJ Chris Obekpa, STJ Carson Desrosiers, PC Chris Obekpa, St. John's Fab Melo, SYR Rick Jackson, SYR Hamady Ndiaye, RU Hasheem Thabeet, UConn Hasheem Thabeet, UConn	18 16 17 18 15 18 18 18	51 48 38 60 56 51 69 89 94	2.8 3.0 2.2 3.3 3.7 2.8 3.8 4.9 5.2
2015-16 2014-15 2013-14 2012-13 2011-12 2010-11 2009-10 2008-09 2007-08 2006-07 2005-06 2004-05 2003-04 2002-03	Maurice Watson Jr., CU Kris Dunn, PC Bryce Cotton, PC Vincent Council, PC Vincent Council, PC Scoop Jardine, SYR Tory Jackson, ND Levance Fields, Pitt Tory Jackson, ND Tory Jackson, ND Marcus Williams, UConn Marcus Williams, UConn Taliek Brown, UConn Chris Thomas, ND	18 18 18 17 18 18 18 16 16 16 16	121 139 109 130 136 109 101 147 107 96 137 134 108	6.7 7.7 6.1 7.2 8.0 6.1 5.6 8.2 5.9 6.0 8.6 8.4 6.8		2015-16 2014-15 2013-14 2012-13 2011-12 2010-11 2009-10 2008-09 2007-08 2006-07 2005-06 2004-05 2003-04	Kassoum Yakwe, STJ Chris Obekpa, STJ Carson Desrosiers, PC Chris Obekpa, St. John's Fab Melo, SYR Rick Jackson, SYR Hamady Ndiaye, RU Hasheem Thabeet, UConn Hasheem Thabeet, UConn Hasheem Thabeet, UConn Hilton Armstrong, UConn Jason Fraser, VU Emeka Okafor, UConn	18 16 17 18 15 18 18 18 18 16 16 16	51 48 38 60 56 51 69 89 94 60 68 36 66	2.8 3.0 2.2 3.3 3.7 2.8 4.9 5.2 3.8 4.3 2.8 4.1
2015-16 2014-15 2013-14 2012-13 2011-12 2010-11 2009-10 2008-09 2007-08 2006-07 2005-06 2004-05 2003-04 2002-03 2001-02	Maurice Watson Jr., CU Kris Dunn, PC Bryce Cotton, PC Vincent Council, PC Vincent Council, PC Scoop Jardine, SYR Tory Jackson, ND Levance Fields, Pitt Tory Jackson, ND Tory Jackson, ND Marcus Williams, UConn Marcus Williams, UConn Taliek Brown, UConn Chris Thomas, ND Chris Thomas, ND	18 18 18 17 18 18 18 16 16 16 16	121 139 109 130 136 109 101 147 107 96 137 134 108 108	6.7 7.7 6.1 7.2 8.0 6.1 5.6 8.2 5.9 6.0 8.6 8.4 6.8 6.8 8.1		2015-16 2014-15 2013-14 2012-13 2011-12 2010-11 2009-10 2008-09 2007-08 2006-07 2005-06 2004-05 2003-04 2002-03	Kassoum Yakwe, STJ Chris Obekpa, STJ Carson Desrosiers, PC Chris Obekpa, St. John's Fab Melo, SYR Rick Jackson, SYR Hamady Ndiaye, RU Hasheem Thabeet, UConn Hasheem Thabeet, UConn Hasheem Thabeet, UConn Hilton Armstrong, UConn Jason Fraser, VU Emeka Okafor, UConn Emeka Okafor, UConn	18 16 17 18 15 18 18 18 16 16 16 16	51 48 38 60 56 51 69 89 94 60 68 36 66 71	2.8 3.0 2.2 3.3 3.7 2.8 4.9 5.2 3.8 4.3 2.8 4.1 4.4
2015-16 2014-15 2013-14 2012-13 2011-12 2010-11 2009-10 2008-09 2007-08 2006-07 2005-06 2004-05 2003-04 2002-03 2001-02 2000-01	Maurice Watson Jr., CU Kris Dunn, PC Bryce Cotton, PC Vincent Council, PC Vincent Council, PC Scoop Jardine, SYR Tory Jackson, ND Levance Fields, Pitt Tory Jackson, ND Tory Jackson, ND Marcus Williams, UConn Marcus Williams, UConn Taliek Brown, UConn Chris Thomas, ND Chris Thomas, ND Omar Cook, STJ	18 18 18 17 18 18 18 18 16 16 16 16 16	121 139 109 130 136 109 101 147 107 96 137 134 108 130 135	6.7 7.7 6.1 7.2 8.0 6.1 5.6 8.2 5.9 6.0 8.6 8.4 6.8 8.1 8.44		2015-16 2014-15 2013-14 2012-13 2011-12 2010-11 2009-10 2008-09 2007-08 2006-07 2005-06 2004-05 2003-04 2002-03 2001-02	Kassoum Yakwe, STJ Chris Obekpa, STJ Carson Desrosiers, PC Chris Obekpa, St. John's Fab Melo, SYR Rick Jackson, SYR Hamady Ndiaye, RU Hasheem Thabeet, UConn Hasheem Thabeet, UConn Hasheem Thabeet, UConn Hilton Armstrong, UConn Jason Fraser, VU Emeka Okafor, UConn Emeka Okafor, UConn Emeka Okafor, UConn	18 16 17 18 15 18 18 18 16 16 16 16	51 48 38 60 56 51 69 89 94 60 68 36 66 71 70	2.8 3.0 2.2 3.3 3.7 2.8 4.9 5.2 3.8 4.3 2.8 4.1 4.4
2015-16 2014-15 2013-14 2012-13 2011-12 2010-11 2009-10 2008-09 2007-08 2006-07 2005-06 2004-05 2003-04 2002-03 2001-02 2000-01 1999-00	Maurice Watson Jr., CU Kris Dunn, PC Bryce Cotton, PC Vincent Council, PC Vincent Council, PC Scoop Jardine, SYR Tory Jackson, ND Levance Fields, Pitt Tory Jackson, ND Tory Jackson, ND Marcus Williams, UConn Marcus Williams, UConn Taliek Brown, UConn Chris Thomas, ND Chris Thomas, ND Omar Cook, STJ Vernon Jennings, UM	18 18 18 17 18 18 18 16 16 16 16 16 16	121 139 109 130 136 109 101 147 107 96 137 134 108 130 135 111	6.7 7.7 6.1 7.2 8.0 6.1 5.6 8.2 5.9 6.0 8.6 8.4 6.8 8.1 8.44 6.9		2015-16 2014-15 2013-14 2012-13 2011-12 2010-11 2008-09 2007-08 2006-07 2005-06 2004-05 2003-04 2002-03 2001-02 2000-01	Kassoum Yakwe, STJ Chris Obekpa, STJ Carson Desrosiers, PC Chris Obekpa, St. John's Fab Melo, SYR Rick Jackson, SYR Hamady Ndiaye, RU Hasheem Thabeet, UConn Hasheem Thabeet, UConn Hasheem Thabeet, UConn Hilton Armstrong, UConn Jason Fraser, VU Emeka Okafor, UConn Emeka Okafor, UConn Emeka Okafor, UConn Eddie Griffin, SHU	18 16 17 18 15 18 18 18 16 16 16 16 16 15	51 48 38 60 56 51 69 89 94 60 68 36 67 71 70 61	2.8 3.0 2.2 3.3 3.7 2.8 3.8 4.9 5.2 3.8 4.3 2.8 4.1 4.4 4.4
2015-16 2014-15 2013-14 2012-13 2010-11 2009-10 2008-09 2007-08 2006-07 2005-06 2004-05 2003-04 2002-03 2001-02 2000-01 1999-00 1998-99 1997-98	Maurice Watson Jr., CU Kris Dunn, PC Bryce Cotton, PC Vincent Council, PC Vincent Council, PC Scoop Jardine, SYR Tory Jackson, ND Levance Fields, Pitt Tory Jackson, ND Tory Jackson, ND Marcus Williams, UConn Marcus Williams, UConn Taliek Brown, UConn Chris Thomas, ND Chris Thomas, ND Omar Cook, STJ	18 18 18 17 18 18 18 18 16 16 16 16 16	121 139 109 130 136 109 101 147 107 96 137 134 108 130 135	6.7 7.7 6.1 7.2 8.0 6.1 5.6 8.2 5.9 6.0 8.6 8.4 6.8 8.1 8.44		2015-16 2014-15 2013-14 2012-13 2011-12 2010-11 2009-10 2008-09 2007-08 2006-07 2005-06 2004-05 2003-04 2002-03 2001-02	Kassoum Yakwe, STJ Chris Obekpa, STJ Carson Desrosiers, PC Chris Obekpa, St. John's Fab Melo, SYR Rick Jackson, SYR Hamady Ndiaye, RU Hasheem Thabeet, UConn Hasheem Thabeet, UConn Hasheem Thabeet, UConn Hilton Armstrong, UConn Jason Fraser, VU Emeka Okafor, UConn Emeka Okafor, UConn Emeka Okafor, UConn	18 16 17 18 15 18 18 18 16 16 16 16	51 48 38 60 56 51 69 89 94 60 68 36 66 71 70	2.8 3.0 2.2 3.3 3.7 2.8 4.9 5.2 3.8 4.3 2.8 4.1 4.4
2015-16 2014-15 2013-14 2012-13 2010-11 2009-10 2008-09 2007-08 2006-07 2005-06 2004-05 2003-04 2002-03 2001-02 2000-01 1999-00 1998-99 1997-98 1996-97	Maurice Watson Jr., CU Kris Dunn, PC Bryce Cotton, PC Vincent Council, PC Vincent Council, PC Scoop Jardine, SYR Tory Jackson, ND Levance Fields, Pitt Tory Jackson, ND Marcus Williams, UConn Marcus Williams, UConn Taliek Brown, UConn Chris Thomas, ND Chris Thomas, ND Omar Cook, STJ Vernon Jennings, UM Shaheen Holloway, SHU God Shammgod, PC	18 18 18 17 18 18 18 16 16 16 16 16 16 18 18	121 139 109 130 136 109 101 147 107 96 137 134 108 130 135 111 109 119 123	6.7 7.7 6.1 7.2 8.0 6.1 5.6 8.2 5.9 6.0 8.4 6.8 8.1 8.44 6.9 6.1 6.6 6.8		2015-16 2014-15 2013-14 2012-13 2011-12 2010-11 2009-10 2008-09 2007-08 2006-07 2005-06 2004-05 2003-04 2002-03 2001-02 2000-01 1999-00 1998-99 1997-98	Kassoum Yakwe, STJ Chris Obekpa, STJ Carson Desrosiers, PC Chris Obekpa, St. John's Fab Melo, SYR Rick Jackson, SYR Hamady Ndiaye, RU Hasheem Thabeet, UConn Hasheem Thabeet, UConn Hasheem Thabeet, UConn Hilton Armstrong, UConn Jason Fraser, VU Emeka Okafor, UConn Emeka Okafor, UConn Emeka Okafor, UConn Emeka Okafor, UConn Eddie Griffin, SHU Samuel Dalembert, SHU Etan Thomas, SYR	18 16 17 18 15 18 18 18 16 16 16 16 15 16 18	51 48 38 60 56 51 69 89 94 60 68 36 66 71 70 61 63 74 77	2.8 3.0 2.2 3.3 3.7 2.8 4.9 5.2 3.8 4.3 2.8 4.1 4.4 4.4 4.1 3.9 4.1 4.3
2015-16 2014-15 2013-14 2012-13 2010-11 2009-10 2008-09 2007-08 2006-07 2005-06 2004-05 2003-04 2002-03 2001-02 2000-01 1999-00 1998-99 1997-98 1996-97 1995-96	Maurice Watson Jr., CU Kris Dunn, PC Bryce Cotton, PC Vincent Council, PC Vincent Council, PC Scoop Jardine, SYR Tory Jackson, ND Levance Fields, Pitt Tory Jackson, ND Tory Jackson, ND Marcus Williams, UConn Marcus Williams, UConn Taliek Brown, UConn Chris Thomas, ND Chris Thomas, ND Omar Cook, STJ Vernon Jennings, UM Vernon Jennings, UM Shaheen Holloway, SHU God Shammgod, PC Lazarus Sims, SYR	18 18 18 17 18 18 18 16 16 16 16 16 16 18 18 18	121 139 109 130 136 109 101 147 107 96 137 134 108 130 135 111 109 119 123 141	6.7 7.7 6.1 7.2 8.0 6.1 5.6 8.2 5.9 6.0 8.6 8.4 6.8 8.1 8.44 6.9 6.1 6.8 7.8		2015-16 2014-15 2013-14 2012-13 2011-12 2010-11 2009-10 2008-09 2007-08 2006-07 2005-06 2004-05 2003-04 2002-03 2001-02 2000-01 1999-00 1998-99 1997-98 1996-97	Kassoum Yakwe, STJ Chris Obekpa, STJ Carson Desrosiers, PC Chris Obekpa, St. John's Fab Melo, SYR Rick Jackson, SYR Hamady Ndiaye, RU Hasheem Thabeet, UConn Hasheem Thabeet, UConn Hasheem Thabeet, UConn Hilton Armstrong, UConn Jason Fraser, VU Emeka Okafor, UConn Emeka Okafor, UConn Emeka Okafor, UConn Emeka Okafor, UConn Eddie Griffin, SHU Samuel Dalembert, SHU Etan Thomas, SYR Etan Thomas, SYR Jason Lawson, VU	18 16 17 18 15 18 18 18 16 16 16 16 15 16 18 18	51 48 38 60 56 51 69 89 94 60 68 36 66 71 70 61 63 74 77 61	2.8 3.0 2.2 3.3,7 2.8 4.9 5.2 3.8 4.9 4.1 4.4 4.4 4.1 3.9 4.1 4.3 3.4
2015-16 2014-15 2013-14 2012-13 2011-12 2010-11 2009-10 2008-09 2007-08 2006-07 2005-06 2004-05 2003-04 2002-03 2001-02 2000-01 1999-00 1998-99 1997-98 1996-97 1995-96 1994-95	Maurice Watson Jr., CU Kris Dunn, PC Bryce Cotton, PC Vincent Council, PC Vincent Council, PC Scoop Jardine, SYR Tory Jackson, ND Levance Fields, Pitt Tory Jackson, ND Marcus Williams, UConn Marcus Williams, UConn Chris Thomas, ND Chris Thomas,	18 18 18 17 18 18 18 16 16 16 16 16 16 18 18 18	121 139 109 130 136 109 101 147 107 96 137 134 108 135 111 109 119 123 141 107	6.7 7.7 6.1 7.2 8.0 6.1 5.6 8.2 5.9 6.0 8.6 8.4 6.8 8.1 8.44 6.9 6.1 6.6 8.2 5.9		2015-16 2014-15 2013-14 2012-13 2011-12 2010-11 2009-10 2008-09 2007-08 2006-07 2005-06 2004-05 2003-04 2002-03 2001-02 2000-01 1999-00 1998-99 1997-98 1996-97 1995-96	Kassoum Yakwe, STJ Chris Obekpa, STJ Carson Desrosiers, PC Chris Obekpa, St. John's Fab Melo, SYR Rick Jackson, SYR Hamady Ndiaye, RU Hasheem Thabeet, UConn Hasheem Thabeet, UConn Hasheem Thabeet, UConn Hilton Armstrong, UConn Jason Fraser, VU Emeka Okafor, UConn Emeka Okafor, UConn Emeka Okafor, UConn Eddie Griffin, SHU Samuel Dalembert, SHU Etan Thomas, SYR Etan Thomas, SYR Jason Lawson, VU Jason Lawson, VU	18 16 17 18 15 18 18 18 16 16 16 16 16 18 18 18 17	51 48 38 60 56 51 69 89 94 60 68 36 66 71 70 61 63 74 77 61 53	2.8 3.0 2.2 3.3 3.7 2.8 4.9 5.2 3.8 4.3 4.4 4.4 4.1 3.9 4.1 4.3 3.4 3.1
2015-16 2014-15 2013-14 2012-13 2011-12 2010-11 2009-10 2008-09 2007-08 2006-07 2005-06 2004-05 2003-04 2002-03 2001-02 2000-01 1999-00 1998-99 1997-98 1996-97 1995-96 1994-95 1993-94	Maurice Watson Jr., CU Kris Dunn, PC Bryce Cotton, PC Vincent Council, PC Vincent Council, PC Scoop Jardine, SYR Tory Jackson, ND Levance Fields, Pitt Tory Jackson, ND Tory Jackson, ND Marcus Williams, UConn Marcus Williams, UConn Chris Thomas, ND Chris Thomas,	18 18 18 17 18 18 18 16 16 16 16 16 16 18 18 18 18	121 139 109 130 136 109 101 147 107 96 137 134 108 135 111 109 119 123 141 107 131	6.7 7.7 6.1 7.2 8.0 6.1 5.6 8.2 5.9 6.0 8.6 8.4 6.8 8.1 8.44 6.9 6.1 6.6 8.7,8 7.3		2015-16 2014-15 2013-14 2012-13 2011-12 2010-11 2009-10 2007-08 2006-07 2005-06 2004-05 2003-04 2002-03 2001-02 2000-01 1999-00 1998-99 1996-97 1995-96 1994-95	Kassoum Yakwe, STJ Chris Obekpa, STJ Carson Desrosiers, PC Chris Obekpa, St. John's Fab Melo, SYR Rick Jackson, SYR Hamady Ndiaye, RU Hasheem Thabeet, UConn Hasheem Thabeet, UConn Hasheem Thabeet, UConn Hilton Armstrong, UConn Jason Fraser, VU Emeka Okafor, UConn Emeka Okafor, UConn Emeka Okafor, UConn Emeka Okafor, UConn Eddie Griffin, SHU Samuel Dalembert, SHU Etan Thomas, SYR Etan Thomas, SYR Jason Lawson, VU Jason Lawson, VU	18 16 17 18 15 18 18 18 16 16 16 16 16 18 18 18 18 18 18	51 48 38 60 56 51 69 89 94 60 68 36 66 71 70 61 63 74 77 61 53 52	2.8 3.0 2.2 3.3 3.7 2.8 4.9 5.2 3.8 4.3 4.4 4.4 4.1 3.9 4.1 4.3 3.4 3.4 3.1 2.9
2015-16 2014-15 2013-14 2012-13 2011-12 2010-11 2009-10 2008-09 2007-08 2006-07 2005-06 2004-05 2003-04 2002-03 2001-02 2000-01 1999-00 1998-99 1997-98 1996-97 1995-96 1994-95	Maurice Watson Jr., CU Kris Dunn, PC Bryce Cotton, PC Vincent Council, PC Vincent Council, PC Scoop Jardine, SYR Tory Jackson, ND Levance Fields, Pitt Tory Jackson, ND Marcus Williams, UConn Marcus Williams, UConn Chris Thomas, ND Chris Thomas,	18 18 18 17 18 18 18 16 16 16 16 16 16 18 18 18	121 139 109 130 136 109 101 147 107 96 137 134 108 135 111 109 119 123 141 107	6.7 7.7 6.1 7.2 8.0 6.1 5.6 8.2 5.9 6.0 8.6 8.4 6.8 8.1 8.44 6.9 6.1 6.6 8.2 5.9		2015-16 2014-15 2013-14 2012-13 2011-12 2010-11 2009-10 2008-09 2007-08 2006-07 2005-06 2004-05 2003-04 2002-03 2001-02 2000-01 1999-00 1998-99 1997-98 1996-97 1995-96	Kassoum Yakwe, STJ Chris Obekpa, STJ Carson Desrosiers, PC Chris Obekpa, St. John's Fab Melo, SYR Rick Jackson, SYR Hamady Ndiaye, RU Hasheem Thabeet, UConn Hasheem Thabeet, UConn Hasheem Thabeet, UConn Hilton Armstrong, UConn Jason Fraser, VU Emeka Okafor, UConn Emeka Okafor, UConn Emeka Okafor, UConn Eddie Griffin, SHU Samuel Dalembert, SHU Etan Thomas, SYR Etan Thomas, SYR Jason Lawson, VU Jason Lawson, VU	18 16 17 18 15 18 18 18 16 16 16 16 16 18 18 18 17	51 48 38 60 56 51 69 89 94 60 68 36 66 71 70 61 63 74 77 61 53	2.8 3.0 2.2 3.3 3.7 2.8 4.9 5.2 3.8 4.3 4.4 4.4 4.1 3.9 4.1 4.3 3.4 3.1
2015-16 2014-15 2013-14 2012-13 2010-11 2009-10 2008-09 2007-08 2006-07 2005-06 2004-05 2003-04 2002-03 2001-02 2000-01 1999-00 1998-99 1997-98 1996-97 1995-96 1994-95 1993-94 1992-93 1991-92 1990-91	Maurice Watson Jr., CU Kris Dunn, PC Bryce Cotton, PC Vincent Council, PC Vincent Council, PC Scoop Jardine, SYR Tory Jackson, ND Levance Fields, Pitt Tory Jackson, ND Marcus Williams, UConn Marcus Williams, UConn Chris Thomas, ND Chris Thomas, ND Chris Thomas, ND Omar Cook, STJ Vernon Jennings, UM Shaheen Holloway, SHU God Shammgod, PC Lazarus Sims, SYR Kevin Ollie, UConn Abdul Abdullah, PC David Cain, STJ Sean Miller, PITT Jason Buchanan, STJ	18 18 18 17 18 18 18 16 16 16 16 16 16 18 18 18 18 18 18 18 18 18 18 18 18 18	121 139 109 130 136 109 101 147 107 96 137 134 108 130 135 111 109 119 123 141 107 131 133 141 107 108 139 139 141 147 147 147 147 147 147 147 147 147	6.7 7.7 6.1 7.2 8.0 6.1 5.6 8.2 5.9 6.0 8.4 6.8 8.1 8.44 6.9 6.1 6.6 6.8 7.8 7.4 7.0 5.9		2015-16 2014-15 2013-14 2012-13 2011-12 2010-11 2009-10 2008-09 2007-08 2006-07 2005-06 2004-05 2003-04 2002-03 2001-02 2000-01 1999-00 1998-99 1997-98 1996-97 1995-96 1994-95 1993-94 1992-93 1991-92	Kassoum Yakwe, STJ Chris Obekpa, STJ Carson Desrosiers, PC Chris Obekpa, St. John's Fab Melo, SYR Rick Jackson, SYR Hamady Ndiaye, RU Hasheem Thabeet, UConn Hasheem Thabeet, UConn Hasheem Thabeet, UConn Hilton Armstrong, UConn Jason Fraser, VU Emeka Okafor, UConn Emeka Okafor, UConn Emeka Okafor, UConn Eddie Griffin, SHU Samuel Dalembert, SHU Etan Thomas, SYR Etan Thomas, SYR Jason Lawson, VU Jason Lawson, VU Jonyell Marshall, UConn Conrad McRae, SYR Alonzo Mourning, GU	18 16 17 18 15 18 18 18 16 16 16 16 15 16 18 18 18 18 18 18 18 18 18 18 18 18 18	51 48 38 60 56 51 69 89 94 60 68 36 66 71 70 61 53 52 56 59 93	2.8 3.0 2.2 3.3 3.7 2.8 4.9 5.2 3.8 4.9 4.4 4.4 4.4 4.1 3.9 4.1 4.3 3.4 3.1 3.3 3.5 2.9 3.1 3.1 3.1 3.1 3.1 3.1 3.1 3.1 3.1 3.1
2015-16 2014-15 2013-14 2012-13 2010-11 2009-10 2008-09 2007-08 2006-07 2005-06 2004-05 2003-04 2002-03 2001-02 2000-01 1999-00 1998-99 1997-98 1996-97 1995-96 1994-95 1993-94 1992-93 1991-92 1990-91 1989-90	Maurice Watson Jr., CU Kris Dunn, PC Bryce Cotton, PC Vincent Council, PC Vincent Council, PC Scoop Jardine, SYR Tory Jackson, ND Levance Fields, Pitt Tory Jackson, ND Marcus Williams, UConn Marcus Williams, UConn Chris Thomas, ND Chris Thomas, ND Omar Cook, STJ Vernon Jennings, UM Vernon Jennings, UM Shaheen Holloway, SHU God Shammgod, PC Lazarus Sims, SYR Kevin Ollie, UConn Abdul Abdullah, PC David Cain, STJ Sean Miller, PITT Jason Buchanan, STJ Darelle Porter, PITT	18 18 18 17 18 18 18 16 16 16 16 16 18 18 18 18 18 18 18 18 18 18 18 18 18	121 139 109 130 136 109 101 147 107 96 137 134 108 130 135 111 109 119 123 141 107 131 133 126 95 121	6.7 7.7 6.1 7.2 8.0 6.1 5.6 8.2 5.9 6.0 8.4 6.8 8.1 8.44 6.9 6.8 7.8 7.3 7.4 7.0 7.6		2015-16 2014-15 2013-14 2012-13 2011-12 2010-11 2009-10 2008-09 2007-08 2006-07 2005-06 2004-05 2003-04 2002-03 2001-02 2000-01 1999-00 1998-99 1997-98 1996-97 1995-96 1994-95 1993-94 1992-93 1991-92 1990-91	Kassoum Yakwe, STJ Chris Obekpa, STJ Carson Desrosiers, PC Chris Obekpa, St. John's Fab Melo, SYR Rick Jackson, SYR Hamady Ndiaye, RU Hasheem Thabeet, UConn Hasheem Thabeet, UConn Hasheem Thabeet, UConn Hilton Armstrong, UConn Jason Fraser, VU Emeka Okafor, UConn Emeka Okafor, UConn Emeka Okafor, UConn Eddie Griffin, SHU Samuel Dalembert, SHU Etan Thomas, SYR Etan Thomas, SYR Jason Lawson, VU Jason Lawson, VU Jonyell Marshall, UConn Conrad McRae, SYR Alonzo Mourning, GU Dikembe Mutombo, GU	18 16 17 18 15 18 18 18 16 16 16 16 15 16 18 18 18 18 18 18 18 18 18 18 18 18 18	51 48 38 60 56 51 69 89 94 60 68 36 66 71 70 61 53 52 56 59 93 73	2.8 3.0 2.2 3.3 3.7 2.8 4.9 5.2 3.8 4.9 4.1 4.4 4.4 4.1 3.9 4.1 3.4 3.4 3.1 2.9 3.3 3.7 4.9 4.0 4.0 4.0 3.0 3.0 4.0 4.0 3.0 4.0 3.0 3.0 4.0 3.0 3.0 4.0 3.0 3.0 4.0 3.0 3.0 3.0 3.0 3.0 3.0 3.0 3.0 3.0 3
2015-16 2014-15 2013-14 2012-13 2011-12 2010-11 2009-10 2008-09 2007-08 2006-07 2005-06 2004-05 2003-04 2002-03 2001-02 2000-01 1999-00 1998-99 1997-98 1996-97 1995-96 1994-95 1993-94 1992-93 1991-92 1980-91 1988-89	Maurice Watson Jr., CU Kris Dunn, PC Bryce Cotton, PC Vincent Council, PC Vincent Council, PC Scoop Jardine, SYR Tory Jackson, ND Levance Fields, Pitt Tory Jackson, ND Marcus Williams, UConn Marcus Williams, UConn Chris Thomas, ND Chris Thomas, STJ Vernon Jennings, SYR Kevin Ollie, UConn Abdul Abdullah, PC David Cain, STJ Sean Miller, PITT Jason Buchanan, STJ Darelle Porter, PITT Sherman Douglas, SYR	18 18 18 17 18 18 18 16 16 16 16 16 18 18 18 18 18 18 16 16 16 16 16 16 16 16 16 16	121 139 109 130 136 109 101 147 107 96 137 134 108 130 135 111 109 119 123 141 107 131 133 126 95 121 137	6.7 7.7 6.1 7.2 8.0 6.1 5.6 8.2 5.9 6.0 8.4 6.8 8.1 8.44 6.9 6.1 6.8 7.8 7.3 7.4 7.0 9.7 7.6 8.6		2015-16 2014-15 2013-14 2012-13 2011-12 2010-11 2009-10 2008-09 2007-08 2006-07 2005-06 2004-05 2003-04 2002-03 2001-02 2000-01 1998-99 1997-98 1996-97 1995-96 1994-95 1993-94 1992-93 1991-92 1990-91 1989-90	Kassoum Yakwe, STJ Chris Obekpa, STJ Carson Desrosiers, PC Chris Obekpa, St. John's Fab Melo, SYR Rick Jackson, SYR Hamady Ndiaye, RU Hasheem Thabeet, UConn Hasheem Thabeet, UConn Hasheem Thabeet, UConn Hilton Armstrong, UConn Jason Fraser, VU Emeka Okafor, UConn Etan Thomas, SYR Samuel Dalembert, SHU Etan Thomas, SYR Jason Lawson, VU Jason Lawson, VU Jason Lawson, VU Donyell Marshall, UConn Conrad McRae, SYR Alonzo Mourning, GU Dikembe Mutombo, GU	18 16 17 18 15 18 18 18 16 16 16 15 16 18 18 18 18 18 18 18 18 18 18 18 18 18	51 48 38 60 56 51 69 89 94 60 68 36 66 71 70 61 63 74 77 61 53 52 56 59 93 73 69	2.8 3.0 2.2 3.3,7 2.8 4.9 5.2 3.8 4.9 4.1 4.4 4.1 3.1 2.9 3.1,3 5.2 4.3 4.3 4.3 4.3 4.3 4.3 4.3 4.3 4.3 4.3
2015-16 2014-15 2013-14 2012-13 2011-12 2010-11 2009-10 2008-09 2007-08 2005-06 2004-05 2003-04 2002-03 2001-02 2000-01 1999-00 1998-99 1997-98 1996-97 1995-96 1994-95 1993-94 1992-93 1991-92 1989-90 1988-89 1987-88	Maurice Watson Jr., CU Kris Dunn, PC Bryce Cotton, PC Vincent Council, PC Vincent Council, PC Vincent Council, PC Scoop Jardine, SYR Tory Jackson, ND Levance Fields, Pitt Tory Jackson, ND Marcus Williams, UConn Marcus Williams, UConn Chris Thomas, ND Chris Thomas, STJ Vernon Jennings, UM V	18 18 18 17 18 18 18 16 16 16 16 16 16 18 18 18 18 18 18 18 18 18 18 18 18 18	121 139 109 136 109 101 147 107 137 134 108 108 135 111 109 119 123 141 107 131 133 126 95 121 137 141	6.7 7.7 6.1 7.2 8.0 6.1 5.6 8.2 5.9 6.0 8.4 6.8 8.4 6.8 6.1 6.6 6.8 7.3 7.4 7.0 5.9 7.6 8.6 8.8		2015-16 2014-15 2013-14 2012-13 2011-12 2010-11 2009-10 2007-08 2006-07 2005-06 2004-05 2003-04 2001-02 2000-01 1999-00 1998-99 1997-98 1996-97 1995-96 1994-95 1993-94 1992-93 1991-92 1990-91 1988-89	Kassoum Yakwe, STJ Chris Obekpa, STJ Carson Desrosiers, PC Chris Obekpa, St. John's Fab Melo, SYR Rick Jackson, SYR Hamady Ndiaye, RU Hasheem Thabeet, UConn Hasheem Thabeet, UConn Hilton Armstrong, UConn Jason Fraser, VU Emeka Okafor, UConn Emeka Okafor, UConn Emeka Okafor, UConn Eddie Griffin, SHU Samuel Dalembert, SHU Etan Thomas, SYR Etan Thomas, SYR Etan Thomas, SYR Jason Lawson, VU Jason Lawson, VU Jonyell Marshall, UConn Conrad McRae, SYR Alonzo Mourning, GU Dikembe Mutombo, GU Alonzo Mourning, GU	18 16 17 18 15 18 18 18 16 16 16 16 15 16 18 18 18 18 18 18 18 18 18 16 16 16 16 16 16 16 16 16 16 16 16 16	51 48 38 60 56 51 69 89 94 60 68 36 66 71 70 61 53 52 56 59 93 73 69 71	2.8 3.0 2.2 3.3,7 2.8 4.9 5.2 3.8 4.9 4.1 4.4 4.1 3.9 4.1 3.1 2.9 3.1 3.2 4.3 4.4 4.4 4.4 4.1 3.1 4.3 4.3 4.4 4.4 4.4 4.4 4.4 4.4 4.5 4.6 4.6 4.6 4.6 4.6 4.6 4.6 4.6 4.6 4.6
2015-16 2014-15 2013-14 2012-13 2011-12 2010-11 2009-10 2008-09 2007-08 2006-07 2005-06 2004-05 2003-04 2002-03 2001-02 2000-01 1998-99 1997-98 1996-97 1995-96 1994-95 1993-94 1992-93 1991-92 1990-91 1988-89 1987-88 1987-88 1986-87	Maurice Watson Jr., CU Kris Dunn, PC Bryce Cotton, PC Vincent Council, PC Vincent Council, PC Scoop Jardine, SYR Tory Jackson, ND Levance Fields, Pitt Tory Jackson, ND Tory Jackson, ND Marcus Williams, UConn Marcus Williams, UConn Taliek Brown, UConn Chris Thomas, ND Chris Thomas, ND Omar Cook, STJ Vernon Jennings, UM Vernon Jennings, UM Shaheen Holloway, SHU God Shammgod, PC Lazarus Sims, SYR Kevin Ollie, UConn Abdul Abdullah, PC David Cain, STJ Sean Miller, PITT Jason Buchanan, STJ Darelle Porter, PITT Sherman Douglas, SYR Sherman Douglas, SYR	18 18 18 17 18 18 18 16 16 16 16 16 16 18 18 18 18 18 18 18 18 18 18 18 18 18	121 139 109 136 109 101 147 107 137 134 108 130 135 111 109 119 123 141 107 131 133 126 95 121 137 141	6.7 7.7 6.1 7.2 8.0 6.1 5.6 8.2 5.9 6.0 8.4 6.8 8.4 6.8 7.8 7.4 7.0 5.9 7.6 8.8 7.8 7.4 7.0 8.8 8.8 7.4		2015-16 2014-15 2013-14 2012-13 2011-12 2010-11 2009-10 2008-09 2007-08 2006-07 2005-06 2004-05 2003-04 2002-03 2001-02 2000-01 1999-00 1998-99 1997-98 1996-97 1995-96 1994-95 1993-94 1992-93 1991-92 1990-91 1988-89 1987-88	Kassoum Yakwe, STJ Chris Obekpa, STJ Carson Desrosiers, PC Chris Obekpa, St. John's Fab Melo, SYR Rick Jackson, SYR Hamady Ndiaye, RU Hasheem Thabeet, UConn Hasheem Thabeet, UConn Hilton Armstrong, UConn Jason Fraser, VU Emeka Okafor, UConn Conn Emeka Okafor, UConn Emeka Okafor, UConn Emeka Okafor, UConn Conn Emeka Okafor, UConn Emeka Okafor, U	18 16 17 18 15 18 18 18 16 16 16 15 16 18 18 18 18 18 18 18 11 18 18 18 18 18	51 48 38 60 56 51 69 89 94 60 68 36 66 71 70 61 53 52 56 59 93 73 69 71 43	2.8 3.0 2.2 3.3,7 2.8 4.9 5.2 3.8 4.1 4.4 4.1 3.1 4.3 3.1 2.1 3.5 4.6 3.1 3.1 4.4 4.1 4.1 4.1 3.1 4.1 4.1 4.1 4.1 4.1 4.1 4.1 4.1 4.1 4
2015-16 2014-15 2013-14 2012-13 2011-12 2010-11 2009-10 2008-09 2007-08 2005-06 2004-05 2003-04 2002-03 2001-02 2000-01 1999-00 1998-99 1997-98 1996-97 1995-96 1994-95 1993-94 1992-93 1991-92 1989-90 1988-89 1987-88	Maurice Watson Jr., CU Kris Dunn, PC Bryce Cotton, PC Vincent Council, PC Vincent Council, PC Vincent Council, PC Scoop Jardine, SYR Tory Jackson, ND Levance Fields, Pitt Tory Jackson, ND Marcus Williams, UConn Marcus Williams, UConn Chris Thomas, ND Chris Thomas, STJ Vernon Jennings, UM V	18 18 18 17 18 18 18 16 16 16 16 16 16 18 18 18 18 18 18 18 18 18 18 18 18 18	121 139 109 136 109 101 147 107 137 134 108 108 135 111 109 119 123 141 107 131 133 126 95 121 137 141	6.7 7.7 6.1 7.2 8.0 6.1 5.6 8.2 5.9 6.0 8.4 6.8 8.4 6.8 6.1 6.6 6.8 7.3 7.4 7.0 5.9 7.6 8.6 8.8		2015-16 2014-15 2013-14 2012-13 2011-12 2010-11 2009-10 2007-08 2006-07 2005-06 2004-05 2003-04 2002-03 2001-02 2000-01 1999-00 1998-99 1997-98 1996-97 1995-96 1994-95 1993-94 1992-93 1991-92 1990-91 1988-89	Kassoum Yakwe, STJ Chris Obekpa, STJ Carson Desrosiers, PC Chris Obekpa, St. John's Fab Melo, SYR Rick Jackson, SYR Hamady Ndiaye, RU Hasheem Thabeet, UConn Hasheem Thabeet, UConn Hilton Armstrong, UConn Jason Fraser, VU Emeka Okafor, UConn Emeka Okafor, UConn Emeka Okafor, UConn Eddie Griffin, SHU Samuel Dalembert, SHU Etan Thomas, SYR Etan Thomas, SYR Etan Thomas, SYR Jason Lawson, VU Jason Lawson, VU Jonyell Marshall, UConn Conrad McRae, SYR Alonzo Mourning, GU Dikembe Mutombo, GU Alonzo Mourning, GU	18 16 17 18 15 18 18 18 16 16 16 16 15 16 18 18 18 18 18 18 18 18 18 16 16 16 16 16 16 16 16 16 16 16 16 16	51 48 38 60 56 51 69 89 94 60 68 36 66 71 70 61 53 52 56 59 93 73 69 71	2.8 3.0 2.2 3.3,7 2.8 4.9 5.2 3.8 4.9 4.1 4.4 4.1 3.9 4.1 3.1 2.9 3.1 3.2 4.3 4.4 4.4 4.4 4.1 3.1 4.3 4.3 4.4 4.4 4.4 4.4 4.4 4.4 4.5 4.6 4.6 4.6 4.6 4.6 4.6 4.6 4.6 4.6 4.6
2015-16 2014-15 2013-14 2012-13 2011-12 2010-11 2009-10 2007-08 2006-07 2005-06 2004-05 2003-04 2002-03 2001-02 2000-01 1999-00 1998-99 1997-98 1996-97 1995-96 1994-95 1993-94 1992-93 1991-92 1990-91 1988-89 1987-88 1986-87 1985-86 1984-85 1988-87 1985-86	Maurice Watson Jr., CU Kris Dunn, PC Bryce Cotton, PC Vincent Council, PC Vincent Council, PC Scoop Jardine, SYR Tory Jackson, ND Levance Fields, Pitt Tory Jackson, ND Marcus Williams, UConn Marcus Williams, UConn Chris Thomas, ND Chris Thomas, ND Chris Thomas, ND Omar Cook, STJ Vernon Jennings, UM Shaheen Holloway, SHU God Shammgod, PC Lazarus Sims, SYR Kevin Ollie, UConn Abdul Abdullah, PC David Cain, STJ Sean Miller, PITT Jason Buchanan, STJ Darelle Porter, PITT Sherman Douglas, SYR Sherman Douglas, SYR Sherman Douglas, SYR Mark Jackson, STJ Dwayne Washington, SYR Dwayne Washington, SYR	18 18 18 17 18 18 18 16 16 16 16 16 16 18 18 18 18 18 18 18 16 16 16 16 16 16 16 16 16 16 16 16 16	121 139 109 130 136 109 101 147 107 96 137 134 108 130 135 111 109 119 123 141 107 131 133 126 95 121 137 141 118 150 91 110	6.7 7.7 6.1 7.2 8.0 6.8 5.9 6.0 8.4 6.8 8.1 8.44 6.9 7.3 7.4 7.6 9.7 8.6 8.8 7.9 7.6 8.8 7.9 7.6 8.8 7.9 7.6 8.9 7.0 7.0 7.0 7.0 7.0 7.0 7.0 7.0 7.0 7.0		2015-16 2014-15 2013-14 2012-13 2011-12 2010-11 2009-10 2008-09 2007-08 2006-07 2005-06 2004-05 2003-04 2002-03 2001-02 2000-01 1999-00 1998-99 1997-98 1996-97 1995-96 1994-95 1993-94 1992-93 1991-92 1990-91 1988-89 1987-88 1986-87 1985-86 1984-85	Kassoum Yakwe, STJ Chris Obekpa, STJ Carson Desrosiers, PC Chris Obekpa, St. John's Fab Melo, SYR Rick Jackson, SYR Hamady Ndiaye, RU Hasheem Thabeet, UConn Hasheem Thabeet, UConn Hasheem Thabeet, UConn Hilton Armstrong, UConn Jason Fraser, VU Emeka Okafor, UConn Conn Emeka Okafor, UConn Emeka Okafor, UConn Emeka Okafor, UConn Conn Emeka Okafor, UConn Conn Emeka Okafor, UConn Emeka Okafor, UConn Emeka Okafor, UConn Conn Emeka Okafor, UConn Em	18 16 17 18 15 18 18 18 16 16 16 16 17 18 18 18 18 18 18 18 18 18 18 18 18 18	51 48 38 60 56 51 69 89 94 60 68 36 66 71 70 61 53 52 56 59 93 73 69 71 43 49 52 74	2.8 3.0 2.2 3.3 3.7 2.8 4.9 5.2 3.8 4.9 4.1 4.4 4.1 3.4 4.1 3.4 3.4 3.1 3.5 4.6 4.3 4.3 4.3 4.3 4.3 4.3 4.3 4.3 4.3 4.3
2015-16 2014-15 2013-14 2012-13 2011-12 2010-11 2009-10 2008-09 2007-08 2005-06 2004-05 2003-04 2002-03 2001-02 2000-01 1999-00 1998-99 1997-98 1996-97 1995-96 1994-95 1993-94 1992-93 1991-92 1990-91 1988-89 1987-88 1986-87 1985-86 1984-85 1983-84 1982-83	Maurice Watson Jr., CU Kris Dunn, PC Bryce Cotton, PC Vincent Council, PC Vincent Council, PC Vincent Council, PC Scoop Jardine, SYR Tory Jackson, ND Levance Fields, Pitt Tory Jackson, ND Marcus Williams, UConn Marcus Williams, UConn Chris Thomas, ND Chris Thom	18 18 18 17 18 18 18 18 16 16 16 16 16 16 18 18 18 18 18 18 18 18 18 18	121 139 109 130 136 109 101 147 107 96 137 134 108 130 135 111 107 131 141 107 131 133 126 95 121 137 141 118 150 91 110 101	6.7 7.7 6.1 7.2 8.0 6.6 8.2 5.9 6.0 8.4 4.8 6.8 8.1 4.6 6.8 7.8 9.7 7.4 9.7 7.6 9.7 7.6 9.7 9.7 9.7 9.7 9.7 9.7 9.7 9.7 9.7 9.7		2015-16 2014-15 2013-14 2012-13 2011-12 2010-11 2009-10 2008-09 2007-08 2006-07 2005-06 2004-05 2003-04 2002-03 2001-02 2000-01 1998-99 1997-98 1996-97 1995-96 1994-95 1993-94 1992-93 1991-92 1990-91 1988-89 1987-88 1986-87 1985-86 1984-85 1984-85 1983-84	Kassoum Yakwe, STJ Chris Obekpa, STJ Carson Desrosiers, PC Chris Obekpa, St. John's Fab Melo, SYR Rick Jackson, SYR Hamady Ndiaye, RU Hasheem Thabeet, UConn Hasheem Thabeet, UConn Hilton Armstrong, UConn Jason Fraser, VU Emeka Okafor, UConn Emeka Okafor, UConn Emeka Okafor, UConn Emeka Okafor, UConn Eddie Griffin, SHU Samuel Dalembert, SHU Etan Thomas, SYR Etan Thomas, SYR Jason Lawson, VU Jason Lawson, VU Jonyell Marshall, UConn Conrad McRae, SYR Alonzo Mourning, GU Dikembe Mutombo, GU Alonzo Mourning, GU Tom Greis, VU Charles Smith, PITT Harold Pressley, VU Patrick Ewing, GU Patrick Ewing, GU	18 16 17 18 15 18 18 18 16 16 16 15 16 18 18 18 18 18 18 18 18 18 18 18 18 18	51 48 38 60 56 51 69 89 94 60 68 36 66 71 70 61 53 52 56 59 93 73 69 71 49 52 74 65	2.8 3.0 2.2 3.3,7 2.8 4.9 5.2 8.4 4.4 4.1 3.1 4.3 4.1 4.3 3.1 3.1 3.1 3.1 3.1 3.1 3.1 3.1 3.1 3
2015-16 2014-15 2013-14 2012-13 2011-12 2010-11 2009-10 2008-09 2007-08 2005-06 2004-05 2003-04 2002-03 2001-02 2000-01 1999-00 1998-99 1997-98 1996-97 1995-96 1994-95 1993-94 1992-93 1991-92 1990-91 1988-89 1987-88 1986-87 1985-86 1984-85 1983-84 1982-83 1981-82	Maurice Watson Jr., CU Kris Dunn, PC Bryce Cotton, PC Vincent Council, PC Vincent Council, PC Vincent Council, PC Scoop Jardine, SYR Tory Jackson, ND Levance Fields, Pitt Tory Jackson, ND Tory Jackson, ND Marcus Williams, UConn Marcus Williams, UConn Chris Thomas, ND Chris Thom	18 18 18 18 17 18 18 18 16 16 16 16 16 16 16 16 16 16	121 139 109 130 136 109 101 147 107 137 134 108 130 135 111 109 119 123 141 107 131 133 126 95 121 137 141 118 150 91 110 179	6.7 7.7 6.1 7.2 8.1 5.6 8.2 5.9 6.8 8.4 6.8 8.4 6.1 6.8 7.8 9.7 7.4 7.0 9.7 6.8 7.8 9.7 7.8 9.7 9.7 9.7 9.7 9.7 9.7 9.7 9.7 9.7 9.7		2015-16 2014-15 2013-14 2012-13 2011-12 2010-11 2009-10 2007-08 2006-07 2005-06 2004-05 2003-04 2002-03 2001-02 2000-01 1999-00 1998-99 1997-98 1996-97 1995-96 1994-95 1993-94 1992-93 1991-92 1990-91 1988-89 1987-88 1988-87 1985-86 1984-85 1983-84 1983-84	Kassoum Yakwe, STJ Chris Obekpa, STJ Carson Desrosiers, PC Chris Obekpa, St. John's Fab Melo, SYR Rick Jackson, SYR Hamady Ndiaye, RU Hasheem Thabeet, UConn Hasheem Thabeet, UConn Hilton Armstrong, UConn Jason Fraser, VU Emeka Okafor, UConn Conn Emeka Okafor, UConn Emeka Okafor, UConn Emeka Okafor, UConn Conn Emeka Okafor, UConn Emeka Okafor, U	18 16 17 18 15 18 18 18 16 16 16 16 17 18 18 18 18 18 18 18 19 19 19 19 19 19 19 19 19 19 19 19 19	51 48 38 60 56 51 69 89 94 60 68 36 66 71 70 61 53 52 56 59 93 73 69 71 43 49 52 74 65 53	2.8 3.0 2.2 3.3,7 2.8 4.9 5.2 3.8 4.9 4.1 4.4 4.1 3.1 4.3 3.1 2.9 3.1 3.2 4.3 4.4 4.4 4.1 3.1 3.1 3.1 4.4 4.4 4.1 3.1 3.1 3.1 3.1 3.1 3.1 3.1 3.1 3.1 3
2015-16 2014-15 2013-14 2012-13 2011-12 2010-11 2009-10 2008-09 2007-08 2006-07 2005-06 2004-05 2003-04 2002-03 2001-02 2000-01 1999-00 1998-99 1997-98 1996-97 1995-96 1994-95 1993-94 1992-93 1991-92 1990-91 1988-89 1987-88 1986-87 1985-86 1984-85 1983-84 1982-83 1981-82 1980-81	Maurice Watson Jr., CU Kris Dunn, PC Bryce Cotton, PC Vincent Council, PC Vincent Council, PC Scoop Jardine, SYR Tory Jackson, ND Levance Fields, Pitt Tory Jackson, ND Tory Jackson, ND Marcus Williams, UConn Marcus Williams, UConn Taliek Brown, UConn Chris Thomas, ND Chris Thomas, ND Omar Cook, STJ Vernon Jennings, UM Vernon Jennings, UM Shaheen Holloway, SHU God Shammgod, PC Lazarus Sims, SYR Kevin Ollie, UConn Abdul Abdullah, PC David Cain, STJ Sean Miller, PITT Jason Buchanan, STJ Darelle Porter, PITT Sherman Douglas, SYR Sherman Douglas, SYR Sherman Douglas, SYR Sherman Douglas, SYR Mark Jackson, STJ Dwayne Washington, SYR Dwayne Washington, SYR Ricky Tucker, PC Stewart Granger, VU Stewart Granger, VU	18 18 18 17 18 18 18 18 16 16 16 16 16 16 18 18 18 18 18 18 18 18 18 18	121 139 109 130 136 109 101 147 107 96 137 134 108 130 135 111 107 131 141 107 131 133 126 95 121 137 141 118 150 91 110 101	6.7 7.7 6.1 7.2 8.0 1 5.6 8.2 5.9 6.0 8.4 6.8 8.1 4 6.1 6.6 8.8 7.9 7.6 6.8 7.9 7.6 6.8 7.9 7.6 6.8 7.0 7.0 7.0 7.0 7.0 7.0 7.0 7.0 7.0 7.0		2015-16 2014-15 2013-14 2012-13 2011-12 2010-11 2009-10 2008-09 2007-08 2006-07 2005-06 2004-05 2003-04 2002-03 2001-02 2000-01 1998-99 1997-98 1996-97 1995-96 1994-95 1993-94 1992-93 1991-92 1990-91 1988-89 1987-88 1988-87 1988-85 1983-84 1982-83 1981-82	Kassoum Yakwe, STJ Chris Obekpa, STJ Carson Desrosiers, PC Chris Obekpa, St. John's Fab Melo, SYR Rick Jackson, SYR Hamady Ndiaye, RU Hasheem Thabeet, UConn Hasheem Thabeet, UConn Hasheem Thabeet, UConn Hilton Armstrong, UConn Jason Fraser, VU Emeka Okafor, UConn Conn Emeka Okafor, UConn Emeka Okafor, UConn Emeka Okafor, UConn Conn Emeka Okafor, UConn Emeka Okafor	18 16 17 18 15 18 18 18 16 16 16 15 16 18 18 18 18 18 18 18 18 18 18 18 18 18	51 48 38 60 56 51 69 89 94 60 68 36 67 77 61 53 52 56 59 93 73 69 74 77 61 52 56 57 57 57 57 57 57 57 57 57 57 57 57 57	2.8 3.0 2.2 3.3.7 2.8 4.9 5.2 3.8 4.9 4.1 4.4 4.1 3.4 1.3 3.5 2.6 4.3 4.4 4.7 3.1 3.6 4.3 4.3 4.3 4.3 4.3 4.3 4.3 4.3 4.3 4.3
2015-16 2014-15 2013-14 2012-13 2011-12 2010-11 2009-10 2008-09 2007-08 2006-07 2005-06 2004-05 2003-04 2002-03 2001-02 2000-01 1999-00 1998-99 1997-98 1996-97 1995-96 1994-95 1993-94 1992-93 1991-92 1990-91 1988-89 1987-88 1986-87 1985-86 1984-85 1983-84 1982-83 1981-82	Maurice Watson Jr., CU Kris Dunn, PC Bryce Cotton, PC Vincent Council, PC Vincent Council, PC Vincent Council, PC Scoop Jardine, SYR Tory Jackson, ND Levance Fields, Pitt Tory Jackson, ND Tory Jackson, ND Marcus Williams, UConn Marcus Williams, UConn Chris Thomas, ND Chris Thom	18 18 18 17 18 18 18 18 16 16 16 16 16 16 16 16 16 16	121 139 109 136 109 101 147 107 96 137 134 108 130 135 111 109 119 123 141 107 131 133 126 95 121 137 141 118 150 91 110 179 190 101 107 107 107 107 107 107 107 107 10	6.7 7.7 6.1 7.2 8.1 5.6 8.2 5.9 6.8 8.4 6.8 8.4 6.1 6.8 7.8 9.7 7.4 7.0 9.7 6.8 7.8 9.7 7.8 9.7 9.7 9.7 9.7 9.7 9.7 9.7 9.7 9.7 9.7		2015-16 2014-15 2013-14 2012-13 2011-12 2010-11 2009-10 2007-08 2006-07 2005-06 2004-05 2003-04 2002-03 2001-02 2000-01 1999-00 1998-99 1997-98 1996-97 1995-96 1994-95 1993-94 1992-93 1991-92 1990-91 1988-89 1987-88 1988-87 1985-86 1984-85 1983-84 1983-84	Kassoum Yakwe, STJ Chris Obekpa, STJ Carson Desrosiers, PC Chris Obekpa, St. John's Fab Melo, SYR Rick Jackson, SYR Hamady Ndiaye, RU Hasheem Thabeet, UConn Hasheem Thabeet, UConn Hilton Armstrong, UConn Jason Fraser, VU Emeka Okafor, UConn Conn Emeka Okafor, UConn Emeka Okafor, UConn Emeka Okafor, UConn Conn Emeka Okafor, UConn Emeka Okafor, U	18 16 17 18 15 18 18 18 16 16 16 16 16 16 16 16 16 16 16 16 16	51 48 38 60 56 51 69 89 94 60 68 36 66 71 70 61 53 52 56 59 93 73 69 71 43 49 52 74 65 53	2.8 3.0 2.2 3.3,7 2.8 4.9 5.2 3.8 4.9 4.1 4.4 4.1 3.1 4.3 3.1 2.9 3.1 3.2 4.3 4.4 4.4 4.1 3.1 3.1 3.1 4.4 4.4 4.1 3.1 3.1 3.1 3.1 3.1 3.1 3.1 3.1 3.1 3

BIG EAST Coaching Records

BIG EAST ALL-TIME WINNINGEST COACHES BY VICTORIES

COACH, TEAM Jim Boeheim, Syracuse Jim Calhoun, Connecticut * John Thompson, Georgetown Jay Wright, Villanova Mike Brey, Notre Dame Lou Carnesecca, St. John's	WON 416 309 231 159 146 139	LOST 221 181 123 107 100 80	PCT653 .631 .653 .598 .593 .635	YEARS 34 26 20 14 13 13	CHA 50 35 33 13 10	29 19 13 13 13	.633 .648 .717 .500 .435 .522
John Thompson III, Georgetown Jamie Dixon, Pittsburgh Rick Pitino, PC/Louisville Rollie Massimino, Villanova Steve Lappas, Villanova P.J. Carlesimo, Seton Hall Leonard Hamilton, Miami Paul Evans, Pittsburgh Buzz Williams, Marquette Jim O'Brien, Boston College Al Skinner, Boston College Tim Welsh, Providence Mick Cronin, Cincinnati Mike Jarvis, St. John's Bob Huggins, West Virginia Rick Barnes, Providence Gale Catlett, West Virginia Craig Esherick, Georgetown Ben Howland, Pittsburgh John Beilein, West Virginia Louis Orr, Seton Hall Ed Cooley, Providence Pete Gillen, Providence Dom Perno, Connecticut Stan Heath, USF Tommy Amaker, Seton Hall Kevin Willard, Seton Hall Tom Crean, Marquette Norm Roberts, St. John's Ralph Willard, Pittsburgh Gary Williams, Boston College Steve Lavin, St. John's Bobby Gonzalez, Seton Hall Gary Waters, Rutgers Kevin Bannon, Rutgers Perry Clark, Miami John MacLeod, Notre Dame Roy Chipman, Pittsburgh Chris Mack, Xavier Fran Fraschilla, St. John's	133 127 126 123 97 90 77 76 74 74 72 63 57 52 49 46 43 41 39 38 38 37 35 34 34 33 33 41 31 29 27 27 27 26 22 22	83 66 67 92 79 130 95 70 45 133 72 101 73 36 30 60 85 99 45 46 41 43 86 79 95 65 22 73 64 45 46 47 47 46 46 47 47 47 47 47 47 47 47 47 47 47 47 47	.616 .658 .653 .572 .551 .409 .448 .521 .622 .357 .507 .416 .463 .613 .634 .464 .386 .438 .597 .477 .459 .479 .473 .318 .340 .471 .532 .397 .318 .345 .397 .318 .345 .357 .357 .358 .357 .358 .358 .358 .358 .358 .358 .358 .358	11 10 10 12 9 12 10 8 6 11 8 6 7 6 4 4 5 5 5 4 4 4 7 6 4 4 5 5 4 4 4 4 4 4 4 4 4 4 4 4 4 4 4	14 12 15 13 10 13 5 4 5 9 8 1 6 7 7 5 1 5 8 4 1 4 5 1 3 4 4 5 1 6 7 6 7 6 7 7 7 7 8 7 8 7 8 7 8 7 8 7 8	10 9 7 12 8 10 9 8 6 10 7 9 6 4 3 5 6 6 3 5 5 3 4 7 5 4 5 3 3 5 5 4 4 3 3 3 4 4 2 2	.583 .571 .682 .556 .556 .357 .333 .455 .474 .533 .100 .500 .143 .455 .727 .444 .167 .571 .556 .125 .375 .500 .400 .286 .375 .200 .333 .400 .333 .500 .636 .700 .500 .500 .500 .500 .500 .500 .500
George Blaney, Seton Hall/UConn* Tom Davis, Boston College Jerry Wainwright, DePaul Keno Davis, Providence Mike Rice, Rutgers Greg McDermott, Creighton Oliver Purnell, DePaul Joe Mullaney, Providence Fred Hill, Rutgers Chris Holtmann, Butler Bob Wenzel, Rutgers Ricky Stokes, Virginia Tech Matt Doherty, Notre Dame Andy Kennedy, Cincinnati Seth Greenberg, Virginia Tech Mike Dunlap, St. John's * Steve Wojciechowski,	22 21 21 19 18 21 16 16 13 12 11 10 9 8 8	39 17 53 39 41 20 80 52 59 7 27 38 9 10 13	.361 .553 .284 .328 .305 .512 .167 .235 .181 .632 .289 .208 .500 .471 .444	3 3 5 3 3 2 5 4 4 4 1 2 3 1 1 1 1 1 1	0 1 1 1 2 3 1 2 0 0 0 0 1 0	3 3 2 3 3 2 5 4 2 1 2 0 1 1 1 1 1 1	.000 .250 .333 .250 .400 .333 .167 .333 .000 .000 .500 .000
Marquette Gordon Chiesa, Providence Bill Raftery, Seton Hall Brandon Miller, Butler Gary Walters, Providence	5 5 4 4	15 12 17 15 19	.250 .294 .227 .211 .174	1 1 2 1 2	1 0 0 0 1	1 1 2 1 2	.500 .000 .000 .000 .333

COACH, TEAM	WON	LOST	PCT.	YEARS	CHA	MPIO	NSHIP
Robert McCullum, USF	4	28	.125	2	0	0	-
Dave Leitao, DePaul	3	16	.158	1	0	1	.000
Hoddy Mahon, Seton Hall	2	13	.133	1	0	1	.000
Chris Mullin, St. John's	1	18	.053	1	0	1	.000
Kevin Clark, St. John's	1	15	.063	1	0	0	-
Tracy Webster, DePaul	1	16	.059	0	0	1	.000





Active coaches In **bold**. Overall records include championship games*

^{*} George Blaney coached three BIG EAST games in 2011-12 for Connecticut in place of Jim Calhoun. Mike Dunlap coached St. John's during the BIG EAST portion of the 2011-12 season in place of Steve Lavin.

Championship Results



2016 (MADISON SQUARE GARDEN)

First round: No. 8 Georgetown 70, No. 9 DePaul 53;
No. 7 Marquette 101, No. 10 St. John's 93.

Quarterfinals: No. 1 Villanova 81, No. 8 Georgetown 67; No. 4 Providence 74, No. 5 Butler 60; No. 2 Xavier 80, No. 7 Marquette 72. No. 3 Seton Hall 81, No. 6

Creighton 73.

Semifinals: No. 1 Villanova 76, No. 4 Providence 68; No. 3 Seton Hall 87, No. 2 Xavier 83.

Final: No. 3 Seton Hall 69, No. 1 Villanova 67
All-Tournament Team: Khadeen Carrington,
(Seton Hall), Ismael Sanogo (Seton Hall), Josh Hart
(Villanova), Kris Jenkins (Villanova), Trevon Bluiett
(Xavier)

Dave Gavitt Trophy: Isaiah Whitehead (Seton Hall)

2015 (MADISON SQUARE GARDEN)

First round: No. 10 Creighton 78, No. 7 DePaul 63;
No. 9 Marquette 78, No. 8 Seton Hall 56.

Quarterfinals: No. 1 Villanova 84, No. 9 Marquette
49; No. 4 Providence 74, No. 5 St. John's 57; No. 2
Georgetown 60, No. 10 Creighton 55; No. 6 Xavier 67,
No. 3 Butler 61 (ot).

Semifinals: No. 1 Villanova 63, No. 4 Providence 61; No. 6 Xavier 65, No. 2 Georgetown 63. Final: No. 1 Villanova 69, No. 6 Xavier 52. All-Tournament Team: Vauntes Smith-Rivera (Georgetown), Kris Dunn (Providence), Dylan Ennis (Villanova), Darrun Hilliard (Villanova), Jalen Reynolds, (Xavier).

Dave Gavitt Trophy: Josh Hart (Villanova)

2014 (MADISON SQUARE GARDEN)

First round: No. 10 DePaul 60, No. 7 Georgetown 56; No. 8 Seton Hall 51, No. 9 Butler 50

Quarterfinals: No. 8 Seton Hall 64, No. 1 Villanova 63; No. 4 Providence 79, No. 5 St. John's 74; No. 2 Creighton 84, No. 10 DePaul 62.

No. 3 Xavier 68, No. 6 Marquette 65

Semifinals: No. 4. Providence 80, No. 8 Seton Hall 74; No. 2 Creighton 86, No. 3 Xavier 78

Final: No. 4 Providence 65, No. 2 Creighton 58

All-Tournament Team: Doug McDermott (Creighton), Austin Chatman (Creighton), LaDontae Henton (Providence), Eugene Teague (Seton Hall), Semai

Dave Gavitt Trophy: Bryce Cotton (Providence)

Christon (Xavier)

2013 (MADISON SQUARE GARDEN) First round: No. 12 Seton Hall 46, No. 13 USF 42 (ot); No. 11 Rutgers 76, No. 14 DePaul 57 Second round: No. 9 Cincinnati 61, No. 8 Providence 44: No. 5 Syracuse 75. No. 12 Seton Hall 63: No. 7 Villanova 66, No. 10 St. John's 53; No. 6 Notre Dame 69, No. 11 Rutgers 61 Quarterfinals: No. 1 Georgetown 62, No. 9 Cincinnati 43; No. 5 Syracuse 62, No. 4 Pittsburgh 59; No. 2 Louisville 74, No. 7 Villanova 55; No. 6 Notre Dame 73, No. 3 Marguette 65 Semifinals: No. 5 Syracuse 58, No. 1 Georgetown 55; No. 2 Louisville 69, No. 6 Notre Dame 57 Final: No. 2 Louisville 78. No. 5 Syracuse 61 All-Tournament Team: Russ Smith (Louisville), James Southerland (Syracuse), Brandon Triche (Syracuse), Markel Starks (Georgetown), Pat Connaughton (Notre Dame).

2012 (MADISON SQUARE GARDEN)

First round: No. 9 Connecticut 81, No. 16 DePaul 67;

No. 13 Pittsburgh 73, No. 12 St. John's 59;

No. 10 Seton Hall 79, No. 15 Providence 47;

No. 14 Villanova 70, No. 11 Rutgers 49.

Second round: No. 9 Connecticut 71, No. 8 West Virginia 67 (ot); No. 5 Georgetown 64, No. 13 Pittsburgh 52; No. 7 Louisville 61, No. 10 Seton Hall 55; No. 6 USF 56, No. 14 Villanova 47.

Quarterfinals: No. 1 Syracuse 58, No. 9 Connecticut 55; No. 4 Cincinnati 72, No. 5 Georgetown 70 (2ot); No. 7 Louisville 84, No. 2 Marquette 71; No. 3 Notre Dame 57, No. 6 USF 53.

Semifinals: No. 4 Cincinnati 71, No. 1 Syracuse 68; No. 7 Louisville 64, No. 3 Notre Dame 50. Final: No. 7 Louisville 50, No. 4 Cincinnati 44. All-Tournament Team: Yancy Gates (Cincinnati), Cashmere Wright (Cincinnati), Gorgui Deng (Louisville), Kyle Kuric (Louisville), Dion Waiters (Syracuse). Dave Gavitt Trophy: Peyton Siva (Louisville)

2011 (MADISON SQUARE GARDEN)

First round: No. 9 Connecticut 97, No. 16 DePaul 71; No. 13 Rutgers 76, No. 12 Seton Hall 70 (ot); No. 15 USF 70, No. 10 Villanova 69; No. 11 Marquette 87, No. 14 Providence 66

Second round: No. 9 Connecticut 79, No. 8
Georgetown 62; No. 5 St. John's 65, No. 13 Rutgers
63; No. 7 Cincinnati 87, No. 15 USF 61; No. 11
Marquette 67, No. 6 West Virginia 61.
Quarterfinals: No. 9 Connecticut 76, No. 1
Pittsburgh 74; No. 4 Syracuse 79, No. 5 St. John's 73;
No. 2 Notre Dame 89, No. 7 Cincinnati 51;
No. 3 Louisville 54, No. 11 Marquette 56.
Semifinals: No. 9 Connecticut 76, No. 4 Syracuse
71 (ot); No. 3 Louisville 83, No. 2 Notre Dame 77 (ot).
Final: No. 9 Connecticut 69, No. 3 Louisville 66.
All-Tournament Team: Jeremy Lamb (Connecticut),
Preston Knowles (Louisville), Peyton Siva (Louisville),
Scott Martin (Notre Dame), Rick Jackson (Syracuse).
Dave Gavitt Trophy: Kemba Walker (Connecticut).

2010 (MADISON SQUARE GARDEN) First round: No. 9 USF 58, No. 16 DePaul 49: No. 13 St. John's 73. No. 12 Connecticut 51: No. 10 Seton Hall 109, No. 15 Providence 106; No. 11 Cincinnati 69, No. 14 Rutgers 68. Second round: No. 8 Georgetown 69, No. 9 USF 49; No. 5 Marquette 57, No. 13 St. John's 55; No. 7 Notre Dame 68, No. 10 Seton Hall 56; No. 11 Cincinnati 69, No. 6 Louisville 66. Quarterfinals: No. 8 Georgetown 91, No. 1 Syracuse 84; No. 5 Marquette 80, No. 4 Villanova 76; No. 7 Notre Dame 50, No. 2 Pittsburgh 45; No. 3 West Virginia 54, No. 11 Cincinnati 51. Semifinals: No. 8 Georgetown 80, No. 5 Marquette 57; No. 3 West Virginia 53, No. 7 Notre Dame 51. Final: No. 3 West Virginia 60, No. 8 Georgetown 58. All-Tournament Team: Greg Monroe (Georgetown), Chris Wright (Georgetown), Lazar Hayward (Marquette), Tory Jackson (Notre Dame), Kevin Jones (West Virginia).

Dave Gavitt Trophy: Da'Sean Butler (West Virginia).

2009 (MADISON SQUARE GARDEN) First round: No. 16 DePaul 67, No. 9 Cincinnati 57; No. 13 St. John's 64, No. 12 Georgetown 59; No. 10 Notre Dame 61, No. 15 Rutgers 50; No. 11 Seton Hall 68, No. 14 USF 54. Second round: No. 8 Providence 83, No. 16 DePaul 74; No. 5 Marguette 74, No. 13 St. John's 45; No. 7 West Virginia 74, No. 10 Notre Dame 62; No. 6 Syracuse 89, No. 11 Seton Hall 74. Quarterfinals: No. 1 Louisville 73, No. 8 Providence 55; No. 4 Villanova 76, No. 5 Marquette 75; No. 7 West Virginia 74, No. 2 Pittsburgh 60; No. 6 Syracuse 127, No. 3 Connecticut 117 (6ot). Semifinals: No. 1 Louisville 69, No. 4 Villanova 55; No. 6 Syracuse 74, No. 7 West Virginia 69 (ot). Final: No. 1 Louisville 76, No. 6 Syracuse 66. All-Tournament Team: A.J. Price (Connecticut), Earl Clark (Louisville), Terrence Williams (Louisville), Eric Devendorf (Syracuse), Devin Ebanks (West Virginia).

Dave Gavitt Trophy: Jonny Flynn (Syracuse).

2008 (MADISON SQUARE GARDEN) First round: No. 8 Villanova 82, No. 9 Syracuse 63; No. 5 West Virginia 58, No. 12 Providence 53; No. 7 Pittsburgh 70, No. 10 Cincinnati 64; No. 6 Marquette 67, No. 11 Seton Hall 54. Quarterfinals: No. 1 Georgetown 82, No. 8 Villanova 63; No. 5 West Virginia 78, No. 4 Connecticut 72; No. 7 Pittsburgh 76, No. 2 Louisville 69 (ot); No. 6 Marquette 89, No. 3 Notre Dame 79. Semifinals: No. 1 Georgetown 72, No. 5 West Virginia 55; No. 7 Pittsburgh 68, No. 6 Marquette 61. Final: No. 7 Pittsburgh 74, No. 1 Georgetown 65. All-Tournament Team: Roy Hibbert (Georgetown), Jessie Sapp (Georgetown), Jerel McNeal (Marquette), Levance Fields (Pittsburgh), Joe Alexander (West Virginia).

Dave Gavitt Trophy: Sam Young (Pittsburgh).

2007 (MADISON SQUARE GARDEN) First round: No. 9 Villanova 75, No. 8 DePaul 67; No. 5 Syracuse 78, No. 12 Connecticut 65; No. 7 West Virginia 92, No. 10 Providence 79; No. 6 Marguette 76, No. 11 St. John's 67. Quarterfinals: No. 1 Georgetown 62, No. 9 Villanova 57: No. 4 Notre Dame 89. No. 5 Syracuse 83: No. 2 Louisville 82, No. 7 West Virginia 71 (2ot); No. 3 Pittsburgh 89, No. 6 Marquette 79. Semifinals: No. 1 Georgetown 84, No. 4 Notre Dame 82; No. 3 Pittsburgh 65, No. 2 Louisville 59. Final: No. 1 Georgetown 65, No. 3 Pittsburgh 42. All-Tournament Team: Roy Hibbert (Georgetown). DaJuan Summers (Georgetown), Terrence Williams (Louisville). Russell Carter (Notre Dame). Antonio Graves (Pittsburgh).

Dave Gavitt Trophy: Jeff Green (Georgetown).

Dave Gavitt Trophy: Peyton Siva (Louisville)

Championship Results

2006 (MADISON SQUARE GARDEN)

First round: No. 9 Syracuse 74, No. 8 Cincinnati 73; No. 5 Georgetown 67, No. 12 Notre Dame 63; No. 10 Rutgers 61, No. 7 Seton Hall 48; No. 6 Pittsburgh 61, No. 11 Louisville 56.

Quarterfinals: No. 9 Syracuse 86, No. 1 Connecticut 84 (ot); No. 5 Georgetown 62, No. 4 Marquette 59; No. 2 Villanova 87, No. 10 Rutgers 55; No. 6 Pittsburgh 68, No. 3 West Virginia 57.

Semifinals: No. 9 Syracuse 58, No. 5 Georgetown 57; No. 6 Pittsburgh 68, No. 2 Villanova 54.

Final: No. 9 Syracuse 65, No. 6 Pittsburgh 61.

All-Tournament Team: Aaron Gray (Pittsburgh), Carl Krauser (Pittsburgh), Demetris Nichols (Syracuse), Darryl Watkins (Syracuse), Randy Foye (Villanova).

Dave Gavitt Trophy: Gerry McNamara (Syracuse).

2005 (MADISON SQUARE GARDEN)

First round: No. 8 West Virginia 82, No. 9 Providence 59; No. 7 Georgetown 56, No. 10 Seton Hall 51; No. 11 Rutgers 72, No. 6 Notre Dame 65.

Quarterfinals: No. 8 West Virginia 78, No. 1 Boston College 72; No. 4 Villanova 67, No. 5 Pittsburgh 58; No. 2 Connecticut 66, No. 7 Georgetown 62; No. 3 Syracuse 81, No. 11 Rutgers 57.

Semifinals: No. 8 West Virginia 78, No. 4 Villanova 76; No. 3 Syracuse 67, No. 2 Connecticut 63.

Final: No. 3 Syracuse 68, No. 8 West Virginia 59.

All-Tournament Team: Gerry McNamara (Syracuse), Josh Pace (Syracuse), Mike Gansey (West Virginia), Kevin Pittsnogle (West Virginia), Randy Foye (Villanova).

Dave Gavitt Trophy: Hakim Warrick (Syracuse).

2004 (MADISON SQUARE GARDEN) First round: No. 8 Virginia Tech 61, No. 9 Rutgers 58; No. 5 Boston College 68, No. 12 Georgetown 57; No. 7 Notre Dame 65, No. 10 West Virginia 65; No. 11 Villanova 61, No. 5 Seton Hall 60. Quarterfinals: No. 1 Pittsburgh 74, No. 8 Virginia Tech 61; No. 5 Boston College 57, No. 4 Syracuse 54; No. 2 Connecticut 66, No. 7 Notre Dame 58; No. 11 Villanova 69, No. 3 Providence 66 Semifinals: Pittsburgh 62, Boston College 53; Connecticut 84, Villanova 67. Final: Connecticut 61, Pittsburgh 58. All-Tournament Team: Craig Smith (Boston College), Chris Taft (Pittsburgh), Carl Krauser (Pittsburgh), Jaron Brown (Pittsburgh), Taliek Brown (Connecticut). Dave Gavitt Trophy: Ben Gordon (Connecticut).

2003 (MADISON SQUARE GARDEN)

First round: East No. 5 St. John's 83, West No. 4

Notre Dame 80; East No. 3 Providence 73,

West No. 6 West Virginia 50; West No. 5 Georgetown

46, East No. 4 Villanova 41; West No. 3 Seton Hall 67,

East No. 6 Miami 52.

Quarterfinals: East No. 1 Boston College 82, East No. 5 St. John's 75 (ot); West No. 2 Pittsburgh 67, East No. 3 Providence 57; West No. 1 Syracuse 74, West No. 5 Georgetown 69; East No. 2 Connecticut 83, West No. 3 Seton Hall 70.

Semifinals: Pittsburgh 61, Boston College 48; Connecticut 80, Syracuse 67.

Final: Pittsburgh 74, Connecticut 56.

All-Tournament Team: Brandin Knight (Pittsburgh), Ben Gordon (Connecticut), Emeka Okafor (Connecticut), Craig Smith (Boston College), Carmelo Anthony (Syracuse).

Dave Gavitt Trophy: Julius Page (Pittsburgh).

2002 (MADISON SQUARE GARDEN)

First round: East No. 4 Boston College 60,
West No. 5 Rutgers 55; West No. 3 Georgetown 68,
East No. 6 Providence 67; East No. 5 Villanova 78,
East No. 4 Syracuse 64; East No. 3 St. John's 64,
West No. 6 Seton Hall 58.

Quarterfinals: West No. 1 Pittsburgh 76, East No. 4 Boston College 62; East No. 2 Miami 84, West No. 3 Georgetown 76 (ot); East No. 1 Connecticut 72, East No. 5 Villanova 70; West No. 2 Notre Dame 83, East No. 3 St. John's 63. Semifinals: Pittsburgh 76, Miami 71; Connecticut 82, Notre Dame 77.

Final: Connecticut 74, Pittsburgh 65 (20t).

All-Tournament Team: Ben Gordon (Connecticut),
Brandin Knight (Pittsburgh), Ontario Lett (Pittsburgh),
Chris Thomas (Notre Dame), Marcus Barnes (Miami).

Dave Gavitt Trophy: Caron Butler (Connecticut)

2001 (MADISON SQUARE GARDEN)

First round: East No. 3 Villanova 82, West No. 4 West Virginia 71; West No. 6 Seton Hall 78, East No. 3 St. John's 66; West No. 5 Pittsburgh 78, East No. 4 Miami 69; West No. 3 Syracuse 86, East No. 6 Connecticut 75.

Quarterfinals: East No. 1 Boston College 93, East No. 3 Villanova 79; West No. 6 Seton Hall 58, West No. 2 Georgetown 40; West No. 5 Pittsburgh 66, West No. 1 Notre Dame 54; West No. 3 Syracuse 55, East No. 2 Providence 54.

Semifinals: Boston College 75, Seton Hall 48; Pittsburgh 55, Syracuse 54 (ot).

Final: Boston College 79, Pittsburgh 57.

All-Tournament Team: Eddie Griffin (Seton Hall),
Preston Shumpert (Syracuse), Ricardo Greer
(Pittsburgh), Xavier Singletary (Boston College),
Jonathan Beerbohm (Boston College).

Dave Gavitt Trophy: Troy Bell (Boston College).

2000 (MADISON SQUARE GARDEN)

First round: No. 9 Georgetown 70, No. 8 West Virginia 67; No. 4 Connecticut 70, No. 13 Boston College 55; No. 5 Seton Hall 85, No. 12 Providence 65; No. 7 Notre Dame 74, No. 10 Rutgers 62; No. 6 Villanova 65, No. 11 Pittsburgh 55. Quarterfinals: Georgetown 76, No. 1 Syracuse 72; Connecticut 79, Seton Hall 64; No. 2 Miami 61, Notre Dame 58; No. 3 St. John's 75, Villanova 70. Semifinals: Connecticut 70, Georgetown 55; St. John's 58, Miami 57.

Final: St. John's 80, Connecticut 70.

All-Tournament Team: Erick Barkley (St. John's),
Khalid El-Amin (Connecticut), Lavor Postell
(St. John's), Albert Mouring (Connecticut),
Lee Scruggs (Georgetown).

Dave Gavitt Trophy: Bootsy Thornton (St. John's).

1999 (MADISON SQUARE GARDEN)

First round: No. 9 Seton Hall 79, No. 8 Notre Dame 69; No. 4 Syracuse 96, No. 13 Boston College 55; No. 5 Villanova 73, No. 12 West Virginia 61; No. 10 Georgetown 68, No. 7 Providence 66; No. 6 Rutgers 64, No. 11 Pittsburgh 51.

Quarterfinals: No. 1 Connecticut 57, Seton Hall 56; Syracuse 70, Villanova 62; No. 2 Miami 65, Georgetown 54; No. 3 St. John's 77, Rutgers 62.

Semifinals: Connecticut 71, Syracuse 50; St. John's 62, Miami 59.

Final: Connecticut 82, St. John's 63.

All-Tournament Team: Richard Hamilton

All-Tournament Team: Richard Hamilton (Connecticut), Khalid El-Amin (Connecticut), Erick Barkley (St. John's), Tim James (Miami), Etan Thomas (Syracuse).

Dave Gavitt Trophy: Kevin Freeman (Connecticut)

1998 (MADISON SQUARE GARDEN)

First round: No. 8 Providence 72, No. 9 Notre Dame 55; No. 13 Georgetown 62, No. 4 Miami 56; No. 12 Rutgers 72, No. 5 West Virginia 65; No. 7 Villanova 96, No. 10 Pittsburgh 93 (2ot); No. 11 Boston College 97, No. 6 Seton Hall 87 (ot). Quarterfinals: No. 1 Connecticut 64, Providence 55; Rutgers 61, Georgetown 60; No. 2 Syracuse 69, Villanova 66; No. 3 St. John's 91, Boston College 80. Semifinals: Connecticut 64, Rutgers 50; Syracuse 69, St. John's 67 (ot). Final: Connecticut 69, Syracuse 64. All-Tournament Team: Richard Hamilton (Connecticut), Rashamel Jones (Connecticut), Ron Artest (St. John's), Ryan Blackwell (Syracuse), Todd Burgan (Syracuse). Dave Gavitt Trophy: Khalid El-Amin, (Connecticut)

Championship Results



1997 (MADISON SQUARE GARDEN) First round: No. 8 Syracuse 84, No. 9 Notre Dame 66; No. 4 Providence 77, No. 13 Rutgers 56; No. 5 West Virginia 77, No. 12 Seton Hall 57: No. 7 Miami 76, No. 10 St. John's 68 (ot); No. 6 Pittsburgh 63, No. 11 Connecticut 62. Quarterfinals: No. 1 Villanova 80, Syracuse 70; Providence 76, West Virginia 69; No. 2 Georgetown 63, Miami 59: No. 3 Boston College 76, Pittsburgh 68. Semifinals: Villanova 73, Providence 63; Boston College 70, Georgetown 58. Final: Boston College 70, Villanova 58 All-Tournament Team: James "Scoonie" Penn (Boston College), Danya Abrams (Boston College), Duane Woodward (Boston College), Tim Thomas (Villanova), Alvin Williams (Villanova), Victor Page (Georgetown).

Dave Gavitt Trophy: James "Scoonie" Penn (Boston College)

1996 (MADISON SQUARE GARDEN)

First round: No. 9 Seton Hall 80, No. 8 West Virginia 78; No. 4 Syracuse 76, No. 13 Notre Dame 55; No. 5 Boston College 70, No. 12 Pittsburgh 66; No. 7 Miami 77, No. 10 Rutgers 67; No. 6 Providence 80, No. 11 St. John's 72.

Quarterfinals: No. 1 Connecticut 79, Seton Hall 58; Syracuse 69, Boston College 61; No. 2 Georgetown 92, Miami 62; No. 3 Villanova 78, Providence 68. Semifinals: Connecticut 85, Syracuse 67; Georgetown 84, Villanova 76.

Final: Connecticut 75, Georgetown 74
All-Tournament Team: Ray Allen (Connecticut),
Allen Iverson (Georgetown), Kerry Kittles (Villanova),
Travis Knight (Connecticut), Victor Page (Georgetown),
John Wallace (Syracuse).

Dave Gavitt Trophy: Victor Page (Georgetown)

1995 (MADISON SQUARE GARDEN)

First round: No. 9 Pittsburgh 74, No. 8 St. John's 71; No. 10 Boston College 89. No. 7 Seton Hall 87 (ot). Quarterfinals: No. 4 Georgetown 69, No. 5 Miami 58; No. 1 Connecticut 81, Pittsburgh 78; No. 2 Villanova 68, Boston College 64; No. 6 Providence 71, No. 3 Syracuse 69 (ot).

Semifinals: Villanova 90, Providence 75; Connecticut 88, Georgetown 81.

Final: Villanova 94, Connecticut 78

All-Tournament Team: Kerry Kittles (Villanova),
Jason Lawson (Villanova), Ray Allen (Connecticut),
Austin Croshere (Providence), Allen Iverson
(Georgetown), Danya Abrams (Boston College).

Dave Gavitt Trophy: Kerry Kittles (Villanova)

1994 (MADISON SQUARE GARDEN)

First round: No. 9 St. John's 80, No. 8 Pittsburgh 72; No. 7 Seton Hall 69, No. 10 Miami 51.

Quarterfinals: No. 4 Providence 77, No. 5 Villanova 66; No. 1 Connecticut 97, St. John's 77; Seton Hall 81, No. 2 Syracuse 80 (ot); No. 6 Georgetown 81, No. 3 Boston College 58.

Semifinals: Providence 69, Connecticut 67; Georgetown 76, Seton Hall 71 (ot).

Final: Providence 74, Georgetown 64.

All-Tournament Team: Michael Smith (Providence), Rob Phelps (Providence), Dickey Simpkins (Providence), George Butler (Georgetown), Othella Harrington (Georgetown), Donyell Marshall (Connecticut).

Dave Gavitt Trophy: Michael Smith (Providence)

1993 (MADISON SQUARE GARDEN)

First round: No. 8 Georgetown 67, No. 9 Miami 40; No. 7 Boston College 74, No. 10 Villanova 70 (ot). Quarterfinals: No. 5 Providence 73, No. 4 Connecticut 55; No. 1 Seton Hall 83, Georgetown 69; No. 2 St. John's 76, Boston College 56; No. 3 Syracuse 55, No. 6 Pittsburgh 50.

Semifinals: Seton Hall 69, Providence 60; Syracuse 84, St. John's 72.

Final: Seton Hall 103, Syracuse 70.

All-Tournament Team: Terry Dehere (Seton Hall), Jerry Walker (Seton Hall), Adrian Autry (Syracuse), Lawrence Moten (Syracuse), David Cain (St. John's), Dickey Simpkins (Providence), Arturas Karnishovas (Seton Hall).

Dave Gavitt Trophy: Terry Dehere (Seton Hall)

1992 (MADISON SQUARE GARDEN)

First round: No. 10 Miami 83, No. 7 Pittsburgh 71; No. 8 Boston College 78, No. 9 Providence 68. Quarterfinals: No. 3 St. John's 64, No. 6 Connecticut 59 (ot); No. 2 Georgetown 77, Miami 64; No. 1 Seton Hall 62, Boston College 60; No. 5 Syracuse 55, No. 4 Villanova 52.

Semifinals: Syracuse 70, Seton Hall 66; Georgetown 68, St. John's 64.

Final: Syracuse 56, Georgetown 54.

All-Tournament Team: Lawrence Moten (Syracuse), Alonzo Mourning (Georgetown), Dave Johnson (Syracuse), Malik Sealy (St. John's), TerryDehere (Seton Hall), Jerome Scott (Miami).

Dave Gavitt Trophy: Alonzo Mourning (Georgetown)

1991 (MADISON SQUARE GARDEN)

First round: No. 8 Villanova 74, No. 9 Boston College 73.

Quarterfinals: No. 4 Seton Hall 70, No. 5 Pittsburgh 69; No. 8 Villanova 70, No. 1

Syracuse 68; No. 7 Providence 72, No. 2 St. John's 64; No. 6 Georgetown 68, No. 3 Connecticut 49. **Semifinals:** Seton Hall 74, Villanova 72; Georgetown 71, Providence 55.

Final: Seton Hall 74, Georgetown 62.

All-Tournament Team: Oliver Taylor (Seton Hall), Anthony Avent (Seton Hall), Dikembe Mutombo (Georgetown), Alonzo Mourning (Georgetown), Eric Murdock (Providence), Marc Dowdell (Villanova). Dave Gavitt Trophy: Oliver Taylor (Seton Hall). 1990 (MADISON SQUARE GARDEN)

First round: No. 8 Pittsburgh 88, No. 9 Boston College 70.

Quarterfinals: No. 2 Connecticut 76, No. 7 Seton Hall 58; No. 3 Georgetown 78, No. 6 Providence 77; No. 1 Syracuse 58, Pittsburgh 55; No. 5 Villanova 70, No. 4 St. John's 60.

Semifinals: Connecticut 65, Georgetown 60, Syracuse 73, Villanova 61.

Final: Connecticut 78, Syracuse 75.

All-Tournament Team: John Gwynn (Connecticut), Tate George (Connecticut), Chris Smith (Connecticut), Tom Greis (Villanova), Derrick Coleman (Syracuse), Stephen Thompson (Syracuse).

Dave Gavitt Trophy: Chris Smith (Connecticut).

1989 (MADISON SQUARE GARDEN)

First round: No. 9 Boston College 81, No. 8 St. John's 74.

Quarterfinals: No. 2 Seton Hall 74, No. 7 Connecticut 66; No. 3 Syracuse 79, No. 6 Providence 76; No. 1 Georgetown 82, Boston College 52; No. 4 Pittsburgh 71, No. 5 Villanova 66. Semifinals: No. 3 Syracuse 81, No. 2 Seton Hall 78; No. 1 Georgetown 85, No. 4 Pittsburgh 62.

Final: No. 1 Georgetown 88, No. 3 Syracuse 79.

All-Tournament Team: Dana Barros (Boston
College), Ramon Ramos (Seton Hall), John Morton
(Seton Hall), Sherman Douglas (Syracuse), Alonzo
Mourning (Georgetown), Charles Smith (Georgetown).

Dave Gavitt Trophy: Charles Smith (Georgetown).

1988 (MADISON SQUARE GARDEN)

First round: No. 9 Connecticut 75, No. 8 Providence 62

Quarterfinals: No. 2 Syracuse 67, No. 7 Boston College 53; No. 6 Seton Hall 61, No. 3 Georgetown 58; No. 4 Villanova 71, No. 5 St. John's 68; No. I Pittsburgh 75, No. 9 Connecticut 58.

Semifinals: Syracuse 68, Seton Hall 63; Villanova 72, Pittsburgh 69.

Final: Syracuse 85, Villanova 68.

All-Tournament Team: Mark Plansky (Villanova), Sherman Douglas (Syracuse), Doug West (Villanova), Ramon Ramos (Seton Hall), Jerome Lane (Pittsburgh), Stephen Thompson (Syracuse).

Most Valuable Player: Sherman Douglas (Syracuse).

1987 (MADISON SQUARE GARDEN)

First round: No. 8 Boston College 61,

No. 9 Connecticut 59. **Quarterfinals:** No. 2 Pittsburgh 96, No. 7 Seton

Hall 88; No. 3 Syracuse 72, No. 6 Villanova 66; No. 1 Georgetown 56, Boston College 51;

No. 4 Providence 80, No. 5 St. John's 51.

Semifinals: Syracuse 99, Pittsburgh 85; Georgetown 84, Providence 66.

Final: Georgetown 69, Syracuse 59.

All-Tournament Team: Reggie Williams

(Georgetown), Rony Seikaly (Syracuse), Billy Donovan (Providence), Sherman Douglas (Syracuse), Jerome Lane (Pittsburgh).

Most Valuable Player: Reggie Williams (Georgetown).

1986 (MADISON SQUARE GARDEN)

First round: No. 9 Seton Hall 76, No. 8 Connecticut 66 Quarterfinals: No. 2 Syracuse 102, No. 7 Boston College 79; No. 3 Georgetown 57, No. 6 Pittsburgh 56; No. 1 St. John's 87, Seton Hall 68; No. 4 Villanova 75, No. 5 Providence 63.

Semifinals: St. John's 75, Villanova 64; Syracuse 75, Georgetown 73 (ot).

Final: St. John's 70, Syracuse 69. All-Tournament Team: Reggie Williams (Georgetown), Walter Berry (St. John's), Mark Jackson (St. John's), Rony Seikaly (Syracuse), Dwayne Washington (Syracuse), Harold Pressley (Villanova). Most Valuable Player: Dwayne Washington (Syracuse)

1985 (MADISON SQUARE GARDEN)

First round: No. 8 Providence 77, No. 9 Seton Hall

Quarterfinals: No. 2 Georgetown 93, No. 7 Connecticut 62; No. 3 Syracuse 70, No. 6 Boston College 69; No. 4 Villanova 69, No. 5 Pittsburgh 61; No. 1 St. John's 90, Providence 62.

Semifinals: Georgetown 74, Syracuse 65; St. John's 89, Villanova 74.

Final: Georgetown 92, St. John's 80.

All-Tournament Team: Patrick Ewing (Georgetown), Michael Jackson (Georgetown),

Bill Martin (Georgetown), Chris Mullin (St. John's), RafaelAddison (Syracuse), Ed Pinckney (Villanova). Most Valuable Player: Patrick Ewing (Georgetown).

1984 (MADISON SQUARE GARDEN)

First round: No. 8 Providence 59, No. 9 Seton Hall 55. Quarterfinals: No. 2 Syracuse 73, No. 7 Connecticut 58; No. 3 Villanova 75, No. 6 Pittsburgh 65; No. 5 St. John's 57, No. 4 Boston College 56; No. 1 Georgetown 70, Providence 50. Semifinals: Syracuse 66, Villanova 65; Georgetown 79, St. John's 68.

Final: Georgetown 82, Syracuse 71 (overtime). All-Tournament Team: Patrick Ewing (Georgetown), Michael Jackson (Georgetown), Andre Hawkins (Syracuse), Dwayne Washington (Syracuse), Ed Pinckney (Villanova).

Most Valuable Player: Patrick Ewing (Georgetown)

1983 (MADISON SQUARE GARDEN)

First Round: No. 9 Seton Hall 73, No. 8 Providence 64. Quarterfinals: No. 3 St. John's 64, No. 6 Pittsburgh 53; No. 2 Villanova 69, No. 7 Connecticut 68; No. 5 Syracuse 79, No. 4 Georgetown 72; No. 1 Boston College 79, Seton Hall 56.

Semifinals: Boston College 80, Syracuse 74; St. John's 91, Villanova 80.

Final: St. John's 85, Boston College 77.

All-Tournament Team: John Garris (Boston College), Jay Murphy (Boston College), Chris Mullin (St. John's), Billy Goodwin (St. John's), Leo Rautins (Syracuse), Stewart Granger (Villanova).

Most Valuable Player: Chris Mullin (St. John's).

1982 (HARTFORD CIVIC CENTER)

Quarterfinals: No. 1 Villanova 88, No. 8 Seton Hall 73; No. 4 Boston College 94, No. 5 Syracuse 92; No. 2 Georgetown 62, No. 7 Providence 48; No. 3 St. John's 54, No. 6 Connecticut 52. Semifinals: Villanova 74, Boston College 71; Georgetown 57, St. John's 42. Final: Georgetown 72, Villanova 54. All-Tournament Team: John Bagley (Boston College), Patrick Ewing (Georgetown), Eric Floyd (Georgetown), Eric Smith (Georgetown),

Leo Rautins (Syracuse), Ed Pinckney (Villanova). Most Valuable Player: Eric Floyd (Georgetown).

1981 (SYRACUSE CARRIER DOME)

Quarterfinals: No. 8 Providence 67, No. 1 Boston College 65; No. 4 Villanova 65, No. 5 Connecticut 54: No. 2 Georgetown 58, No. 7 Seton Hall 52; No. 6 Syracuse 71, No. 3 St. John's 66. **Semifinals:** Villanova 58, Providence 49 (overtime);

Syracuse 67, Georgetown 53. Final: Syracuse 83, Villanova 80 (3 overtimes). All-Tournament Team: Eric Floyd (Georgetown).

Tony Bruin (Syracuse), Leo Rautins (Syracuse), Erich Santifer (Syracuse), Alex Bradley (Villanova), John Pinone (Villanova).

Most Valuable Player: Leo Rautins (Syracuse).

1980 (PROVIDENCE CIVIC CENTER)

Quarterfinals: No. 3 Georgetown 60, No. 6 Seton Hall 47: No. 4 Connecticut 79. No. 5 Boston College 68: No. 2 St. John's 48. No. 7 Providence 44. Semifinals: Georgetown 76, St. John's 66; No. 1 Syracuse 92, Connecticut 61. Final: Georgetown 87, Syracuse 81. All-Tournament Team: John Duren (Georgetown), Eric Floyd (Georgetown), Craig Shelton (Georgetown), David Russell (St. John's), Louis Orr (Syracuse), Marty Headd (Syracuse).

Most Valuable Player: Craig Shelton (Georgetown).

2015-16

First Team: Henry Ellenson (Marquette), *Ben Bentil (Providence), *Kris Dunn (Providence), *Isaiah Whitehead (Seton Hall), *Josh Hart (Villanova), Trevon Bluiett (Xavier).

Second Team: Roosevelt Jones (Butler), Kelan Martin (Butler), Maurice Watson, Jr. (Creighton), D'Vauntes Smith-Rivera (Georgetown), Ryan Arcidiacono (Villanova).

Honorable Mention: Kellen Dunham (Butler), Angel Delgado (Seton Hall), Daniel Ochefu (Villanova). All-Rookie Team: AEli Cain (DePaul), Jessie Govan (Georgetown), Haanif Cheatham (Marquette), Kassoum UYakwe (St. John's), Jalen Brunson (Villanova), Edmond Sumner (Villanova).

Coach of the Year: Kevin Willard (Seton Hall), Jay Wright (Villanova)

Player of the Year: Kris Dunn (Providence) Defensive Player of the Year: Kris Dunn (Providence)

Most Improved Player: Ben Bentil (Providence) Rookie of the Year: Henry Ellenson (Marquette) Sixth Man Award: J.P. Macura (Xavier) Sportmanship Award: Kellen Dunham (Butler)

*unanimous selection

2014-15

First Team: Kellen Dunham (Butler), D'Vauntes Smith-Rivera (Georgetown), *Kris Dunn (Providence), *LaDontae Henton (Providence), D'Angelo Harrison (St. John's), *Darrun Hilliard (Villanova).

Second Team: Roosevelt Jones (Butler), Matt Carlino (Marquette), Sir'Dominic Pointer (St. John's), Sterling Gibbs (Seton Hall), Matt Stainbrook (Xavier)

Honorable Mention: Billy Garrett, Jr. (DePaul); Daniel Ochefu (Villanova), Jay Vaughn Pinkston (Villanova) All-Rookie Team: Isaac Copeland (Georgetown), L.J. Peak (Georgetown), Duane Wilson (Marquette), *Angel Delgado (Seton Hall), Isaiah Whitehead (Seton Hall), *Trevon Bluiett (Xavier).

Coach of the Year: Jay Wright (Villanova) Player of the Year: Kris Dunn (Providence), Ryan Arcidiacono (Villanova)

Defensive Player of the Year: Kris Dunn (Providence), Sir'Dominic Pointer (St. John's) Most Improved Player: Sir'Dominic Pointer (St. John's)

Rookie of the Year: Angel Delgado (Seton Hall) Sixth Man Award: Josh Hart (Villanova) Sportmanship Award: Alex Barlow (Butler) *unanimous selection

2013-14

First Team: *Doug McDermott (Creighton), Markel Starks (Georgetown), *Bryce Cotton (Providence), D'Angelo Harrison (St. John's), James Bell (Villanova), *Semaj Christon (Xavier)

Second Team: Kellen Dunham (Butler), D'Vauntes Smith-Rivera (Georgetown), Davante Gardner (Marquette), Kadeem Batts (Providence), Fuquan Edwin (Seton Hall), JayVaughn Pinkston (Villanova) Honorable Mention: Ethan Wragge (Creighton), Ryan Arcidiacono (Villanova), Darrun Hilliard (Villanova), Matt Stainbrook (Xavier)



2013-14 (CONTINUED)

All-Rookie Team: Andrew Chrabascz (Butler), Billy Garrett, Jr. (DePaul), Tommy Hamilton IV (DePaul), Deonte Burton (Marquette), Rysheed Jordan (St. John's), Jaren Sina (Seton Hall), Josh Hart (Villanova) Coach of the Year: Jay Wright (Villanova) Player of the Year: Doug McDermott (Creighton) Defensive Player of the Year: Fuquan Edwin

Most Improved Players: Darrun Hilliard & Daniel Ochefu (Villanova)

Rookie of the Year: Billy Garrett, Jr. (DePaul) Sixth Man Award: Davante Gardner (Marquette) Sportmanship Award: Chris Otule (Marquette)

2012-13

First Team: Shabazz Napier (Connecticut), *Otto Porter (Georgetown), Gorgui Dieng (Louisville), Russ Smith (Louisville), Jack Cooley (Notre Dame), Bryce Cotton (Providence)

Bryce Cotton (Providence)

Second Team: Sean Kilpatrick (Cincinnati), Vander
Blue (Marquette), Jerian Grant (Notre Dame), Michael
Carter-Williams (Syracuse), C.J. Fair (Syracuse)
Third Team: Markel Starks (Georgetown), Peyton Siva
(Louisville), Tray Woodall (Pittsburgh), Brandon Triche
(Syracuse), JayVaughn Pinkston (Villanova)
Honorable Mention: Davante Gardner (Marquette),
Kadeem Batts (Providence), JaKarr Sampson
(St. John's), Fuqan Edwin (Seton Hall)
All-Rookie Team: Omar Calhoun (Connecticut),
D'Vauntes Smith-Rivera (Georgetown), Steven Adams
(Pittsburgh), Chris Obekpa (St. John's), JaKarr
Sampson (St. John's), Ryan Arcidiacono (Villanova)
Coach of the Year: John Thompson III (Georgetown)

Most Improved Players: Kadeem Batts (Providence), Michael Carter-Williams (Syracuse) Rookie of the Year: JaKarr Sampson (St. John's) Sixth Man Award: Davante Gardner (Marquette) Sportmanship Award: Junior Cadougan (Marquette)

Player of the Year: Otto Porter (Georgetown)

Defensive Player of the Year: Gorgui Dieng

2011-12

First Team: Jeremy Lamb (Connecticut), Jason Clark (Georgetown), Jae Crowder (Marquette), Darius Johnson-Odom (Marquette), Kris Joseph (Syracuse), Kevin Jones (West Virginia)

Second Team: Sean Kilpatrick (Cincinnati), Jack Cooley (Notre Dame), Jordan Theodore (Seton Hall), Scoop Jardine (Syracuse), Maalik Wayns (Villanova)

Third Team: Henry Sims (Georgetown), Vincent Council (Providence), Herb Pope (Seton Hall), Dion Waiters (Syracuse), Darryl Bryant (West Virginia)

Honorable Mention: Cleveland Melvin (DePaul), Hollis Thompson (Georgetown), Kyle Kuric (Louisville), Ashton Gibbs (Pittsburgh), Moe Harkless (St. John's)

All-Rookie Team: Andre Drummond (Connecticut), Chane Behanan (Louisville), Jerian Grant (Notre Dame), LaDontae Henton (Providence), Moe Harkless (St. John's), D'Angelo Harrison (St. John's), Anthony Collins (USF)

Coach of the Year: Stan Heath (USF)
Player of the Year: Jae Crowder (Marquette)
Defensive Player of the Year: Fab Melo (Syracuse)

2011-12 (CONTINUED)

Most Improved Player: Jack Cooley (Notre Dame) Rookie of the Year: Moe Harkless (St. John's) Sixth Man Award: Dion Waiters (Syracuse) Sportmanship Award: Jason Clark (Georgetown)

2010-11

First Team: Kemba Walker (Connecticut), Austin Freeman (Georgetown), Ben Hansbrough (Notre Dame), Ashton Gibbs (Pittsburgh), Marshon Brooks (Providence), Dwight Hardy (St. John's) Second Team: Preston Knowles (Louisville), Darius Johnson-Odom (Marquette), Brad Wanamaker (Pittsburgh), Rick Jackson (Syracuse), Corey Fisher (Villanova)

Third Team: Chris Wright (Georgetown), Tim Abromaitis (Notre Dame), Jeremy Hazell (Seton Hall), Kris Joseph (Syracuse), Corey Stokes (Villanova) Honorable Mention: Peyton Siva (Louisville), Jimmy Butler (Marquette), Scoop Jardine (Syracuse), Kevin Jones (West Virginia)

All-Rookie Team: Sean Kilpatrick (Cincinnati),
Jeremy Lamb (Connecticut), Shabazz Napier
(Connecticut), Cleveland Melvin (DePaul), Brandon
Young (DePaul), Gilvydas Biruta (Rutgers)
Coach of the Year: Mike Brey (Notre Dame)
Player of the Year: Ben Hansbrough (Notre Dame)
Defensive Player of the Year: Rick Jackson (Syracuse)
Most Improved Player: Dwight Hardy (St. John's)
Rookie of the Year: Cleveland Melvin (DePaul)
Sixth Man Award: Justin Burrell (St. John's)
Sportmanship Award: Brad Wanamaker (Pittsburgh)

2009-10

First Team: Greg Monroe (Georgetown), Luke Harangody (Notre Dame), Dominique Jones (USF), Wes Johnson (Syracuse), Scottie Reynolds (Villanova), Da'Sean Butler (West Virginia)

Second Team: Austin Freeman (Georgetown), Lazar Hayward (Marquette), Ashton Gibbs (Pittsburgh), Jeremy Hazell (Seton Hall), Andy Rautins (Syracuse) Third Team: Jerome Dyson (Connecticut), Kemba Walker (Connecticut), Samardo Samuels (Louisville), Corey Fisher (Villanova), Devin Ebanks (West Virginia) Honorable Mention: Jimmy Butler (Marquette), Tim Abromaitis (Notre Dame), Jamine Peterson (Providence)

All-Rookie Team: Lance Stephenson (Cincinnati), Alex Oriakhi (Connecticut), Vincent Council (Providence), Dane Miller (Rutgers), Brandon Triche (Syracuse), Maalik Wayns (Villanova)

Coach of the Year: Jim Boeheim (Syracuse)
Player of the Year: Wes Johnson (Syracuse)
Defensive Player of the Year: Hamady Ndiaye
(Rutgers)

Most Improved Player: Ashton Gibbs (Pittsburgh)
Rookie of the Year: Lance Stephenson (Cincinnati)
Sixth Man Award: Kris Joseph (Syracuse)
Sportmanship Award: Tory Jackson (Notre Dame)

2008-09

First Team: Hasheem Thabeet (Connecticut), Terrence Williams (Louisville), Jerel McNeal (Marquette), Luke Harangody (Notre Dame), DeJuan Blair (Pittsburgh), Sam Young (Pittsburgh). Second Team: A.J. Price (Connecticut), Wesley Matthews (Marquette), Jonny Flynn (Syracuse), Dante Cunningham (Villanova), Da'Sean Butler (West Virginia).

Third Team: Deonta Vaughn (Cincinnati), Jeff Adrien (Connecticut), Earl Clark (Louisville), Levance Fields (Pittsburgh), Jeremy Hazell (Seton Hall).

Honorable Mention: Weyinmi Efejuku (Providence), Dominique Jones (USF), Scottie Reynolds (Villanova), Alex Ruoff (West Virginia).

All-Rookie Team: Yancy Gates (Cincinnati), Kemba Walker (Connecticut), Greg Monroe (Georgetown), Samardo Samuels (Louisville), Mike Rosario (Rutgers), Devin Ebanks (West Virginia).

Coach of the Year: Jay Wright (Villanova)

Players of the Year: Hasheem Thabeet (Connecticut)

and DeJuan Blair (Pittsburgh) **Defensive Player of the Year:** Hasheem Thabeet

(Connecticut)

Most Improved Player: Dante Cunningham
(Villanova)

Rookie of the Year: Greg Monroe (Georgetown)
Sixth Man Award: Corey Fisher (Villanova)
Sportmanship Award: Alex Ruoff (West Virginia)

2007-08

First Team: Deonta Vaughn (Cincinnati), Jeff Adrien (Connecticut), *A.J. Price (Connecticut), *Roy Hibbert (Georgetown), *David Padgett (Louisville), *Luke Harangody (Notre Dame), Kyle McAlarney (Notre Dame), Sam Young (Pittsburgh), Brian Laing (Seton Hall), Kentrell Gransberry (USF), Joe Alexander (West Virginia).

Second Team: Hasheem Thabeet (Connecticut), Jonathan Wallace (Georgetown), Draelon Burns (DePaul), Terrence Williams (Louisville), Lazar Hayward (Marquette), Dominic James (Marquette), Jerel McNeal (Marquette), Donte' Greene (Syracuse), Paul Harris (Syracuse), Scottie Reynolds (Villanova). Honorable Mention: DeJuan Blair (Pittsburgh), Geoff McDermott (Providence), Anthony Mason, Jr. (St. John's), Dominique Jones (USF), Jonny Flynn (Syracuse).

All-Rookie Team: Mac Koshwal (DePaul), Dar Tucker (DePaul), Austin Freeman (Georgetown), *DeJuan Blair (Pittsburgh), Corey Chandler (Rutgers), Justin Burrell (St. John's), Jeremy Hazell (Seton Hall), *Dominique Jones (USF), *Jonny Flynn (Syracuse), *Donte' Greene (Syracuse), Corey Fisher (Villanova). Coach of the Year: Mike Brey (Notre Dame) Player of the Year: Luke Harangody (Notre Dame) Defensive Player of the Year: Hasheem Thabeet (Connecticut)

Most Improved Player: Sam Young (Providence)
Rookies of the Year: DeJuan Blair (Pittsburgh)
and Jonny Flynn (Syracuse)

Sixth Man Award: Patrick Ewing, Jr. (Georgetown)
Sportmanship Award: Ronald Ramon (Pittsburgh)
and Darris Nichols (West Virginia)

2006-07

First Team: *Jeff Green (Georgetown), *Roy Hibbert (Georgetown), Dominic James (Marquette), Russell Carter (Notre Dame), Colin Falls (Notre Dame), *Aaron Gray (Pittsburgh), *Herbert Hill (Providence), Lamont Hamilton (St. John's), *Demetris Nichols (Syracuse), Curtis Sumpter (Villanova), Frank Young (West Virginia)

Second Team: Jeff Adrien (Connecticut), Wilson Chandler (DePaul), Sammy Meija (DePaul), David Padgett (Louisville), Terrence Williams (Louisville), Jerel McNeal (Marquette), Levance Fields (Pittsburgh), Brian Laing (Seton Hall), Kentrell Gransberry (USF), Scottie Reynolds (Villanova). Honorable Mention: Draelon Burns (DePaul), Jonathan Wallace (Georgetown), Sharaud Curry (Providence), Geoff McDermott (Providence), McHugh Mattis (USF), Eric Devendorf (Syracuse), Mike Nardi (Villanova)

All-Rookie Team: Deonta Vaughn (Cincinnati),
*Jerome Dyson (Connecticut), Hasheem Thabeet
(Connecticut), DaJuan Summers (Georgetown),
Edgar Sosa (Louisville), Luke Harangody (Notre
Dame), Tory Jackson (Notre Dame), *Eugene Harvey
(Seton Hall), Paul Harris (Syracuse), *Scottie
Reynolds (Villanova), Da'Sean Butler (West Virginia).
Coach of the Year: Mike Brey (Notre Dame)
Player of the Year: Jeff Green (Georgetown)

(Marquette)
Most Improved Player: Herbert Hill (Providence)
Rookie of the Year: Scottie Reynolds (Villanova)
Sportmanship Award: Brandon Jenkins (Louisville)

Defensive Player of the Year: Jerel McNeal

2005-06

First Team: Eric Hicks (Cincinnati), *Rudy Gay (Connecticut), *Steve Novak (Marquette), Chris Quinn (Notre Dame), Aaron Gray (Pittsburgh), Quincy Douby (Rutgers), Gerry McNamara (Syracuse), *Randy Foye (Villanova), *Allan Ray (Villanova), Mike Gansey (West Virginia), Kevin Pittsnogle (West Virginia). Second Team: Hilton Armstrong (Connecticut), Marcus Williams (Connecticut), Jeff Green (Georgetown), Roy Hibbert (Georgetown), Taquan Dean (Louisville), Carl Krauser (Pittsburgh), Donnie McGrath (Providence), Donald Copeland (Seton Hall), Kelly Whitney (Seton Hall), Kyle Lowry (Villanova). Honorable Mention: James White (Cincinnati), Rashad Anderson (Connecticut), Josh Boone (Connecticut), Dominic James (Marquette), Lamont Hamilton (St. John's), Solomon Jones (USF). All-Rookie Team: *Devan Downey (Cincinnati), Jeff Adrien (Connecticut), *Wilson Chandler (DePaul), Sam Young (Pittsburgh), *Dominic James (Marquette), Jerel McNeal (Marquette), Sharaud Curry (Providence), Geoff McDermott (Providence), JR Inman (Rutgers), Anthony Farmer (Rutgers), Eric Devendorf (Syracuse).

Coach of the Year: Jay Wright (Villanova)
Player of the Year: Randy Foye (Villanova)
Defensive Player of the Year: Hilton Armstrong
(Connecticut)

Most Improved Player: Aaron Gray (Pittsburgh)
Rookie of the Year: Dominic James (Marquette)
Sportmanship Award: Chris Quinn (Notre Dame)

2004-05

First Team: Jared Dudley (Boston College), Craig Smith (Boston College), Chevon Troutman (Pittsburgh), Ryan Gomes (Providence), Gerry McNamara (Syracuse), Hakim Warrick (Syracuse). Second Team: Josh Boone (Connecticut), Charlie Villanueva (Connecticut), Karl Krauser (Pittsburgh), Allan Ray (Villanova), Curtis Sumpter (Villanova). Third Team: Marcus Williams (Connecticut), Brandon

Bowman (Georgetown), Chris Thomas (Notre Dame),
Daryll Hill (St. John's), Randy Foye (Villanova).

Honorable Mention: Jeff Green (Georgetown),
Chris Taft (Pittsburgh), Jose Page (Syraguse)

Chris Taft (Pittsburgh), Josh Pace (Syracuse), Tyrone Sally (West Virginia).

All-Rookie Team: Sean Williams (Boston College), Rudy Gay (Connecticut), Jeff Green (Georgetown), Ronald Ramon (Pittsburgh), Ollie Bailey (Rutgers), Kyle Lowry (Villanova).

Coach of the Year: Al Skinner (Boston College)
Player of the Year: Hakim Warrick (Syracuse)
Defensive Player of the Year: Josh Boone
(Connecticut)

Most Improved Players: Jared Dudley (Boston College) and Marcus Williams (Connecticut)
Rookies of the Year: Rudy Gay (Connecticut)
and Jeff Green (Georgetown)

Sportmanship Award: Josh Pace (Syracuse)

2003-04

First Team: Craig Smith (Boston College), Ben Gordon (Connecticut), Emeka Okafor (Connecticut), Ryan Gomes (Providence), Andre Barrett (Seton Hall), Hakim Warrick (Syracuse), Bryant Matthews (Virginia Tech) Second Team: Darius Rice (Miami), Chris Thomas (Notre Dame), Jaron Brown (Pittsburgh), Carl Krauser (Pittsburgh), Gerry McNamara (Syracuse)
Third Team: Gerald Riley (Georgetown), Chris Taft

(Pittsburgh), Herve Lamizana (Rutgers), Allan Ray (Villanova), Curtis Sumpter (Villanova)

Honorable Mention: Taliek Brown (Connecticut), Torin Francis (Notre Dame), Julius Page (Pittsburgh), Kelly Whitney (Seton Hall)

All-Rookie Team: Jared Dudley (Boston College), Josh Boone (Connecticut), Charlie Villanueva (Connecticut), Guillermo Diaz (Miami), Chris Taft (Pittsburgh), Quincy Douby (Rutgers), Mike Nardi (Villanova)

Coach of the Year: Jamie Dixon (Pittsburgh)
Player of the Year: Emeka Okafor (Connecticut)
Defensive Player of the Year: Emeka Okafor
(Connecticut)

Most Improved Player: Carl Krauser (Pittsburgh) Rookie of the Year: Chris Taft (Pittsburgh) Sportmanship Award: Jaron Brown (Pittsburgh)

2002-03

First Team: Troy Bell (Boston College), Emeka Okafor (Connecticut), Mike Sweetney (Georgetown), Matt Carroll (Notre Dame), Marcus Hatten (St. John's), Carmelo Anthony (Syracuse) Second Team: Craig Smith (Boston College), Ben Gordon (Connecticut), Chris Thomas (Notre Dame), Brandin Knight (Pittsburgh), Ryan Gomes (Providence), Andre Barrett (Seton Hall) Third Team: Darius Rice (Miami), Julius Page (Pittsburgh), Chevon Troutman (Pittsburgh), Hakim Warrick (Syracuse), Drew Schifino (West Virginia) Honorable Mention: James Jones (Miami), Ontario Lett (Pittsburgh), Gary Buchanan (Villanova), Ricky Wright (Villanova), Bryant Matthews (Virginia Tech), Terry Taylor (Virginia Tech) All-Rookie Team: Craig Smith (Boston College),

Torin Francis (Notre Dame), Donnie McGrath (Providence), Kelly Whitney (Seton Hall), Carmelo Anthony (Syracuse), Gerry McNamara (Syracuse), Kevin Pittsnogle (West Virginia)

Coach of the Year: Louis Orr (Seton Hall)
Player of the Year: Troy Bell (Boston College)
Defensive Player of the Year: Emeka Okafor
(Connecticut)

Most Improved Player: Hakim Warrick (Syracuse) Rookie of the Year: Carmelo Anthony (Syracuse) Sportmanship Award: Kueth Duany (Syracuse)

2001-02

First Team: Troy Bell (Boston College), Caron Butler (Connecticut), Michael Sweetney (Georgetown), Ryan Humphrey (Notre Dame), Brandin Knight (Pittsburgh), Marcus Hatten (St. John's), Preston Shumpert (Syracuse)

Second Team: Darius Rice (Miami), John Salmons (Miami), John Linehan (Providence), Rashod Kent (Rutgers), Ricky Wright (Villanova)

Third Team: Emeka Okafor (Connecticut), Kevin Braswell (Georgetown), James Jones (Miami), Chris Thomas (Notre Dame), DeShaun Williams (Syracuse), Chris Moss (West Virginia).

Honorable Mention: David Graves (Notre Dame), Jaron Brown (Pittsburgh), Julius Page (Pittsburgh), Jerome Coleman (Rutgers), Gary Buchanan (Villanova)

All-Rookie Team: Ben Gordon (Connecticut), Emeka Okafor (Connecticut), Chris Thomas (Notre Dame), Ryan Gomes (Providence), John Allen (Seton Hall) Coach of the Year: Ben Howland (Pittsburgh) Players of the Year: Caron Butler (Connecticut) and Brandin Knight (Pittsburgh)

Defensive Player of the Year: John Linehan (Providence)

Most Improved Player: Brandin Knight (Pittsburgh) Rookie of the Year: Chris Thomas (Notre Dame)



2000-01

First Team: Troy Bell (Boston College), Troy Murphy (Notre Dame), Preston Shumpert (Syracuse), Michael Bradley (Villanova), Calvin Bowman (West Virginia)
Second Team: Kevin Braswell (Georgetown),
Ricardo Greer (Pittsburgh), John Linehan (Providence),
Eddie Griffin (Seton Hall), Damone Brown (Syracuse).
Third Team: Caron Butler (Connecticut),
John Salmons (Miami), Ryan Humphrey (Notre Dame),
Todd Billet (Rutgers), Omar Cook (St. John's)
Honorable Mention: Albert Mouring (Connecticut),
Michael Sweetney (Georgetown), Darius Lane
(Seton Hall).

All-Rookie Team: Caron Butler (Connecticut), Michael Sweetney (Georgetown), Darius Rice (Miami), Omar Cook (St. John's), Eddie Griffin (Seton Hall) Coach of the Year: Al Skinner (Boston College) Players of the Year: Troy Murphy (Notre Dame) and Troy Bell (Boston College)

Defensive Player of the Year: John Linehan (Providence)

Most Improved Players: Preston Shumpert (Syracuse) and Calvin Bowman (West Virginia) Rookie of the Year: Eddie Griffin (Seton Hall)

1999-2000

First Team: Khalid El-Amin (Connecticut), Troy Murphy (Notre Dame), Erick Barkley (St. John's), Jason Hart (Syracuse), Etan Thomas (Syracuse) Second Team: Johnny Hemsley (Miami), Ricardo Greer (Pittsburgh), Lavor Postell (St. John's), Shaheen Holloway (Seton Hall), Malik Allen (Villanova) Third Team: Ruben Boumtje Boumtje (Georgetown), Mario Bland (Miami), Bootsy Thornton (St. John's), Ryan Blackwell (Syracuse), Marcus Goree (West Virginia)

All-Rookie Team: Troy Bell (Boston College), Darius Lane (Seton Hall), Anthony Glover (St. John's), Samuel Dalembert (Seton Hall), Gary Buchanan (Villanova) Coach of the Year: Jim Boeheim (Syracuse) Player of the Year: Troy Murphy (Notre Dame) Defensive Player of the Year: Etan Thomas (Syracuse) Most Improved Players: Ricardo Greer (Pittsburgh) and Shaheen Holloway (Seton Hall) Rookie of the Year: Troy Bell (Boston College)

1998-99

First Team: Richard Hamilton (Connecticut),
Tim James (Miami), Johnny Hemsley (Miami),
Jamel Thomas (Providence), Ron Artest (St. John's).
Second Team: Khalid El-Amin (Connecticut), Troy
Murphy (Notre Dame), Bootsy Thornton (St. John's),
Etan Thomas (Syracuse), Marcus Goree (West Virginia).
Third Team: Vonteego Cummings (Pittsburgh),
Isaac Hawkins (Pittsburgh), Rob Hodgson (Rutgers),
Jason Hart (Syracuse), John Celestand (Villanova)
All-Rookie Team: Kevin Braswell (Georgetown),
Anthony Perry (Georgetown), Troy Murphy (Notre Dame),
Dahntay Jones (Rutgers), Erick Barkley (St. John's)
Coach of the Year: Leonard Hamilton (Miami)
Players of the Year: Richard Hamilton (Connecticut)
and Tim James (Miami)

Defensive Player of the Year: Etan Thomas (Syracuse)
Most Improved Player: Johnny Hemsley (Miami)
Rookie of the Year: Troy Murphy (Notre Dame)

1997-98

First Team: Richard Hamilton (Connecticut), Tim James (Miami), Pat Garrity (Notre Dame), Felipe Lopez (St. John's), Damian Owens (West Virginia).

Second Team: Vonteego Cummings (Pittsburgh), Jamel Thomas (Providence), Zendon Hamilton (St. John's), Levell Sanders (Seton Hall), Todd Burgan (Syracuse)

Third Team: Antonio Granger (Boston College), Duane Woodward (Boston College), Khalid El-Amin (Connecticut), Shaheen Holloway (Seton Hall), Etan Thomas (Syracuse).

All-Rookie Team: Khalid El-Amin (Connecticut), Martin Inglesby (Notre Dame), Ricardo Greer (Pittsburgh), Jeff Greer (Rutgers), Ron Artest (St. John's)

Coach of the Year: Jim Calhoun (Connecticut)
Player of the Year: Richard Hamilton (Connecticut)
Defensive Player of the Year: Damian Owens
(West Virginia)

Most Improved Player: Etan Thomas (Syracuse)
Rookie of the Year: Khalid El-Amin (Connecticut)

1996-97

First Team: Danya Abrams (Boston College), Victor Page (Georgetown), Pat Garrity (Notre Dame), Austin Croshere (Providence), Alvin Williams (Villanova)

Second Team: Tim James (Miami), Vonteego Cummings (Pittsburgh), Zendon Hamilton (St. John's), Shaheen Holloway (Seton Hall), Otis Hill (Syracuse), Jason Lawson (Villanova)

Third Team: Derrick Brown (Providence), Felipe Lopez (St. John's), Jason Cipolla (Syracuse), Tim Thomas (Villanova), Damian Owens (West Virginia), All-Rookie Team: Richard Hamilton (Connecticut), Earl Johnson (Rutgers), Shaheen Holloway (Seton Hall), Jason Hart (Syracuse), Tim Thomas (Villanova) Coach of the Year: John MacLeod (Notre Dame) Player of the Year: Pat Garrity (Notre Dame) Defensive Player of the Year: Jason Lawson (Villanova)

Most Improved Player: Ya Ya Dia (Georgetown)
Rookie of the Year: Tim Thomas (Villanova)

1995-96

First Team: Danya Abrams (Boston College),
Kerry Kittles (Villanova), John Wallace (Syracuse),
Ray Allen (Connecticut), Allen Iverson (Georgetown).
Second Team: Zendon Hamilton (St. John's), Jason
Lawson (Villanova), Adrian Griffin (Seton Hall), Damon
Santiago (Rutgers), Doron Sheffer (Connecticut)
Third Team: Austin Croshere (Providence), Pat Garrity
(Notre Dame), Damian Owens (West Virginia), Othella
Harrington (Georgetown), Jerome Williams (Georgetown)
All-Rookie Team: Tim James (Miami), Gordon
Malone (West Virginia), Geoff Billet (Rutgers),
Victor Page (Georgetown), James "Scoonie" Penn
(Boston College), God Shammgod (Providence).
Coachs of the Year: Jim Calhoun (Connecticut)
and Jim O'Brien (Boston College)

Player of the Year: Ray Allen (Connecticut)
Defensive Player of the Year: Allen Iverson
(Georgetown)

Rookie of the Year: James "Scoonie" Penn (Boston College)

1994-95

First Team: Danya Abrams (Boston College), Eric Williams (Providence), John Wallace (Syracuse), Ray Allen (Connecticut), Lawrence Moten (Syracuse), Kerry Kitties (Villanova)

Second Team: Jaime Peterson (Pittsburgh), Eric Eberz (Villanova), Jason Lawson (Villanova), Doron Sheffer (Connecticut), Allen Iverson (Georgetown)

Third Team: Adrian Griffin (Seton Hall), Donny Marshall (Connecticut), Jerome Williams (Georgetown), Constantin Popa (Miami), Felipe Lopez (St. John's), Kevin Ollie (Connecticut).

All-Rookie Team: Donnell Williams (Seton Hall), Zendon Hamilton (St. John's), Allen Iverson (Georgetown), Kevin Norris (Miami), Felipe Lopez (St. John's)

Coach of the Year: Leonard Hamilton (Miami)
Player of the Year: Kerry Kittles (Villanova)
Defensive Player of the Year: Allen Iverson
(Georgetown)

Rookie of the Year: Allen Iverson (Georgetown)

1993-94

First Team: Donyell Marshall (Connecticut), Bill Curley (Boston College), Kerry Kittles (Villanova), Lawrence Moten (Syracuse), Adrian Autry (Syracuse). Second Team: Michael Smith (Providence), Othella Harrington (Georgetown), Arturas Karnishovas (Seton Hall), John Wallace (Syracuse), Howard Eisley (Boston College).

Third Team: Eric Mobley (Pittsburgh), Shawnelle Scott (St. John's), Donny Marshall (Connecticut), Jerry McCullough (Pittsburgh), Doron Sheffer (Connecticut).

All-Rookie Team: Danya Abrams (Boston College), Otis Hill (Syracuse), Jason Lawson (Villanova), Ray Allen (Connecticut), Doron Sheffer (Connecticut). Coach of the Year: Jim Calhoun (Connecticut) Player of the Year: Donyell Marshall (Connecticut) Defensive Player of the Year: Donyell Marshall (Connecticut)

Rookie of the Year: Doron Sheffer (Connecticut)

1992-93

First Team: Bill Curley (Boston College), Donyell Marshall (Connecticut), Lawrence Moten (Syracuse), David Cain (St. John's), Terry Dehere (Seton Hall).

Second Team: Arturas Karnishovas (Seton Hall), Shawnelle Scott (St. John's), Michael Smith (Providence), Howard Eisley (Boston College), Jerry McCullough (Pittsburgh).

Third Team: Constantin Popa (Miami), Lamont
Middleton (St. John's), Jerry Walker (Seton Hall),
Adrian Autry (Syracuse), Scott Burrell (Connecticut).
All-Rookie Team: Othella Harrington (Georgetown),
Kerry Kittles (Villanova), John Wallace (Syracuse),
Michael Brown (Providence), Steve Edwards (Miami).
Coach of the Year: Brian Mahoney (St. John's)
Player of the Year: Terry Dehere (Seton Hall)
Defensive Player of the Year: Jerry Walker (Seton Hall)

Rookie of the Year: Othella Harrington (Georgetown)

All-BIG EAST Honors

1991-92

First Team: Alonzo Mourning (Georgetown),
Malik Sealy (St. John's), Dave Johnson (Syracuse),
Chris Smith (Connecticut), Terry Dehere (Seton Hall).
Second Team: Bill Curley (Boston College),
Scott Burrell (Connecticut), Jerry Walker (Seton Hall),
Sean Miller (Pittsburgh), Lance Miller (Villanova).
Third Team: Rod Sellers (Connecticut),
Darren Morningstar (Pittsburgh), Michael Smith
(Providence), Marques Bragg (Providence), Joey
Brown (Georgetown), Lawrence Moten (Syracuse)
All-Rookie Team: Donyell Marshall (Connecticut),
Orlando Antigua (Pittsburgh), Michael Smith
(Providence), Irvin Church (Georgetown), Lawrence
Moten (Syracuse)

Coach of the Year: John Thompson (Georgetown)
Player of the Year: Alonzo Mourning (Georgetown)
Defensive Player of the Year: Alonzo Mourning
(Georgetown)

Rookie of the Year: Lawrence Moten (Syracuse)

1990-91

First Team: Billy Owens (Syracuse), Malik Sealy (St. John's), Dikembe Mutombo (Georgetown),
Terry Dehere (Seton Hall), Eric Murdock (Providence)
Second Team: Dave Johnson (Syracuse), Brian
Shorter (Pittsburgh), Anthony Avent (Seton Hall),
Chris Smith (Connecticut), Jason Buchanan (St. John's)
Third Team: Scott Burrell (Connecticut), Alonzo
Mourning (Georgetown), Robert Werdann (St. John's),
Jason Matthews (Pittsburgh), Lance Miller (Villanova)
All-Rookie Team: Billy Curley (Boston College),
Robert Churchwell (Georgetown), Jerry Walker
(Seton Hall), Adrian Autry (Syracuse), Charles
Harrison (Georgetown)

Coach of the Year: Jim Boeheim (Syracuse)
Player of the Year: Billy Owens (Syracuse)
Defensive Player of the Year: Dikembe Mutombo
(Georgetown)

Rookie of the Year: Billy Curley (Boston College)

1989-90

First Team: Mark Tilimon (Georgetown),
Alonzo Mourning (Georgetown), Brian Shorter
(Pittsburgh), Greg "Boo" Harvey (St. John's),
Derrick Coleman (Syracuse), Billy Owens (Syracuse)
Second Team: Chris Smith (Connecticut), Dikembe
Mutombo (Georgetown), Carlton Screen (Providence),
Malik Sealy (St. John's), Stephen Thompson (Syracuse)
Third Team: Tate George (Connecticut),
Nadav Henefeld (Connecticut), Dwayne Bryant
(Georgetown), Jason Matthews (Pittsburgh),
Marty Conlon (Providence)

All-Rookie Team: Nadav Henefeld (Connecticut), Scott Burrell (Connecticut), Terry Dehere (Seton Hall), Michael Edwards (Syracuse), Lance Miller (Villanova). Coach of the Year: Jim Calhoun (Connecticut) Player of the Year: Derrick Coleman (Syracuse) Defensive Players of the Year: Dikembe Mutombo and Alonzo Mourning (Georgetown)

Rookie of the Year: Nadav Henefeld (Connecticut)

1988-89

First Team: Sherman Douglas (Syracuse), Charles Smith (Georgetown), Ramon Ramos (Seton Hall), Brian Shorter (Pittsburgh), Derrick Coleman (Syracuse) Second Team: Dana Barros (Boston College), Stephen Thompson (Syracuse), Jayson Williams (St. John's), Alonzo Mourning (Georgetown), Cliff Robinson (Connecticut)

Third Team: Eric Murdock (Providence), Jason Matthews (Pittsburgh), John Morton (Seton Hall), Andrew Gaze (Seton Hall), Doug West (Villanova) All-Rookie Team: Malik Sealy (St. John's), Brian Shorter (Pittsburgh), Alonzo Mourning (Georgetown), Billy Owens (Syracuse), Marc Dowdell (Villanova) Coach of the Year: P.J. Carlesimo (Seton Hall) Player of the Year: Charles Smith (Georgetown) Defensive Player of the Year: Alonzo Mourning (Georgetown)

Rookie of the Year: Brian Shorter (Pittsburgh)

1987-88

First Team: Mark Bryant (Seton Hall), Charles Smith (Pittsburgh), Dana Barros (Boston College), Sherman Douglas (Syracuse), Derrick Coleman (Syracuse)
Second Team: Jerome Lane (Pittsburgh),
Shelton Jones (St. John's), Rony Seikaly (Syracuse),
Charles Smith (Georgetown), Doug West (Villanova)
Third Team: Cliff Robinson (Connecticut),
Mark Plansky (Villanova), Tom Greis (Villanova),
Steve Wright (Providence), Michael Porter (St. John's)
All-Freshman Team: Corey Beasley (Boston College),
Bobby Martin (Pittsburgh), Sean Miller (Pittsburgh),
Jason Matthews (Pittsburgh), Eric Murdock
(Providence)

Coach of the Year: P.J. Carlesimo (Seton Hall)
Player of the Year: Charles Smith (Pittsburgh)
Defensive Player of the Year: Gary Massey

(Villanova)

Freshman of the Year: Sean Miller (Pittsburgh)

1986-87

First Team: Reggie Williams (Georgetown), Charles Smith (Pittsburgh), Jerome Lane (Pittsburgh), Billy Donovan (Providence), Mark Jackson (St. John's), Sherman Douglas (Syracuse)

Second Team: Dana Barros (Boston College), Perry McDonald (Georgetown), Mark Bryant (Seton Hall), Rony Seikaly (Syracuse), Harold Jensen (Villanova) Third Team: Derrick Coleman (Syracuse), Greg Monroe (Syracuse), David Kipfer (Providence), James Major (Seton Hall), Willie Glass (St. John's) All-Freshman Team: Dwayne Bryant (Georgetown), Mark Tilimon (Georgetown), Derrick Coleman (Syracuse), Tate George (Connecticut), Rod Brookin (Pittsburgh)

Coach of the Year: John Thompson (Georgetown)
Player of the Year: Reggie Williams (Georgetown)
Defensive Player of the Year: Mark Jackson
(St. John's)

Freshman of the Year: Derrick Coleman (Syracuse)

1985-86

First Team: Reggie Williams (Georgetown), Mark Jackson (St. John's), Walter Berry (St. John's), Dwayne Washington (Syracuse), Harold Pressley (Villanova)

Second Team: Earl Kelley (Connecticut), David Wingate (Georgetown), Rafael Addison (Syracuse), Rony Seikaly (Syracuse), Wendell Alexis (Syracuse) Third Team: Roger McCready (Boston College), Michael Jackson (Georgetown), Demetreus Gore (Pittsburgh), Charles Smith (Pittsburgh), Billy Donovan (Providence)

All-Freshman Team: Dana Barros (Boston College), Kenny Wilson (Villanova), Doug West (Villanova), Johnathan Edwards (Georgetown), Phil Gamble (Connecticut)

Coach of the Year: Lou Carnesecca (St. John's)
Player of the Year: Walter Berry (St. John's)
Defensive Player of the Year: Harold Pressley
(Villanova)

Freshman of the Year: Dana Barros (Boston College)

1984-85

First Team: Patrick Ewing (Georgetown), Chris Mullin (St. John's), Rafael Addison (Syracuse), Dwayne Washington (Syracuse), Ed Pinckney (Villanova) Second Team: Earl Kelley (Connecticut), Michael Adams (Boston College), Bill Wennington (St. John's), Walter Berry (St. John's), Bill Martin (Georgetown) Third Team: Michael Jackson (Georgetown), Mike Moses (St. John's), Dwayne McClain (Villanova), Andre McCloud (Seton Hall), David Wingate (Georgetown), Charles Smith (Pittsburgh) All-Freshman Team: Skip Barry (Boston College), Charles Smith (Pittsburgh), Mark Bryant (Seton Hall), Michael Brown (Syracuse), Rony Seikaly (Syracuse) Coach of the Year: Lou Carnesecca (St. John's) Players of the Year: Patrick Ewing (Georgetown) and Chris Mullin (St. John's) Defensive Player of the Year: Patrick Ewing

(Georgetown)

Freshman of the Year: Charles Smith (Pittsburgh)

1983-84

First Team: Jay Murphy (Boston College), Patrick Ewing (Georgetown), Otis Thorpe (ProvIdence), Chris Mullin (St. John's), Dwayne Washington (Syracuse) Second Team: Michael Adams (Boston College), David Wingate (Georgetown), Ed Pinckney (Villanova), Rafael Addison (Syracuse), Clyde Vaughan (Pittsburgh) Third Team: Michael Jackson (Georgetown), Karl Hobbs (Connecticut), Bill Wennington (St. John's), Dwayne McClain (Villanova), Harold Pressley (Villanova), Andre McCloud (Seton Hall)

All-Freshman Team: Michael Graham (Georgetown), Reggie Williams (Georgetown), Willie Glass (St. John's), Mark Jackson (St. John's), Dwayne Washington (Syracuse)

Coach of the Year: Jim Boeheim (Syracuse)
Players of the Year: Patrick Ewing (Georgetown)
and Chris Mullin (St. John's)

Defensive Player of the Year: Patrick Ewing (Georgetown)

Freshman of the Year: Dwayne Washington (Syracuse)

All-BIG EAST Honors



1982-83

First Team: Patrick Ewing (Georgetown), Erich Santifer (Syracuse), Chris Mullin (St. John's), Ed Pinckney (Villanova), John Pinone (Villanova) Second Team: Michael Adams (Boston College), Stewart Granger (Villanova), John Garris (Boston College), Jay Murphy (Boston College), David Russell

Third Team: Ron Jackson (ProvIdence), Leo Rautins (Syracuse), Otis Thorpe (Providence), Billy Goodwin (St. John's), Clyde Vaughan (Pittsburgh)

All-Freshman Team: Earl Kelley (Connecticut), Michael Jackson (Georgetown), David Wingate (Georgetown), Andre McCloud (Seton Hall), Rafael Addison (Syracuse)

Coach of the Year: Lou Carnesecca (St. John's) Player of the Year: Chris Mullin (St. John's) Defensive Player of the Year: Patrick Ewing (Georgetown)

Freshman of the Year: Earl Kelley (Connecticut)

1981-82

First Team: John Bagley (Boston College), Corny Thompson (Connecticut), Eric Floyd (Georgetown), Davld Russell (St. John's), Dan Callandrillo (Seton Hall), John Pinone (Villanova) Second Team: Erich Santifer (Syracuse), Chris Mullin (St. John's), Stewart Granger (Villanova), Patrick Ewing (Georgetown), Mike McKay (Connecticut), Third Team: Ron Jackson (Providence), Eric Smith (Georgetown), Otis Thorpe (Providence), Tony Bruin (Syracuse), Billy Goodwin (St. John's) All-Freshman Team: Patrick Ewing (Georgetown), Anthony Jones (Georgetown), Chris Mullin (St. John's), Dwayne McClain (Villanova), Ed Pinckney (Villanova) Coach of the Year: Rollie Massimino (Villanova) Player of the Year: Dan Callandrillo (Seton Hall) Defensive Player of the Year: Patrick Ewing (Georgetown) Freshman of the Year: Patrick Ewing (Georgetown)

1980-81

First Team: John Bagley (Boston College), Corny Thompson (Connecticut), Eric Floyd (Georgetown), Dan Schayes (Syracuse), John Pinone (Villanova) Second Team: Marty Headd (Syracuse). Dan Callandrillo (Seton Hall), Chuck Aleksinas (Connecticut), Eric Smith (Georgetown), David Russell (St. John's) Third Team: Stewart Granger (Villanova), Dwan Chandler (Boston College), Wayne McKoy (St. John's), Howard McNeil (Seton Hall), Mike McKay (Connecticut), Frank Gilroy (St. John's) All-Freshman Team: Martin Clark (Boston College). Jay Murphy (Boston College), Vern Giscombe (Connecticut), Fred Brown (Georgetown), Otis Thorpe (Providence), Sir John Collins (Seton Hall) **Coach of the Year:** Tom Davis (Boston College) Player of the Year: John Bagley (Boston College) Freshman of the Year: Fred Brown (Georgetown)

1979-80

First Team: John Duren (Georgetown), Craig Shelton (Georgetown), Reggie Carter (St. John's), Roosevelt Bouie (Syracuse), Louis Orr (Syracuse) Second Team: Dan Callandrillo (Seton Hall), Eric Floyd (Georgetown), Wayne McKoy (St. John's), Corny Thompson (Connecticut), Davld Russell

Third Team: Eddie Moss (Syracuse), Marty Headd (Syracuse), Joe Beaulieu (Boston College), Mike McKay (Connecticut), Rudy Williams (Providence) All-Freshman Team: John Bagley (Boston College), Bruce Kuczenski (Connecticut), Ricky Tucker (ProvIdence), DavId Russell (St. John's), Erich Santifer (Syracuse)

Coach of the Year: John Thompson (Georgetown) Player of the Year: John Duren (Georgetown) Freshman of the Year: David Russell (St. John's)

DI AVED	OF MUE VEAD
2015-16	OF THE YEAR
2015-16	Kris Dunn (Providence) Kris Dunn (Providence)
2014-15	
2012 14	Ryan Arcidiacono (Villanova)
2013-14 2012-13	Doug McDermott (Creighton)
	Otto Porter (Georgetown)
2011-12	Jae Crowder (Marquette)
2010-11 2009-10	Ben Hansbrough (Notre Dame)
	Wes Johnson (Syracuse)
2008-09	DeJuan Blair (Pittsburgh)
2007.00	Hasheem Thabeet (Connecticut)
2007-08	Luke Harangody (Notre Dame)
2006-07	Jeff Green (Georgetown)
2005-06	Randy Foye (Villanova)
2004-05	Hakim Warrick (Syracuse)
2003-04	Emeka Okafor (Connecticut)
2002-03	Troy Bell (Boston College)
2001-02	Caron Butler (Connecticut)
0000 01	Brandin Knight (Pittsburgh)
2000-01	Troy Bell (Boston College)
1000 00	Troy Murphy (Notre Dame)
1999-00	Troy Murphy (Notre Dame)
1998-99	Richard Hamilton (Connecticut)
1007.00	Tim James (Miami)
1997-98	Richard Hamilton (Connecticut)
1996-97	Pat Garrity (Notre Dame)
1995-96	Ray Allen (Connecticut)
1994-95	Kerry Kittles (Villanova)
1993-94	Donyell Marshall (Connecticut)
1992-93	Terry Dehere (Seton Hall)
1991-92	Alonzo Mourning (Georgetown)
1990-91	Billy Owens (Syracuse)
1989-90	Derrick Coleman (Syracuse)
1988-89	Charles Smith (Georgetown)
1987-88	Charles Smith (Pittsburgh)
1986-87	Reggie Williams (Georgetown)
1985-86	Walter Berry (St. John's)
1984-85	Patrick Ewing (Georgetown)
	Chris Mullin (St. John's)
1983-84	Patrick Ewing (Georgetown)
	Chris Mullin (St. John's)
1982-83	Chris Mullin (St. John's)
1981-82	Dan Calandrillo (Seton Hall)

John Bagley (Boston College)

John Duren (Georgetown)

1980-81

1979-80

FRESHMAN OF THE YEAR

2015-16 2014-15	Henry Ellenson (Marquette) Angel Delgado (Seton Hall)
2013-14	Billy Garrett, Jr. (DePaul)
2012-13	JaKarr Sampson (St. John's)
2011-12	Moe Harkless (St. John's)
2010-11	Cleveland Melvin (DePaul)
2009-10	Lance Stephenson (Cincinnati)
2008-09	Greg Monroe (Georgetown)
2007-08	DeJuan Blair (Pittsburgh)
	Jonny Flynn (Syracuse)
2006-07	Scottie Reynolds (Villanova)
2005-06	Dominic James (Marquette)
2004-05	Rudy Gay (Connecticut)
	Jeff Green (Georgetown)
2003-04	Chris Taft (Pittsburgh)
2002-03	Carmelo Anthony (Syracuse)
2001-02	Chris Thomas (Notre Dame)
2000-01	Eddie Griffin (Seton Hall)
1999-00	Troy Bell (Boston College)
1998-99	Troy Murphy (Notre Dame)
1997-98	Khalid El-Amin (Connecticut)
1996-97	Tim Thomas (Villanova)
1995-96	James "Scoonie" Penn (Boston Col.
1994-95	Allen Iverson (Georgetown)
1993-94	Doron Sheffer (Connecticut)
1992-93	Othella Harrington (Georgetown)
1991-92	Lawrence Moten (Syracuse)
1990-91	Billy Curley (Boston College)
1989-90	Nadav Henefeld (Connecticut)
1988-89	Brian Shorter (Pittsburgh)
1987-88	Sean Miller (Pittsburgh)
1986-87	Derrick Coleman (Syracuse)
1985-86	Dana Barros (Boston College)
1984-85	Charles Smith (Pittsburgh)
1983-84	Dwayne Washington (Syracuse)
1982-83	Earl Kelley (Connecticut)
1981-82	Patrick Ewing (Georgetown)
1980-81	Fred Brown (Georgetown)
1979-80	David Russell (St. John's)
	award was called Rookie of the Year
through the	2014-15 season.

THREE-TIME ALL-BIG EAST **FIRST TEAM SELECTIONS**

Luke Harangody, Notre Dame (2008-10) Troy Bell, Boston College (2001-03) Danya Abrams, Boston College (1995-97) Kerry Kittles, Villanova (1994-96) Lawrence Moten, Syracuse (1993-95) Derrick Coleman, Syracuse (1988-90) Sherman Douglas, Syracuse (1987-89) Dwayne Washington, Syracuse (1984-86) Chris Mullin, St. John's (1983-85) Patrick Ewing, Georgetown (1983-85) John Pinone, Villanova (1981-83)

DEFEN	
2015-16	SIVE PLAYER OF THE YEAR Kris Dunn (Providence)
2013-10	Kris Dunn (Providence)
2014-13	Sir'Dominic Pointer (St. John's)
2013-14	Fuguan Edwin (Seton Hall)
2012-13	Gorgui Dieng (Louisville)
2011-12	Fab Melo (Syracuse)
2010-11	Rick Jackson (Syracuse)
2009-10	Hamady Ndiaye (Rutgers)
2008-09	Hasheem Thabeet (Connecticut)
2007-08	Hasheem Thabeet (Connecticut)
2006-07	Jerel McNeal (Marquette)
2005-06	Hilton Armstrong (Connecticut)
2004-05	Josh Boone (Connecticut)
2003-04	Emeka Okafor (Connecticut)
2002-03	Emeka Okafor (Connecticut)
2001-02	John Linehan (Providence)
2000-01	John Linehan (Providence)
1999-00	Etan Thomas (Syracuse)
1998-99	Etan Thomas (Syracuse)
1997-98	Damian Owens (West Virginia)
1996-97	Jason Lawson (Villanova)
1995-96	Allen Iverson (Georgetown)
1994-95	Allen Iverson (Georgetown)
1993-94	Donyell Marshall (Connecticut)
1992-93	Jerry Walker (Seton Hall)
1991-92	Alonzo Mourning (Georgetown)
1990-91	Dikembe Mutombo (Georgetown)
1989-90	Dikembe Mutombo (Georgetown)
1000 00	Alonzo Mourning (Georgetown)
1988-89 1987-88	Alonzo Mourning (Georgetown) Gary Massey (Villanova)
1986-87	Mark Jackson (St. John's)
1985-86	Harold Pressley (Villanova)
1984-85	Patrick Ewing (Georgetown)
1983-84	Patrick Ewing (Georgetown)
1982-83	Patrick Ewing (Georgetown)
1981-82	Patrick Ewing (Georgetown)
MOSTI	MPROVED PLAYER
2015-16	Ben Bentil (Providence)
2013-10	Sir'Dominic Pointer (St. John's)
2014-13	Darrun Hilliard (Villanova)
2010-14	Daniel Ochefu (Villanova)

MPROVED PLAYER
Ben Bentil (Providence)
Sir'Dominic Pointer (St. John's)
Darrun Hilliard (Villanova)
Daniel Ochefu (Villanova)
Kadeem Batts (Providence)
Michael Carter-Williams (Syracus
Jack Cooley (Notre Dame)
Dwight Hardy (St. John's)
Ashton Gibbs (Pittsburgh)
Dante Cunningham (Villanova)
Sam Young (Pittsburgh)
Herbert Hill (Providence)
Aaron Gray (Pittsburgh)
Jared Dudley (Boston College)
Marcus Williams (Connecticut)
Carl Krauser (Pittsburgh)
Hakim Warrick (Syracuse)
Brandin Knight (Pittsburgh)
Preston Shumpert (Syracuse)
Calvin Bowman (West Virginia)
Ricardo Greer (Pittsburgh)
Shaheen Holloway (Seton Hall)
Johnny Hemsley (Miami)
Etan Thomas (Syracuse)
Ya Ya Dia (Georgetown)

SPORTSMANSHIP AWARD

2015-16	Kellen Dunham (Butler)	
2014-15	Alex Barlow (Butler)	
2013-14	Chris Otule (Marquette)	
2012-13	Junior Cadougan (Marquette)	
2011-12	Jason Clark (Georgetown)	
2010-11	Brad Wanamaker (Pittsburgh)	
2009-10	Tory Jackson (Notre Dame)	
2008-09	Alex Ruoff (West Virginia)	
2007-08	Ronald Ramon (Pittsburgh)	
	Darris Nichols (West Virginia)	
2006-07	Brandon Jenkins (Louisville)	
2005-06	Chris Quinn (Notre Dame)	
2004-05	Josh Pace (Syracuse)	
2003-04	Jaron Brown (Pittsburgh)	
2002-03	Kueth Duany (Syracuse)	
2001-02	John Salmons (Miami)	

SIXTH MAN AWARD

JIAIII	MUM WAAUID
2015-16	J.P. Macura (Xavier)
2014-15	Josh Hart (Villanova)
2013-14	Davante Gardner (Marquette)
2012-13	Davante Gardner (Marquette)
2011-12	Dion Waiters (Syracuse)
2010-11	Justin Burrell (St. John's)
2009-10	Kris Joseph (Syracuse)
2008-09	Corey Fisher (Villanova)
2007-08	Patrick Ewing, Jr. (Georgetown)

COACH OF THE YEAR

COACH	OF THE YEAR
2015-16	Kevin Willard (Seton Hall)
	Jay Wright (Villanova)
2014-15	Jay Wright (Villanova)
2013-14	Jay Wright (Villanova)
2012-13	John Thompson III (Georgetown)
2011-12	Stan Heath (USF)
2010-11	Mike Brey (Notre Dame)
2009-10	Jim Boeheim (Syracuse)
2008-09	Jay Wright (Villanova)
2007-08	Mike Brey (Notre Dame)
2006-07	Mike Brey (Notre Dame)
2005-06	Jay Wright (Villanova)
2004-05	Al Skinner (Boston College)
2003-04	Jamie Dixon (Pittsburgh)
2002-03	Louis Orr (Seton Hall)
2001-02	Ben Howland (Pittsburgh)
2000-01	Al Skinner (Boston College)
1999-00	Jim Boeeim (Syracuse)
1998-99	Leonard Hamilton (Miami)
1997-98	Jim Calhoun (Connecticut)
1996-97	John MacLeod (Notre Dame)
1995-96	Jim Calhoun (Connecticut)
	Jim O'Brien (Boston College)
1994-95	Leonard Hamilton (Miami)
1993-94	Jim Calhoun (Connecticut
1992-93	Brian Mahoney (St. John's)
1991-92	John Thompson (Georgetown)
1990-91	Jim Boeheim (Syracuse)
1989-90	Jim Calhoun (Connecticut)
1988-89	P.J. Carlesimo (Seton Hall)
1987-88	P.J. Carlesimo (Seton Hall)
1986-87	John Thompson (Georgetown)
1985-86	Lou Carnesecca (St. John's)
1984-85	Lou Carnesecca (St. John's)
1983-84	Jim Boeheim (Syracuse)
1982-83	Lou Carnesecca (St. John's)
1981-82	Rollie Massimino (Villanova)
1000 01	T D (D O. II)

Tom Davis (Boston College)

1979-80 John Thompson (Georgetown)

1980-81

2015-16

	BIG EAST	OVERALL
Villanova	16-2	35-5
Xavier	14-4	28-6
Seton Hall	12-6	25-9
Providence	10-8	24-11
Butler	10-8	22-11
Creighton	9-9	20-15
Marquette	8-10	20-13
Georgetown	7-11	15-18
DePaul	3-15	9-22
St. John's	1-17	8-24

NCAA: Villanova (National Champion), Xavier (Round of 32), Butler (Round of 32), Providence (Round of 32), Seton Hall. NIT: Creighton (Quarterfinals)

2014-15

	BIG EAST	OVERALL
Villanova	16-2	33-3
Georgetown	12-6	22-11
Butler	12-6	23-11
Providence	11-7	22-12
St. John's	10-8	21-12
Xavier	9-9	23-14
DePaul	6-12	12-20
Seton Hall	6-12	16-15
Marquette	4-14	13-19
Creighton	4-14	14-19

NCAA: Villanova (Round of 32), Georgetown (Round of 32), Butler (Round of 32), Providence, St. John's, Xavier (Final 16)

2013-14

	BIG EAST	OVERALL
Villanova	16-2	29-5
Creighton	14-4	27-8
Xavier	10-8	21-13
Providence	18-8	23-12
St. John's	10-8	20-13
Marquette	9-9	17-15
Georgetown	8-10	18-15
Seton Hall	6-12	17-17
Butler	4-14	14-17
DePaul	3-15	12-21

NCAA: Villanova, Creighton, Xavier, Providence NIT: Georgetown, St. John's

2012-13

	BIG EAST	OVERALL
Georgetown	14-4	25-7
Louisville	14-4	35-5
Marquette	14-4	26-9
Pittsburgh	12-6	24-9
Syracuse	11-7	30-10
Notre Dame	11-7	25-10
Villanova	10-8	20-14
Connecticut	10-8	20-10
Providence	9-9	19-15
Cincinnati	9-9	22-12
St. John's	8-10	17-16
Rutgers	5-13	15-16
Seton Hall	3-15	15-18
USF	3-15	12-19
DePaul	2-16	11-21

NCAA: Louisville (National Champion), Syracuse (Final Four), Marquette (Final 8), Georgetown, Cincinnati, Notre Dame, Pittsburgh, Villanova NIT: Providence (Second Round), St. John's



12-15

12-15

12-15

7-22

2011-12		
	BIG EAST	OVERALL
Syracuse	17-1	34-3
Marquette	14-4	27-8
Notre Dame	13-5	22-12
Cincinnati	12-6	26-11
Georgetown	12-6	24-9
USF	12-6	22-14
Louisville	10-8	30-10
West Virginia	9-9	19-14
Connecticut	8-10	20-14
Seton Hall	8-10	21-13
Rutgers	6-12	14-18
St. John's	6-12	13-19
Pittsburgh	5-13	22-17
Villanova	5-13	13-19
Providence	4-14	15-17
DePaul	3-15	12-19

NCAA: Louisville (Final Four), Syracuse (Final 8), Cincinnati (Final 16), Marquette (Final 16), Georgetown (Round of 32), USF (Round of 32), Connecticut, Notre Dame, West Virginia. NIT: Seton Hall (Second Round). CBI: Pittsburgh (Champion).

2010-11

BIG EAST	OVERALL
15-3	28-6
14-4	27-7
12-6	25-10
12-6	27-8
12-6	21-12
11-7	21-12
11-7	26-9
9-9	21-11
10-8	21-11
9-9	21-12
9-9	22-15
7-11	13-18
5-13	15-17
4-14	15-17
3-15	10-23
1-17	7-24
	15-3 14-4 12-6 12-6 12-6 11-7 11-7 9-9 10-8 9-9 9-9 7-11 5-13 4-14 3-15

NCAA: Connecticut (National Champion), Marquette (Final 16), Cincinnati (Round of 32), Notre Dame (Round of 32), Pittsburgh (Round of 32), Syracuse (Round of 32), West Virginia (Round of 32), Georgetown, Louisville, St. John's, Villanova

2009-10

1000 10		
	BIG EAST	OVERALL
Syracuse	15-3	30-5
Pittsburgh	13-5	25-9
West Virginia	13-5	31-7
Villanova	13-5	25-8
Marquette	11-7	22-12
Louisville	11-7	20-13
Notre Dame	10-8	23-12
Georgetown	10-8	23-11
USF	9-9	20-13
Seton Hall	9-9	19-13
Cincinnati	7-11	19-16
Connecticut	7-11	18-16
St. John's	6-12	17-16
Rutgers	5-13	15-17
Providence	4-14	12-19
DePaul	1-17	8-23

NCAA: West Virginia (Final 4), Syracuse (Final 16), Pittsburgh (Round of 32), Villanova (Round of 32), Georgetown, Louisville, Marquette, Notre Dame. NIT: Connecticut (Second Round), Seton Hall, USF, Cincinnati, St. John's.

	BIG EAST	OVERALL
Louisville	16-2	31-6
Pittsburgh	15-3	31-5
Connecticut	15-3	31-5
Villanova	13-5	30-8
Marquette	12-6	25-10
Syracuse	11-7	28-10
West Virginia	10-8	23-12
Providence	10-8	19-14
Cincinnati	8-10	18-14
Notre Dame	8-10	21-15
Seton Hall	7-11	17-15
Georgetown	7-11	16-15
St. John's	6-12	16-18
USF	4-14	9-22
Rutgers	2-16	11-21
DePaul	0-18	9-24

NCAA: Connecticut (Final 4), Villanova (Final 4), Louisville (Final 8), Pittsburgh (Final 8), Syracuse (Final 16), Marquette, West Virginia. NIT: Notre Dame (Final 4), Georgetown, Providence. CBI: St. John's.

2007-08

	BIG EAST	OVERALL
Georgetown	15-3	28-6
Louisville	14-4	27-9
Notre Dame	14-4	25-8
Connecticut	13-5	24-9
West Virginia	11-7	26-11
Marquette	11-7	25-10
Pittsburgh	10-8	27-10
Villanova	9-9	22-13
Syracuse	9-9	21-14
Cincinnati	8-10	13-18
Seton Hall	7-11	17-15
Providence	6-12	15-16
DePaul	6-12	11-19
St. John's	5-13	11-19
USF	3-15	12-19
Rutgers	3-15	11-20

NCAA: Louisville (Final 8), West Virginia (Final 16), Villanova (Final 16), Connecticut, Georgetown, Marquette, Notre Dame, Pittsburgh. NIT: Syracuse. CBI: Cincinnati

2006-07

	BIG EAST	OVERALL
Georgetown	13-3	30-7
Louisville	12-4	24-10
Pittsburgh	12-4	29-8
Notre Dame	11-5	24-8
Marquette	10-6	24-10
Syracuse	10-6	24-11
West Virginia	9-7	27-9
Villanova	9-7	22-11
DePaul	9-7	20-14
Providence	8-8	18-13
St. John's	7-9	16-15
Connecticut	6-10	17-14
Seton Hall	4-12	13-16
USF	3-13	12-18
Rutgers	3-13	10-19
Cincinnati	2-14	11-19

NCAA: Georgetown (Final 4), Pittsburgh (Final 16), Louisville, Marquette, Notre, Dame, Villanova. NIT: West Virginia (Champion), DePaul, Providence, Syracuse

5003-00		
	BIG EAST	OVERALL
Connecticut	14-2	30-4
Villanova	14-2	28-5
West Virginia	11-5	22-11
Marquette	10-6	20-11
Georgetown	10-6	23-10
Pittsburgh	10-6	25-8
Seton Hall	9-7	18-12
Cincinnati	8-8	21-13
Syracuse	7-9	23-12
Rutgers	7-9	19-14
Louisville	6-10	21-13
Notre Dame	6-10	16-14

NCAA: Connecticut (Final 8), Georgetown (Final 16), Marquette, Pittsburgh, Seton Hall, Syracuse, Villanova (Final 8), West Virginia (Final 16).
NIT: Cincinnati (Final 8), Louisville (Final 4), Notre Dame, Rutgers

5-11

5-11

5-11

1-15

2004-05

Providence

DePaul St. John's

USF

2005-06

	BIG EAST	OVERALL
Boston College	13-3	25-5
Connecticut	13-3	23-8
Syracuse	11-5	27-7
Villanova	11-5	24-8
Pittsburgh	10-6	20-9
Notre Dame	9-7	17-12
Georgetown	8-8	19-13
West Virginia	8-8	24-11
Providence	4-12	14-17
Seton Hall	4-12	12-16
St. John's	3-13	9-18
Rutgers	2-14	10-19

NCAA: Boston College, Connecticut, Pittsburgh, Syracuse, Villanova (Final 16); West Virginia (Final 8); NIT: Georgetown

2003-04

	BIG EAST	OVERALL
Pittsburgh	13-3	31-5
Connecticut	12-4	33-6
Providence	11-5	20-9
Syracuse	11-5	23-8
Boston College	10-6	24-10
Seton Hall	10-6	24-10
Notre Dame	9-7	19-13
Virginia Tech	7-9	15-14
Rutgers	7-9	20-13
West Virginia	7-9	17-14
Villanova	6-10	18-17
Georgetown	4-12	13-15
Miami	4-12	14-16
St. John's	1-15	6-21

NCAA: Connecticut (National Champion), Pittsburgh (Final 16), Syracuse (Final 16), Boston College, Providence, Seton Hall; NIT: Rutgers (Runner-up), Notre Dame, Villanova, West Virginia

2002-03 EAST DIVISION Boston College Connecticut Providence Villanova	BIG EAST 10-6 10-6 8-8 8-8	OVERALL 19-12 23-10 18-14 15-16
St. John's Miami Virginia Tech	7-9 4-12 4-12	21-13 11-17 12-17
WEST DIVISION Syracuse Pittsburgh Seton Hall Notre Dame Georgetown West Virginia Rutgers	13-3 13-3 10-6 10-6 6-10 5-11 4-12	30-5 28-5 17-13 24-10 19-15 14-15

NCAA: Syracuse (National Champion), Connecticut (Final 16), Notre Dame (Final 16), Pittsburgh (Final 16); NIT: St. John's (Champion), Georgetown (Runner-up), Boston College, Providence, Seton Hall, Villanova

2001-02

BIG EAST	OVERALL
13-3	27-7
10-6	24-8
9-7	20-12
8-8	20-12
7-9	19-13
6-10	15-16
4-12	10-18
13-3	29-6
10-6	22-11
9-7	19-11
9-7	23-13
8-8	18-13
5-11	12-18
1-15	8-20
	13-3 10-6 9-7 8-8 7-9 6-10 4-12 13-3 10-6 9-7 9-7 8-8 5-11

NCAA: Boston College, Connecticut (Final 8), Miami, Notre Dame, Pittsburgh (Final 16), St. John's; NIT: Rutgers, Syracuse (4th), Villanova.

2000-01

EAST DIVISION	BIG EAST	OVERALL
Boston College	13-3	27-5
Providence	11-5	21-10
St. John's	8-8	14-15
Miami	8-8	16-13
Villanova	8-8	18-13
Connecticut	8-8	20-12
Virginia Tech	2-14	8-19
WEST DIVISION		
Notre Dame	11-5	20-10
Georgetown	10-6	25-8
Syracuse	10-6	25-9
West Virginia	8-8	17-12
Pittsburgh	7-9	19-14
Seton Hall	5-11	16-15
Rutgers	3-13	11-16

NCAA: Boston College, Georgetown (Final 16), Notre Dame, Providence, Syracuse; NIT: Connecticut, Miami, Pittsburgh, Seton Hall, Villanova, West Virginia.

	BIG EAST	OVERALL
Syracuse	13-3	26-6
Miami	13-3	23-11
St. John's	12-4	25-8
Connecticut	10-6	25-10
Seton Hall	10-6	22-10
Villanova	8-8	20-13
Notre Dame	8-8	22-15
West Virginia	6-10	14-14
Georgetown	6-10	19-15
Rutgers	6-10	15-16
Pittsburgh	5-11	13-15
Providence	4-12	11-19
Boston College	3-13	11-19

NCAA: Miami (Final 16), Seton Hall (Final 16), Syracuse (Final 16), Connecticut, St. John's; NIT: Notre Dame (runner-up), Georgetown, Rutgers, Villanova.

1998-99

BIG EAST	OVERALL
16-2	34-2
15-3	23-7
14-4	28-9
10-8	21-11
10-8	21-12
9-9	19-13
9-9	16-14
8-10	15-15
8-10	14-16
6-12	15-16
5-13	14-16
4-14	10-19
3-15	6-21
	15-3 14-4 10-8 10-8 9-9 9-9 8-10 8-10 6-12 5-13 4-14

NCAA: Connecticut (National Champion), St. John's (Final 8), Miami, Syracuse, Villanova; NIT: Rutgers (2nd Round), Seton Hall, Georgetown, Providence

1997-98

BE 7 Syracuse Miami Seton Hall Providence Georgetown Rutgers Pittsburgh	12-6 11-7 9-9 7-11 6-12 6-12 6-12	OVERALL 26-9 18-10 15-15 13-16 16-15 14-15 11-16
BE 6 Connecticut St. John's West Virginia Villanova Notre Dame Boston College	15-3 13-5 11-7 8-10 7-11 6-12	32-5 22-10 24-9 12-17 13-14 15-16

NCAA: Connecticut (Final 8), Syracuse (Final 16), West Virginia (Final 16), Miami, St. John's; NIT: Georgetown, Seton Hall

1996-97		
BE 7	BIG EAST	OVERALL
Georgetown	11-7	20-10
Providence	10-8	24-12
Pittsburgh	10-8	18-15
Syacuse	9-9	19-13
Miami	9-9	16-13
Rutgers	5-13	11-16
Seton Hall	5-13	10-18
BE 6		
Villanova	12-6	24-10
Boston College	12-6	22- 9
West Virginia	11-7	21-10
Notre Dame	8-10	16-14
St. John's	8-10	13-14
Connecticut	7-11	18-15

NCAA: Providence (Final 8), Boston College, Georgetown, Villanova: NIT: Connecticut (3rd), Miami, Notre Dame, Pittsburgh, Syracuse, West Virginia

1995-96

BE 7	BIG EAST	OVERAL
Georgetown	13- 5	29-8
Syracuse	12- 6	29- 9
Providence	9- 9	18-12
Miami	8-10	15-13
SetonHall	7-11	12-16
Rutgers	6-12	9-18
Pittsburgh	5-13	10-17
BE 6		
Connecticut	17- 1	32- 3
Villanova	14- 4	26- 7
Boston College	10-8	19-11
West Virginia	7-11	12-15
St John's	5-13	11-16
Notre Dame	4-14	9-18

NCAA: Syracuse (Final Four-2nd), Georgetown (Final 8), Connecticut (Final 16), Boston College, Villanova; NIT: Providence

1994-95

BIG EAST	OVERALL
16-2	28-5
14-4	25-8
12-6	20-10
11-7	21-10
9-9	15-13
7-11	17-13
7-11	16-14
7-11	14-14
5-13	10-18
2-16	9-19
	16-2 14-4 12-6 11-7 9-9 7-11 7-11 7-11 5-13

NCAA: Connecticut (Flnal 8), Georgetown (Final 16), Syracuse, Villanova; NIT: Miami, Providence, St John's, Seton Hall

1993-94

	BIG EAST	OVERALL
Connecticut	16-2	29-5
Syracuse	13-5	23-7
Boston College	11-7	23-11
Providence	10-8	20-10
Villanova	10-8	20-12
Georgetown	10-8	19-12
Seton Hall	8-10	17-13
Pittsburgh	7-11	13-14
St. John's	5-13	12-17
Miami	0-18	7-20

NCAA: Boston College (Final 8), Connecticut (Final 16), Syracuse (Final 16), Georgetown, Seton Hall, ProvIdence; NIT: Villanova (1st)



1992-93

	BIG EAST	OVERALL
Seton Hall	14-4	28-7
St. John's	12-6	19-11
Syracuse	10-8	20-9
Connecticut	9-9	15-13
Providence	9-9	20-13
Pittsburgh	9-9	17-11
Boston College	9-9	18-13
Georgetown	8-10	20-13
Miami	7-11	10-17
Villanova	3-15	8-19

NCAA: Seton Hall, Pittsburgh, St John's; NIT: ProvIdence (4th), Boston College, Georgetown (2nd), Connecticut

1991-92

	BIG EAST	OVERALL
Seton Hall	12-6	23-9
Georgetown	12-6	22-10
St John's	12-6	19-11
Villanova	11-7	14-15
Syracuse	10-8	22-10
Connecticut	10-8	20-10
Pittsburgh	9-9	18-16
Boston College	7-11	17-14
Providence	6-12	14-17
Miami	1-17	8-24

NCAA: Seton Hall (Final 16), Syracuse, Connecticut St John's, Georgetown; NIT: Pittsburgh, Villanova, Boston College

1990-91

	BIG EAST	OVERALL
Syracuse	12-4	26-6
St. John's	10-6	23-9
Connecticut	9-7	20-11
Seton Hall	9-7	25-9
Pittsburgh	9-7	21-12
Georgetown	8-8	19-13
Providence	7-9	19-13
Villanova	7-9	17-15
Boston College	1-15	11-19

NCAA: St. John's (Final 8), Seton Hall (Final 8), Connecticut (Final 16), Georgetown, Pittsburgh, Syracuse, Villanova; NIT: Providence

1989-90

	BIG EAST	OVERALL
Connecticut	12-4	31-6
Syracuse	12-4	26-7
Georgetown	11-5	24-7
St. John's	10-6	24-10
Villanova	8-8	18-15
Providence	8-8	17-12
Seton Hall	5-11	12-16
Pittsburgh	5-11	12-17
Boston College	1-15	8-20

NCAA: Connecticut (Final 8), Georgetown, Providence, St. John's, Syracuse (Final 16), Villanova

1988-89

	BIG EAST	OVERALL
Georgetown	13-3	29-5
SetonHall	11-5	31-7
Syracuse	10-6	30-8
Pittsburgh	9-7	17-13
Villanova	7-9	18-16
Providence	7-9	18-11
St. John's	6-10	20-13
Connecticut	6-10	18-13
Boston College	3-13	12-17

NCAA: Georgetown (Final 8), Pittsburgh, Providence, Seton Hall (Final Four-2nd), Syracuse (Final 8); NIT: Connecticut, St John's (1st), Villanova

1987-88

	BIG EAST	OVERALL
Pittsburgh	12-4	24-7
Syracuse	11-5	26-9
Georgetown	9-7	20-10
Villanova	9-7	24-13
St. John's	8-8	17-12
Seton Hall	8-8	22-13
Boston College	6-10	18-15
Providence	5-11	11-17
Connecticut	4-12	20-14

NCAA: Villanova (Final 8), Georgetown, Syracuse, Seton Hall, Pittsburgh, St John's; NIT: Connecticut (1st), Boston College (4th)

1986-87

	BIG EAST	OVERALL
Syracuse	12-4	31-7
Georgetown	12-4	29-5
Pittsburgh	12-4	25-8
Providence	10-6	25-9
St John's	10-6	21-9
Villanova	6-10	15-16
Seton Hall	4-12	15-14
Boston College	3-13	11-18
Connecticut	3-13	9-19

NCAA: Syracuse (Final Four-2nd), Providence (Final Four), Georgetown (Final 8), Pittsburgh, St John's: NIT: Villanova, Seton Hall

1985-86

1000 00		
	BIG EAST	OVERALL
St. John's	14-2	31-5
Syracuse	14-2	26-6
Georgetown	11-5	24-8
Villanova	10-6	23-14
Providence	7-9	17-14
Pittsburgh	6-10	15-14
Boston College	4-12	13-15
Connecticut	3-13	12-16
Seton Hall	3-13	14-18

NCAA: St. John's, Syracuse, Georgetown, Villanova; NIT: Pittsburgh, Providence

1984-85

	BIG EAST	OVERALL
St. John's	15-1	31-4
Georgetown	14-2	35-3
Villanova	9-7	25-10
Syracuse	9-7	22-9
Pittsburgh	8-8	17-12
Boston College	7-9	20-11
Connecticut	6-10	13-15
Providence	3-13	11-20
Seton Hall	1-15	10-18

NCAA: Villanova (National Champion), Georgetown (Final Four-2nd), St. John's (Final Four), Boston College (Final 16), Pittsburgh, Syracuse

1983-84

	BIG EAST	OVERALL	
Georgetown	14-2	34-3	
Syacuse	12-4	23-9	
Villanova	12-4	19-12	
Boston College	8-8	18-12	
St. John's	8-8	18-12	
Pittsburgh	6-10	18-13	
Connecticut	5-11	13-15	
Providence	5-11	15-14	
Seton Hall	2-14	9-19	

NCAA: Georgetown (National Champion), St. John's, Syracuse, Villanova; NIT: Pittsburgh, Boston College

1982-83

	BIG EAST	OVERALL
Boston College	12-4	25-7
Villanova	12-4	24-8
St. John's	12-4	28-5
Georgetown	11-5	22-10
Syracuse	9-7	21-10
Pittsburgh	6-10	13-15
Connecticut	5-11	12-16
Providence	4-12	12-19
Seton Hall	1-15	6-23

NCAA: Boston College, Georgetown, Syracuse, St. John's, Villanova (Final 8)

1981-82

	BIG EAST	OVERALL
Villanova	11-3	24-8
Georgetown	10-4	30-7
St. John's	9-5	21-9
Boston College	8-6	22-10
Syracuse	7-7	16-13
Connecticut	7-7	17-11
Seton Hall	2-12	11-16
Providence	2-12	10-17

NCAA: Georgetown (Final Four-2nd), Boston College (Final 8), St. John's, Villanova (Final 8); NIT: Syracuse, Connecticut

1980-81

	BIG EAST	OVERALL
Boston College	10-4	23- 7
Georgetown	9-5	20-12
St. John's	8-6	17-11
Villanova	8-6	20-11
Connecticut	8-6	20- 9
Syracuse	6-8	22-12
Seton Hall	4-10	11-16
Providence	3-11	10-18

NCAA: Boston College (Final 16), Georgetown, Villanova; NIT: Syracuse (2nd), St John's, Connecticut

1979-80

	BIG EAST	OVERALL
Syracuse	5-1	26- 4
Georgetown	5-1	26- 6
St. John's	5-1	24- 5
Connecticut	3-3	20- 9
Boston College	2-4	19-10
Seton Hall	1-5	14-13
Providence	0-6	11-16

NCAA: Georgetown (Final 8), St John's, Syracuse; NIT: Boston College, Connecticut







BUTLER

CBI

NCAA 62, 97, 98, 00, 01, 03, 07, 08, 09,

10 (FF-2nd), 11 (FF-2nd), 13, 15, 16 14 appearances, 21 wins, 13 losses

NCAA Summary: NIT 58, 59, 85, 91, 92, 99, 02, 06 NIT Summary: 8 appearances, 5 wins, 8 losses

1 appearance, 2 wins 1 loss

CREIGHTON

NCAA 41, 62, 64, 74, 75, 78, 81, 89, 91, 99,

00, 01, 02, 03, 05, 07, 12, 13, 14

NCAA Summary: 19 appearances, 12 wins, 20 losses NIT 42, 43, 77, 84, 90, 98, 04, 06, 08, 09, 16

NIT Summary: 11 appearances, 7 wins, 11 losses

CBI 11

1 appearance, 2 wins 1 loss

DEPAUL

NIT

NCAA 43 (FF), 53, 56, 59, 60, 65, 76, 78,

79 (FF), 80, 81, 82, 84, 85, 86, 87, 88,

89, 91, 92, 00, 04

NCAA Summary: 22 appearances, 21 wins, 25 losses

> 40 (FF), 44 (FF-2nd), 45 (CH), 48, 61, 63, 64, 66, 83 (FF-2nd), 90, 94, 95, 99, 03,

05, 07

16 appearances, 17 wins, 17 losses NIT Summary:

GEORGETOWN

NCAA 43 (2nd), 75, 76, 79, 80 (RR), 81, 82

> (FF-2nd), 83, 84 (CH), 85 (FF-2nd), 86, 87 (RR), 88, 89 (RR), 90, 91, 92, 94, 95, 96 (RR), 97, 01, 06, 07 (FF), 08, 10, 11,

12, 13, 15

NCAA Summary: 29 appearances, 47 wins, 29 losses NIT 53, 70, 77, 78 (FF), 93 (2nd), 98, 99, 00,

03 (FF-2nd), 05, 09, 14

NIT Summary: 12 appearances, 15 wins, 13 losses

MARQUETTE

NCAA 55 (RR), 59, 61, 68, 69 (RR), 71, 72, 73,

> 74 (FF-2nd), 75, 76 (RR), 77 (CH), 78, 79, 80, 82, 83, 93, 94, 96, 97, 02, 03 (FF), 06, 07, 08, 09, 10, 11, 12, 13

NCAA Summary: 31 appearances, 41 wins, 32 losses

NIT 56, 63, 67 (FF-2nd), 70 (CH), 81, 84, 85, 86, 87, 90, 95 (FF-2nd), 98, 00, 04, 05

NIT Summary: 15 appearances, 21 wins, 14 losses

PROVIDENCE

NCAA 64, 65 (RR), 66, 72, 73 (FF-4th), 74, 77,

78, 87 (FF), 89, 90, 94, 97 (RR), 01, 04,

14, 15, 16

NCAA Summary: 18 appearances, 15 wins, 19 losses NIT 59 (FF), 60 (FF-2nd), 61 (CH), 62, 63

> (CH), 64, 67, 71(FF-2nd), 75, 76, 86, 91, 93 (FF), 95, 96, 99, 03, 07, 09, 13

19 appearances, 32 wins, 20 losses NIT Summary:

ST JOHN'S

NCAA 51 (RR), 52 (FF-2nd), 61, 67, 68, 69, 73,

76, 77, 78, 79 (RR), 80, 82, 83, 84, 85 (FF), 86, 87, 88, 90, 91 (RR), 92, 93, 98,

99 (RR), 00, 02, 11, 15

NCAA Summary: 29 appearances, 27 wins, 31 losses NIT 39 (FF), 40, 43 (CH), 44 (CH), 45 (FF),

> 46, 47, 49, 50 (FF), 51 (FF), 52, 53 (FF-2nd), 58 (FF), 59 (CH), 60, 62 (FF-2nd), 65 (CH), 66, 70 (FF-2nd), 71, 72 (FF), 74, 75 (FF), 81, 89 (CH), 95, 03

(CH), 10, 13, 14

NIT Summary: 30 appearances, 47 wins, 32 losses

CBI

CBI Summary: 1 appearance, 0 wins, 1 loss

SETON HALL

88, 89 (FF-2nd), 91 (RR), 92, 93, 94, 00, NCAA

04.06.16

NCAA Summary: 10 appearances, 15 wins, 10 losses

41(FF), 51(4th), 52, 53 (CH), 55, 56, 57,

74, 77, 87, 95, 98, 99, 01, 03, 10, 12 17 appearances, 7 wins, 19 losses NIT Summary:

VILLANOVA

NIT

NCAA 39 (FF), 49, 51, 55, 62 (RR), 64, 69, 70

> (RR), 71(FF-2nd), 72, 78 (RR), 80, 81, 82 (RR), 83 (RR), 84, 85 (CH), 86, 88, 90, 91, 95, 96, 97, 99, 05, 06 (RR), 07, 08,

09 (FF), 10, 11, 13, 14, 15, 16 (CH)

NCAA Summary: 36 appearances, 57 wins, 34 losses

(1971 record voided)

NIT 59, 60, 63 (FF), 65 (FF-2nd), 66 (FF), 67,

68, 77 (FF), 87, 89, 92, 94 (CH), 00, 01,

02, 03, 04

NIT Summary: 17 appearances, 24 wins, 17 losses

XAVIER

61.83, 86, 87, 88, 89, 90, 91, 93, 95, 97, NCAA

98, 01, 02, 03, 04, 06, 07,08, 09, 10, 11,

12. 14. 15. 16

NCAA Summary: 26 appearances, 24 wins, 26 losses

56. 57. 58 (CH). 84. 94. 99. 00

NIT NIT Summary: 7 appearances, 15 wins, 6 losses





2015-16

NCAA R	ecord: 9-4; NIT	Record: 0-0		
NCAA	Butler	Texas Tech (Midwest Region, First Round, Raleigh, N.C.)	W	71-61
		Virginia (Midwest Region, Second Round, Raleigh, N.C.)	L	69-77
NIT	Creighton	Alabama (First Round, Omaha, Neb.)	W	72-54
		Wagner (Second Round, Omaha, Neb.)	W	87-54
		BYU (Third Round, Provo, Utah)	L	88-82
NCAA	Providence	USC (East Region, First Round, Raleigh, N.C.)	W	70-69
		North Carolina (East Region, Second Round, Raleigh, N.C.)	L	66-85
NCAA	Seton Hall	Gonzaga (West Region, First Round, Denver, Colo.)	L	52-68
NCAA	Villanova	UNC-Asheville (South Region, First Round, Brooklyn, N.Y.)	W	86-56
		Iowa (South Region, Second Round, Brooklyn, N.Y.)	W	87-68
		Miami, Fla. (South Region, Regional Semifinals, Louisville, Ky.)	W	92-69
		Kansas (South Region, Regional Final, Louisville, Ky.)	W	64-59
		Oklahoma (Final Four, National Semifinal, Houston, Texas)	W	95-51
		North Carolina (Final Four, National Final, Houston, Texas)	W	77-74
NCAA	Xavier	Weber State (East Region, First Round, St. Louis, Mo.)	W	71-53
		Wisconsin (East Region, Second Round, St. Louis, Mo.)	L	63-66
Final 16	: Villanova; Fin	al 8: Villanova; Champion: Villanova		

2014-15



NCAA	Record.	5-6.	NIT	Record.	1

NCAA	Butler	Texas (Midwest Region, Second Round, Pittsburgh, Pa.)	W	56-48
		Notre Dame (Midwest Region, Third Round, Pittsburgh, Pa.)	L	64-67(ot)
NCAA	Georgetown	Eastern Washington (South Region, Second Round, Portland, Ore.)	W	74-64
		Utah (South Region, Third Round, Portland, Ore.)	L	64-75
NCAA	Providence	Dayton (East Region, Second Round, Columbus, Ohio)	L	53-66
NCAA	St. John's	San Diego State (South Region, Second Round, Charlotte, N.C.)	L	64-76
NCAA	Villanova	Lafayette (East Region, Second Round, Pittsburgh, Pa.)	W	93-52
		North Carolina State (East Region, Third Round, Pittsburgh, Pa.)	L	68-71
NCAA	Xavier	Mississippi (West Region, Second Round, Jacksonville, Fla.)	W	76-57
		Georgia State (West Region, Third Round, Jacksonville, Fla.)	W	75-67
		Arizona (West Region, Regional Semifinals, Los Angeles, Ca.)	L	60-68

Final 16: Xavier

2013-14

NCAA	Record:	2-4.	NIT	Record:	1-2

110/1/110	001a1 2 1, 1111 11	1000141 1 2		
NCAA	Creighton	Louisiana-Lafayette (West Region Second Round, San Antonio, Texas)	W	76-66
		Baylor (West Region, Third Round, San Antonio, Texas)	L	55-85
NIT	Georgetown	West Virginia (First Round, Washington, D.C.)	W	77-65
		Florida State (Second Round, Tallahassee, Fla.)	L	90-101
NCAA	Providence	North Carolina (East Region First Round, San Antonio, Texas)	L	77-79
NIT	St. John's	Robert Morris (First Round, Queens, N.Y.)	L	78-89
NCAA	Villanova	Milwaukee (East Region Second Round, Buffalo, N.Y.)	W	73-53
		Connecticut (East Region Third Round, Buffalo, N.Y.)	L	60-66
NCAA	Xavier	North Carolina State (First Four, Dayton, Ohio)	L	63-68



2012-1	L3			
NCAA Re	cord: 13-7; NIT	Record: 3-2		
NCAA	Cincinnati	Creighton (Midwest Region Second Round, Philadelphia, Pa.)	L	63-67
NCAA	Georgetown	Florida Gulf Coast (South Region Second Round, Philadelphia, Pa.)	L	68-78
NCAA	Louisville	No. Carolina A&T (Midwest Region Second Round, Lexington, Ky.)	W	79-48
		Colorado State (Midwest Region Third Round, Lexington, Ky.)	W	82-56
		Oregon (Midwest Region Regional Semifinals, Indianapolis, Ind.)	W	77-69
		Duke (Midwest Region Final, Indianapolis, Ind.)	W	85-63
		Wichita State (Final Four, National Semifinal, Atlanta, Ga.)	W	72-68
		Michigan (Final Four, National Final, Atlanta, Ga.)	W	82-76
NCAA	Marquette	Davidson (East Region Second Round, Lexington, Ky.)	W	59-58
		Butler (East Region Third Round, Lexington, Ky.)	W	74-72
		Miami, Fla. (East Region Regional Semifinals, Washington, D.C)	W	71-61
		Syracuse (Eest Region Regional Final, Washington, D.C.)	L	39-55
NCAA	Notre Dame	Iowa State (West Region Second Round, Dayton, Ohio)	L	58-76
NCAA	Pittsburgh	Wichita State (East Region Second Round, Salt Lake City, Utah)	L	55-73
NIT	Providence	Charlotte (First Round, Providence, R.I.)	W	75-66
		Robert Morris (Second Round, Providence, R.I.)	W	77-68
		Baylor (Quarterfinals, Waco, Texas)	L	68-79
NIT	St. John's	Saint Joseph's (First Round, Philadelphia, Pa.)	W	63-61
		Virginia (Second Round, Charlottesville, Va.)	L	68-50



NCAA	Syracuse	Montana (East Region Second Round, San Jose, Calif.)	W	81-34		
		California (East Region Third Round, San Jose, Calif.)	W	66-60		
		Indiana (East Region Regional Semifinals, Washington, D.C.)	W	61-50		
		Marquette (East Region Regional Finals, Washington, D.C.)	W	55-39		
		Michigan (Final Four, National Semifinal, Atlanta, Ga.)	L	56-61		
NCAA	Villanova	North Carolina (South Region Second Round, Kansas City, Mo.)	L	71-78		
Final 16:	Final 16: Louisville, Marquette, Syracuse; Final 8: Louisville, Marquette, Syracuse Final 4: Louisville, Syracuse					

2011-12

2011-	12			
NCAA R	ecord: 13-9; NIT	Record: 1-1; CBI Record: 6-0		
NCAA	Cincinnati	Texas (East Region Second Round, Nashville, Tenn.)	W	65-59
		Florida State (East Region Third Round, Nashville, Tenn.)	W	62-56
		Ohio State (East Region Regional Semifinals, Nashville, Tenn.)	L	66-81
NCAA	Connecticut	Iowa State (South Region Second Round, Louisville, Ky.)	L	64-77
NCAA	Georgetown	Belmont (Midwest Region Second Round, Columbus, Ohio)	W	74-59
		N.C. State (Midwest Region Third Round, Columbus, Ohio)	L	63-66
NCAA	Louisville	Davidson (West Region Second Round, Portland, Ore.)	W	69-62
	New Mexico (V	Vest Region Third Round, Portland, Ore.)	W	59-56
		Michigan State (West Region Regional Semifinals, Phoenix, Ariz.)	W	57-44
		Florida (West Region Final, Phoenix, Ariz.)	W	72-68
		Kentucky (Final Four, National Semifinal, New Orleans, La.)	L	61-69
NCAA	Marquette	BYU (West Region Second Round, Louisville, Ky.)	W	88-68
		Murray State (West Region Third Round, Louisville, Ky.)	W	62-53
		Florida (West Region Regional Semifinals, Phoenix, Ariz.)	L	58-68
NCAA	Notre Dame	Xavier (South Region Second Round, Greensboro, N.C.)	L	63-67
CBI	Pittsburgh	Wofford (First Round, Pittsburgh, Pa.)	W	81-63
		Princeton (Second Round, Pittsburgh, Pa.)	W	82-61
		Butler (Semifinals, Indianapolis, Ind.)	W	68-62 (ot)
		Washington State (Championship Series, Pullman, Wash.)	L	66-67
		Washington State (Championship Series, Pittsburgh, Pa.)	W	57-53
		Washington State (Championship Series, Pittsburgh, Pa.)	W	71-65
NIT	Seton Hall	Stony Brook (First Round, South Orange, N.J.)	W	63-61
		Massachusetts (Second Round, South Orange, N.J.)	L	67-77
NCAA	Syracuse	UNC Asheville (East Region Second Round, Pittsburgh, Pa.)	W	72-65
		Kansas State (East Region Third Round, Pittsburgh, Pa.)	W	75-59
		Wisconsin (East Region Regional Semifinals, Boston, Mass.)	W	64-63
		Ohio State (East Region Regional Finals, Boston, Mass.)	L	70-77
NCAA	South Florida	Temple (Midwest Region Second Round, Nashville, Tenn.)	W	58-44
		Ohio (Midwest Region Third Round, Nashville, Tenn.)	L	56-62
NCAA	West Virginia	Gonzaga (East Region Second Round, Pittsburgh, Pa.)	L	54-77
Final 16	: Cincinnati, Loui	isville, Marquette, Syracuse; Final 8: Louisville, Syracuse; Final 4: Lou	isville	





2010-11

NCAA Re	ecord: 13-10			
NCAA	Cincinnati	Missouri (West Region Second Round, Washington, D.C.)	W	76-63
		Connecticut (West Region Third Round, Washington, D.C.)	L	58-69
NCAA	Connecticut	Bucknell (West Region Second Round, Washington, D.C.)	W	81-52
		Cincinnati (West Region Third Round, Washington, D.C.)	W	69-58
		San Diego State (West Region Semifinal, Anaheim, Calif.)	W	74-67
		Arizona (West Region Final, Anaheim, Calif.)	W	65-63
		Kentucky (Final Four, National Semifinal, Houston, Texas)	W	56-55
		Butler (Final Four, National Final, Houston, Texas)	W	53-41
NCAA	Georgetown	VCU (Southwest Region Second Round, Chicago, III.)	L	56-74
NCAA	Louisville	Morehead State (Southwest Region Second Round, Denver, Colo.)	L	61-62
NCAA	Marquette	Xavier (East Region Second Round, Cleveland, Ohio)	W	66-55
		Syracuse (East Region Third Round, Cleveland, Ohio)	W	66-62
		North Carolina (East Region Semifinal, Newark, N.J.)	L	63-81
NCAA	Notre Dame	Akron (Southwest Region Second Round, Chicago, III.)	W	69-56
		Florida State (Southwest Region Third Round, Chicago, III.)	L	57-71
NCAA	Pittsburgh	UNC Asheville (Southeast Region Second Round, Washington, D.C.)	W	74-51
		Butler (Southeast Region Third Round, Washington, D.C.)	L	70-71
NCAA	St. John's	Gonzaga (Southeast Region Second Round, Denver, Colo.)	L	71-86
NCAA	Syracuse	Indiana State (East Region Second Round, Cleveland, Ohio)	W	77-60
		Marquette (East Region Third Round, Cleveland, Ohio)	L	62-66
NCAA	Villanova	George Mason (East Region Second Round, Cleveland, Ohio)	L	57-61
NCAA	West Virginia	Clemson (East Region Second Round, Tampa, Fla.)	W	84-76
		Kentucky (East Region Third Round, Tampa, Fla.)	L	63-71



Final 16: Connecticut, Marquette; Final 8: Connecticut; Final 4: Connecticut; Champion: Connecticut





2009-10

NCAA Re	ecord: 8-8; NIT F	Record: 1-5					
NIT	Connecticut	Northeastern (First Round, Storrs, Conn.)	W	59-57			
		Virginia Tech (Second Round, Blacksburg, Va.)	L	63-65			
	Cincinnati	Dayton (First Round, Cincinnati, Ohio)	L	66-81			
NCAA	Georgetown	Ohio (Midwest Region First Round, Providence, R.I.)	L	83-97			
NCAA	Louisville	California (South Region First Round, Jacksonville, Fla.)	L	62-77			
NCAA	Marquette	Washington (East Region, San Jose, Calif.)	L	78-80			
NCAA	Notre Dame	Old Dominion (South Region First Round, New Orleans, La.)	L	50-51			
NCAA	Pittsburgh	Oakland (West Region First Round, Milwaukee, Wis.)	W	89-66			
		Xavier (West Region Second Round, Milwaukee, Wis.)	L	68-71			
NIT	St. John's	Memphis (First Round, Memphis, Tenn.)	L	71-73			
NIT	Seton Hall	Texas Tech (First Round, Newark, N.J.)	L	69-87			
NIT	USF	North Carolina State (First Round, Tampa, Fla.)	L	57-58			
NCAA	Syracuse	Vermont (West Region First Round, Buffalo, N.Y.)	W	79-56			
		Gonzaga (West Region Second Round, Buffalo, N.Y.)	W	87-65			
		Butler (West Region Semifinal, Salt Lake City, Utah)	L	59-63			
NCAA	Villanova	Robert Morris (South Region First Round, Providence, R.I.)	W	73-70 OT			
		Saint Mary's (South Region Second Round, Providence, R.I.)	L	68-75			
NCAA	West Virginia	Morgan State (East Region First Round, Buffalo, N.Y.)	W	77-50			
		Missouri (East Region Second Round, Buffalo, N.Y.)	W	68-59			
		Washington (East Region Semifinal, Syracuse, N.Y.)	W	69-56			
		Kentucky (East Region Final, Syracuse, N.Y.)	W	73-66			
		Duke (Final Four, National Semifinal, Indianapolis, Ind.)	L	57-78			
Final 16	Final 16: Syracuse, West Virginia; Final 8: West Virginia; Final 4: West Virginia						

2008-09


NCAA Re	ecord: 17-7; NIT	Record: 3-3; CBI Record: 0-1		
NCAA	Connecticut	Chattanooga (West Region First Round, Philadelphia, Pa.)	W	103-47
		Texas A&M (West Region Second Round, Philadelphia, Pa.)	W	92-66
		Purdue (West Region Semifinal, Glendale, Ariz.)	W	72-60
		Missouri (West Region Final, Glendale, Ariz.)	W	82-75
		Michigan State (Final Four, National Semifinal, Detroit, Mich.)	L	73-82
NIT	Georgetown	Baylor (First Round, Waco, Texas)	L	72-74
NCAA	Louisville	Morehead State (Midwest Region First Round, Dayton, Ohio)	W	74-54
		Siena (Midwest Region Second Round, Dayton, Ohio)	W	79-72
		Arizona (Midwest Region Semifinal, Indianapolis, Ind.)	W	103-64
		Michigan State (Midwest Region Final, Indianapolis, Ind.)	L	52-64
NCAA	Marquette	Utah State (West Region First Round, Boise, Idaho)	W	58-57
		Missouri (West Region Second Round, Boise Idaho)	L	79-83
NIT	Notre Dame	UAB (First Round, Notre Dame, Ind.)	W	70-64
		New Mexico (Second Round, Notre Dame, Ind.)	W	70-68
		Kentucky (Third Round, Notre Dame, Ind.)	W	77-67
		Penn State (Semifinal, New York, N.Y.)	L	59-67
NCAA	Pittsburgh	East Tennessee State (East Region First Round, Dayton, Ohio)	W	71-62
		Oklahoma State (East Region Second Round, Dayton, Ohio)	W	84-76
		Xavier (East Region Semifinal, Boston, Mass.)	W	60-55
		Villanova (East Region Final, Boston, Mass.)	L	76-78
NIT	Providence	Miami (Fla.) (First Round, Providence, R.I.)	L	66-78
CBI	St. John's	Richmond (First Round, Richmond, Va.)	L	65-79
NCAA	Syracuse	Stephen F. Austin (South Region First Round, Miami, Fla.)	W	59-44
		Arizona State (South Region Second Round, Miami, Fla.)	W	78-67
		Oklahoma (South Region Semifinal, Memphis, Tenn.)	L	71-84
NCAA	Villanova	American (East Region First Round, Philadelphia, Pa.)	W	80-67
		UCLA (East Region Second Round, Philadelphia, Pa.)	W	88-69
		Duke (East Region Semifinal, Boston, Mass.)	W	77-54
		Pittsburgh (East Region Final, Boston, Mass.)	W	78-76
		North Carolina (Final Four, National Semifinal, Detroit, Mich.)	L	69-83
NCAA	West Virginia	Dayton (Midwest Region First Round, Minneapolis, Minn.)	L	60-68
		B		



Final 16: Connecticut, Louisville, Pittsburgh, Syracuse, Villanova; Final 8: Connecticut, Louisville, Pittsburgh, Villanova; Final 4: Connecticut, Villanova

2007-08

NCAA Re	ecord: 11-8; NIT	Record: 2-1; CBI Record: 0-1		
CBI	Cincinnati	Bradley (First Round, Peoria, III.)	L	67-70
NCAA	Connecticut	San Diego (West Region First Round, Tampa, Fla.)	L	69-70 OT
NCAA	Georgetown	UMBC (Midwest Region First Round, Raleigh, N.C.	W	66-47
		Davidson (Midwest Region Second Round, Raleigh, N.C.)	L	70-74
NCAA	Louisville	Boise State (East Region First Round, Birmingham, Ala.)	W	79-69
		Oklahoma (East Region Second Round, Birmingham, Ala.)	W	78-48
		Tennessee (East Region Semifinal, Charlotte, N.C.)	W	79-60
		North Carolina (East Region Final, Charlotte, N.C.)	L	73-83
NCAA	Marquette	Kentucky (South Region First Round, Anaheim, Calif.)	W	74-66
		Stanford (South Region Second Round, Anaheim, Calif.)	L	81-82 OT
NCAA	Notre Dame	George Mason (East Region First Round, Denver, Colo.)	W	68-50
		Washington State (East Region Second Round, Denver, Colo.)	L	41-61
NCAA	Pittsburgh	Oral Roberts (South Region First Round, Denver, Colo.)	W	82-63
		Michigan State (South Region Second Round, Denver, Colo.)	L	54-65
NIT	Syracuse	Robert Morris (First Round, Syracuse, N.Y.)	W	87-81
		Maryland (Second Round, Syracuse, N.Y.)	W	88-72
		Massachusetts (Quarterfinal, Syracuse, N.Y.)	L	77-81
NCAA	Villanova	Clemson (Midwest Region First Round, Tampa, Fla.)	W	75-69
		Siena (Midwest Region Second Round, Tampa, Fla.)	W	84-72
		Kansas (Midwest Region Semifinal, Detroit, Mich.)	L	57-72
NCAA	West Virginia	Arizona (West Region First Round, Washington, D.C.)	W	75-65
		Duke (West Region Second Round, Washington, D.C.)	W	73-67
		Xavier (West Region Semifinal, Phoenix, Ariz.)	L	75-79 OT




Final 16: Louisville, Villanova, West Virginia; Final 8: Louisville

2006-07

NCAA	Record:	7-6;	NIT	Record:	9-3
------	---------	------	-----	---------	-----

NCAA K	ecoru: /-0; mii	Record: 9-3		
NIT	DePaul	Hofstra (West Regon, First Round, Chicago, III.)	W	83-71
		Kansas State (West Region, Second Round, Manhattan, Kan.)	W	70-65
		Air Force (Quarterfinal Round, USAFA, Colo.)	L	51-52
NCAA	Georgetown	Belmont (East Region First Round, Winston-Salem, N.C.)	W	80-55
		Boston College (East Region Second Round, Winston-Salem, N.C.)	W	62-55
		Vanderbilt (East Region Semifinal, East Rutherford, N.J.)	W	66-65
		North Carolina (East Regional, Regoinal Final, East Rutherford, N.J.	W	96-84 OT
		Ohio State (Final Four, National Semifinal, Atlanta, Ga.)	L	60-67
NCAA	Louisville	Stanford (South Region First Round, Lexington, Ky.)	W	78-58
		Texas A&M (South Region Second Round, Lexington, Ky.)	L	69-72
NCAA	Marquette	Michigan State (East Region First Round, Winston-Salem, N.C.)	L	49-61
NCAA	Notre Dame	Winthrop (Midwest Region First Round, Spokane, Wash.)	L	64-74
NCAA	Pittsburgh	Wright State (West Region First Round, Buffalo, N.Y.)	W	79-58
		Virginia Commonwealth (West Region Second Round, Buffalo, N.Y.)	W	84-79 OT
		UCLA (West Region Semifinal, San Jose, Calif.)	L	55-64
NIT	Providence	Bradley (North Region, First Round, Peoria, III.)	L	78-90 OT
NIT	Syracuse	South Alabama (South Region, First Round, Syracuse, N.Y.)	W	79-73
		San Diego State (South Region, Second Round, Syracuse, N.Y.)	W	80-64
		Clemson (Quarterfinal Round, Clemson, S.C.)	L	70-74
NCAA	Villanova	Kentucky (West Region First Round, Chicago, III.)	L	58-67
NIT	West Virginia	Delaware State (East Region, First Round, Morgantown, W.Va.)	W	74-50
		Massachusetts (East Region, Second Round, Morgantown, W.Va.)	W	90-77
		North Carolina State (Quarterfinal, Morgantown, W.Va.)	W	71-66
		Mississippi State (Semifinal, New York, N.Y.)	W	63-62
		Clemson (Final, New York, N.Y.)	W	78-73



Final 16: Georgetown, Pittsburgh; Final 8: Georgetown; Final 4: Georgetown






2005-06

6003-				
NCAA Re	cord: 11-8; NIT	Record: 7-4		
NIT	Cincinnati	Charlotte (First Round, Cincinnati, Ohio)	W	86-80
		Minnesota (Second Round, Cincinnati, Ohio)	W	76-62
		South Carolina (Quarterfinal, Cincinnati, Ohio)	L	62-65
NCAA	Connecticut	Albany (Washington D.C. Region First Round, Philadelphia, Pa.)	W	72-59
		Kentucky (Washington D.C. Region Second Round, Philadelphia, Pa.)	W	87-83
		Washington (Washington D.C. Region Semifinal, Washington D.C.)	W	98-92 OT
		George Mason (Washington D.C. Region Final, Washington D.C.)	L	84-86 OT
NCAA	Georgetown	Northern Iowa (Minneapolis Region First Round, Philadelphia, Pa.)	W	54-49
		Ohio State (Minneapolis Region Second Round, Philadelphia, Pa.)	W	70-52
		Florida (Minneapolis Region Semifinal, Minneapolis, Minn.)	L	53-57
NIT	Louisville	Delaware State (First Round, Louisville, Ky.)	W	71-54
		Clemson (Second Round, Louisville, Ky.)	W	74-68
		Missouri State (Quarterfinal, Louisville, Ky.)	W	74-56
		South Carolina (Semifinal, New York, N.Y.)	L	63-78
NCAA	Marquette	Alabama (Oakland Region First Round, San Diego, Calif.)	L	85-90
NIT	Notre Dame	Vanderbilt (First Round, Notre Dame, Ind.)	W	79-69
		Michigan (Second Round, Ann Arbor, Mich.)	L	84-87 OT
NCAA	Pittsburgh	Kent State (Oakland Region First Round, Auburn Hills, Mich.)	W	79-64
		Bradley (Oakland Region Second Round, Auburn Hills, Mich.)	L	66-72
NIT	Rutgers	Penn State (Opening Round, University Park, Pa.)	W	76-71
		St. Joseph's (First Round, Philadelphia, Pa.)	L	62-71
NCAA	Seton Hall	Wichita State (Washington D.C. Region First Round, Greensboro, N.C.)	L	66-86
NCAA	Syracuse	Texas A&M (Atlanta Region First Round, Jacksonville, Fla.)	L	58-66
NCAA	Villanova	Monmouth (Minneapolis Region First Round, Philadelphia, Pa.)	W	58-45
		Arizona (Minneapolis Region Second Round, Philadelphia, Pa.)	W	82-78
		Boston College (Minneapolis Region Semifinal, Minneapolis, Minn.)	W	60-59 OT
		Florida (Minneapolis Region Final, Minneapolis, Minn.)	L	62-75
NCAA	West Virginia	Southern Illinois (Atlanta Region First Round, Auburn Hills, Mich.)	W	64-46
		NW State (Atlanta Region Second Round, Auburn Hills, Mich.)	W	67-54
		Texas (Atlanta Region Semifinal, Atlanta, Ga.)	L	71-74





2004-05

NCAA Re	NCAA Record: 7-6; NIT Record: 2-2						
NCAA	Boston College	Pennsylvania (Chicago Region, First Round, Cleveland, Ohio)	W	85-65			
		Wisconsin-Milw. (Chicago Region, Second Round, Cleveland, Ohio)	L	75-83			
NCAA	Connecticut	Central Florida (Syracuse Region, First Round, Worcester, Mass.)	W	77-71			
		NC State (Syracuse Region, First Round, Worcester, Mass.)	L	62-65			
NIT	Georgetown	Boston University (First Round, Washington, D.C.)	W	64-34			
		Cal-State Fullerton (Second Round, Washington, D.C.)	W	74-57			
		South Carolina (Quarterfinal, Columbia, S.C.)	L	66-69			
NIT	Notre Dame	Holy Cross (First Round, Notre Dame, Ind.)	L	73-78			
NCAA	Pittsburgh	Pacific (Albuquerque Region First Round, Boise, Idaho)	L	71-79			
NCAA	Syracuse	Vermont (Austin Region, First Round, Worcester, Mass.)	L	57-60			
NCAA	Villanova	New Mexico (Syracuse Region, First Round, Nashville, Tenn.)	W	55-47			
		Florida (Syracuse Region, Second Round, Nashville, Tenn.)	W	76-65			
		North Carolina (Syracuse Region, Regional Semifinal, Syracuse, N.Y.)	L	66-67			
NCAA	West Virginia	Creighton (Albuquerque Region, First Round, Cleveland, Ohio)	W	63-61			
		Wake Forest (Albuquerque Region, Second Round, Cleveland, Ohio)	W	111-105 OT			
		Texas Tech (Albuquerque Region, Regional Semifinal, Albuquerque, N.	M.) W	65-60			
		Louisville (Albuquerque Region, Regional Final, Albuquerque, N.M.)	L	85-93 OT			

Final 16: Villanova; Final 8: West Virginia

2003-04

2003-	UZ							
NCAA Re	NCAA Record: 12-5; NIT Record: 10-4 (including two games between BIG EAST teams)							
NCAA	Boston College	Utah (St. Louis Region 1st Round, Milwaukee, Wis.)	W,	58-51				
		Georgia Tech (St. Louis Region 2nd Round, Milwaukee, Wis.)	L,	54-57				
NCAA	Connecticut	Vermont (Phoenix Region 1st Round, Buffalo, N.Y.)	W,	70-53				
		DePaul (Phoenix Region 2nd Round, Buffalo, N.Y.)	W,	72-55				
		Vanderbilt (Phoenix Region Semifinal, Phoenix, Ariz.)	W,	73-53				
		Alabama (Phoenix Region Final, Phoenix, Ariz.)	W.	87-71				
		Duke (Final Four, San Antonio, Texas)	W,	79-78				
		Georgia Tech (Final Four, San Antonio, Texas)	W.	82-73 1st				
NIT	Notre Dame	Purdue (1st Round, Notre Dame, Ind.)	W,	71-59				
		Saint Louis (2nd Round, Ft. Wayne, Ind.)	W,	77-66				
		Oregon (Quarterfinals, Notre Dame, Ind.)	Ĺ,	61-65				
NCAA	Pittsburgh	UCF (East Rutherford Region 1st Round, Milwaukee, Wis.)	W,	53-44				
	Ü	Wisconsin (East Rutherford Region 2nd Round, Milwaukee, Wis.)	W,	59-55				
		Oklahoma State (East Rutherford Region Semifinal, E. Rutherford, N.J.)	L,	51-63				
NCAA	Providence	Pacific (St. Louis Region 1st Round, Kansas City, Mo.)	L,	58-66				
NIT	Rutgers	Temple (1st Round, Piscataway, N.J.)	W,	76-71				
	J	West Virginia (2nd Round, Piscataway, N.J.)	W,	67-64				
		Villanova (Quarterfinals, Piscataway, N.J.)	W,	72-60				
		Iowa State (Semifinals, MSG, New York, N.Y.)	W,	84-81 OT				
		Michigan (Championships, MSG, New York, N.Y.)	L,	55-62 2nd				
NCAA	Seton Hall	Arizona (Atlanta Region 1st Round, Raleigh, N.C.)	W,	80-76				
		Duke (Atlanta Region 2nd Round, Raleigh, N.C.)	L,	62-90				
NCAA	Syracuse	BYU (Phoenix Region 1st Round, Denver, Colo.)	W,	80-75				
		Maryland (Phoenix Region 2nd Round, Denver, Colo.)	W,	72-70				
		Alabama (Phoenix Region Semifinal, Phoenix, Ariz.)	L,	71-80				
NIT	Villanova	Drexel (1st Round, Villanova, Pa.)	L,	70-85				
		Virginia (2nd Round, Villanova, Pa.)	W,	72-63				
		Rutgers (Quarterfinals, Piscataway, N.J.)	L,	60-72				
NIT	West Virginia	Kent State (Opening Round, Kent, Ohio)	W,	65-54				
		Rhode Island (1st Round, Morgantown, W.Va.)	W,	79-72				
		Rutgers (2nd Round, Piscataway, N.J.)	L,	64-67				
Final 16: Connecticut, Pittsburgh, Syracuse; Final 8: Connecticut; Final 4: Connecticut; Champion: Connecticut								




2002-03

NCAA Record: 12-3; NIT Record: 12-5 (including two games between BIG EAST teams)						
NIT	Boston College	Fairfield (Opening Round, Bridgeport, Conn.)	W	90-78		
		Temple (1st Round, Philadelphia, Pa.)	L	62-75		
NCAA	Connecticut	BYU (South Region 1st Round, Spokane, Wash.)	W	58-53		
		Stanford (South Region 2nd Round, Spokane, Wash.)	W	85-74		
		Texas (South Region Semifinal, San Antonio, Texas)	L	78-82		
NIT	Georgetown	Tennessee (1st Round, Knoxville, Tenn.)	W	70-60		
		Providence (2nd Round, Providence, R.I.)	W	67-58		
		North Carolina (Quarterfinals, Chapel Hill, N.C.)	W	79-74		
		Minnesota (Semifinals, MSG, New York, N.Y.)	W	88-7		
		St. John's (Championship, MSG, New York, N.Y.)	L	67-70 2nd		
NCAA	Notre Dame	UW-Milwaukee (West Region 1st Round, Indianapolis, Ind.)	W	70-69		
		Illinois (West Region 2nd Round, Indianapolis, Ind.)	W	68-60		
		Arizona (West Region Semifinal, Anaheim, Calif.)	L	71-88		
NCAA	Pittsburgh	Wagner (Midwest Region 1st Round, Boston, Mass.)	W	87-61		
		Indiana (Midwest Region 2nd Round, Boston, Mass.)	W	74-52		
		Marquette (Midwest Region Semifinal, Minneapolis, Minn.)	L	74-77		
NIT	Providence	Richmond (Opening Round, Richmond, Va.)	W	67-49		
		College of Charleston (1st Round, Providence, R.I.)	W	69-64		
		Georgetown (2nd Round, Providence, R.I.)	L	58-67		
NIT	St. John's	Boston University (1st Round, Jamaica, N.Y.)	W	62-57		
		Virginia (2nd Round, Jamaica, N.Y.)	W	73-63		
		UAB (Quarterfinals, Jamaica, N.Y.)	W	79-71		
		Texas Tech (Semifinals, MSG, New York, N.Y.)	W	64-63		
		Georgetown (Championship, MSG, New York, N.Y.)	W	70-67 1st		
NIT	Seton Hall	Rhode Island (1st Round, Kingston, R.I.)	L	60-61		
NCAA	Syracuse	Manhattan (East Region 1st Round, Boston, Mass.)	W	76-65		
		Oklahoma State (East Region 2nd Round, Boston, Mass.)	W	68-56		
		Auburn (East Region Semifinal, Albany, N.Y.)	W	79-78		
		Oklahoma (East Region Final, Albany, N.Y.)	W	63-47		
		Texas (Final Four, New Orleans, La.)	W	95-84		
		Kansas (Final Four, New Orleans, La.)	W	81-78 1st		
NIT	Villanova	Siena (Opening Round, Albany, N.Y.)	L	59-74		
Final 16	Final 16: Connecticut, Notre Dame, Pittsburgh, Syracuse; Final 8: Syracuse; Final 4: Syracuse; Champion: Syracuse					







2001-02

NCAA	Boston College	Texas (Midwest Region 1st Round, Dallas, Texas)	L	57-70
NCAA	Connecticut	Hampton (East Region 1st Round, Washington, D.C.)	W	78-67
		NC State (East Region 2nd Round, Washington, D.C.)	W	77-74
		Southern Illinois (East Region Semifinal, Syracuse, N.Y.)	W	71-59
		Maryland (East Region Final, Syracuse, N.Y.)	L	82-90
NCAA	Miami	Missouri (West Region 1st Round, Albuquerque, N.M.)	L	80-93
NCAA	Notre Dame	Charlotte (South Region 1st Round, Greenville, S.C.)	W	82-63
		Duke (South Region 2nd Round, Greenville, S.C.)	L	77-84
NCAA	Pittsburgh	Central Connecticut (South Region 1st Round, Pittsburgh, Pa.)	W	71-54
		California (South Region 2nd Round, Pittsburgh, Pa.)	W	63-50
		Kent State (South Region Semifinal, Lexington, Ky.)	L	73-78 OT
NIT	Rutgers	Yale (1st Round, Piscataway, N.J.)	L	65-67
NCAA	St. John's	Wisconsin (East Region 1st Round, Washington, D.C.)	L	70-80
NIT	Syracuse	St. Bonaventure(1st Round, Syracuse, N.Y.)	W	76-66
		Butler (2nd Round, Syracuse, N.Y.)	W	66-65 OT
		Richmond (3rd Round, Richmond, Va.)	W	62-46
		South Carolina (Semifinals, MSG, New York, N.Y.)	L	59-66
		Temple (Consolation, MSG, New York, N.Y.)	L	54-65
NIT	Villanova	Manhattan (1st Round, Villanova, Pa.)	W	84-69
		Louisiana Tech (2nd Round, Villanova, Pa.)	W	67-64
		Temple (3rd Round, Philadelphia, Pa.)	L	57-63


Final 16: Pittsburgh; Final 8: Connecticut

2000-01

Final 16: Georgetown

NCAA Record: 5-5; NIT Record: 2-6

NCAA	Boston College	Southern Utah (East Region 1st Round, Uniondale, NY.)	W	68-65
		USC (East Region 2nd Round, Uniondale, N.Y.)	L	71-74
NIT	Connecticut	South Carolina (1st Round, Storrs, Conn.)	W	72-65
		Detroit (2nd Round, Storrs, Conn.)	L	61-67
NCAA	Georgetown	Arkansas (West Region 1st Round, Boise, Idaho)	W	63-61
		Hampton (West Region 2nd Round, Boise, Idaho)	W	76-57
		Maryland (West Region Semifinal, Anaheim, Calif.)	L	66-76
NIT	Miami	Auburn (1st Round, Auburn, Ala.)	L	58-60
NCAA	Notre Dame	Xavier (Midwest Region 1st Round, Kansas City, Mo.)	W	83-71
		Mississippi (Midwest Region 2nd Round, Kansas City, Mo.)	L	56-59
NIT	Pittsburgh	St. Bonaventure (1st Round, Pittsburgh, Pa.)	W	84-75
		Mississippi State (2nd Round, Pittsburgh, Pa.)	L	61-66
NCAA	Providence	Penn State (South Region 1st Round, New Orleans, La.)	L	59-69
NIT	Seton Hall	Alabama (1st Round, Tuscaloosa, Ala.)	L	79-85
NCAA	Syracuse	Hawaii (Midwest Region 1st Round, Dayton, Ohio)	W	79-69
		Kansas (Midwest Region 2nd Round, Dayton, Ohio)	L	58-87
NIT	Villanova	Minnesota (1st Round, Minneapolis, Minn.)	L	78-87
NIT	West Virginia	Richmond (1st Round, Richmond, Va.)	L	56-79
	NIT NCAA NIT NCAA NIT NCAA NIT NCAA NIT NCAA	NIT Connecticut NCAA Georgetown NIT Miami NCAA Notre Dame NIT Pittsburgh NCAA Providence NIT Seton Hall NCAA Syracuse NIT Villanova	USC (East Region 2nd Round, Uniondale, N.Y.) NIT Connecticut South Carolina (1st Round, Storrs, Conn.) Detroit (2nd Round, Storrs, Conn.) NCAA Georgetown Arkansas (West Region 1st Round, Boise, Idaho) Hampton (West Region 2nd Round, Boise, Idaho) Maryland (West Region Semifinal, Anaheim, Calif.) NIT Miami Auburn (1st Round, Auburn, Ala.) NCAA Notre Dame Xavier (Midwest Region 1st Round, Kansas City, Mo.) Mississippi (Midwest Region 2nd Round, Kansas City, Mo.) NIT Pittsburgh St. Bonaventure (1st Round, Pittsburgh, Pa.) Mississippi State (2nd Round, Pittsburgh, Pa.) NCAA Providence Penn State (South Region 1st Round, New Orleans, La.) NIT Seton Hall Alabama (1st Round, Tuscaloosa, Ala.) NCAA Syracuse Hawaii (Midwest Region 1st Round, Dayton, Ohio) Kansas (Midwest Region 2nd Round, Dayton, Ohio) NIT Villanova Minnesota (1st Round, Minneapolis, Minn.)	USC (East Region 2nd Round, Uniondale, N.Y.) NIT Connecticut South Carolina (1st Round, Storrs, Conn.) NCAA Georgetown Arkansas (West Region 1st Round, Boise, Idaho) Maryland (West Region 2nd Round, Boise, Idaho) Maryland (West Region Semifinal, Anaheim, Calif.) NIT Miami Auburn (1st Round, Auburn, Ala.) NCAA Notre Dame Xavier (Midwest Region 1st Round, Kansas City, Mo.) Mississippi (Midwest Region 2nd Round, Kansas City, Mo.) Mississippi St. Bonaventure (1st Round, Pittsburgh, Pa.) Mississippi State (2nd Round, Pittsburgh, Pa.) NCAA Providence Penn State (South Region 1st Round, New Orleans, La.) NCAA Syracuse Hawaii (Midwest Region 1st Round, Dayton, Ohio) Kansas (Midwest Region 2nd Round, Dayton, Ohio) Kansas (Midwest Region 2nd Round, Dayton, Ohio) Kansas (Midwest Region 2nd Round, Dayton, Ohio) L NIT Villanova Minnesota (1st Round, Minneapolis, Minn.)



1999-2000

NCAA R	Record: 8-5; NIT	Record: 6-4		
NCAA	Connecticut	Utah State (South Region 1st Round, Birmingham, Ala.)	W	75-67
		Tennessee (South Region 2nd round, Birmingham, Ala.)	L	51-65
NIT	Georgetown	Virginia (1st Round, Charlottesville, Va.)	W	115-111 30T
		California (2nd Round, Berkeley, Calif.)	L	49-60
NCAA	Miami	Arkansas (South Region 1st Round, Nashville, Tenn.)	W	75-71
		Ohio State (South Region 2nd Round, Nashville, Tenn.)	W	75-62
		Tulsa (South Region Semifinal, Austin, Texas)	L	71-80
NIT	Notre Dame	Michigan (1st Round, Notre Dame, Ind.)	W	75-65
		Xavier (2nd Round, Notre Dame, Ind.)	W	76-64
		BYU (3rd Round, Notre Dame, Ind.)	W	64-52
		Penn State (Semifinals, MSG, New York, N.Y.)	W	73-52
		Wake Forest (Championship, MSG, New York, N.Y.)	L	61-71
NIT	Rutgers	Kent State (1st Round, Kent, Ohio)	L	62-73
NCAA	St. John's	Northern Arizona (West Region 1st Round, Tucson, Ariz.)	W	61-56
		Gonzaga (West Region 2nd Round, Tucson, Ariz.)	L	76-82
NCAA	Seton Hall	Oregon (East Region 1st Round, Buffalo, N.Y.)	W	72-71 OT
		Temple (East Region 2nd Round, Buffalo, N.Y.)	W	67-65 OT
		Oklahoma State (East Region Semifinal, Syracuse, N.Y.)	L	66-68
NCAA	Syracuse	Samford (Midwest Region 1st Round, Cleveland, Ohio)	W	79-65
		Kentucky (Midwest Region 2nd Round, Cleveland, Ohio)	W	52-50
		Mich. State (Midwest Region Semifinal, Auburn Hills, Mich.)	L	58-75
NIT	Villanova	Delaware (1st Round, Villanova, Pa.)	W	72-63
		Kent State (2nd Round, Villanova, Pa.)	L	67-81
Final 10	· M:: C-+	Hall Company		




Final 16: Miami, Seton Hall, Syracuse

1998-99

NCAA	Record:	10 4.	NIT	Docord.	1 /
NUAA	Record:	107-4:	INII	Record:	1-4

NCAA	Connecticut	Texas-San Antonio (West Region 1st Round, Denver, Colo.)	W	91-66
		New Mexico (West Region 2nd Round, Denver, Colo.)	W	78-56
		Iowa (West Region Semifinal, Phoenix, Ariz.)	W	76-68
		Gonzaga (West Region Final, Phoenix, Ariz.)	W	67-62
		Ohio State (Final Four, St. Petersburg, Fla.)	W	64-58
		Duke (Final Four, St. Petersburg, Fla.)	W	77-74
1st				
NIT	Georgetown	Princeton (1st Round, Princeton, N.J.)	L	47-54
NCAA	Miami	Lafayette (East Region 1st Round, Boston, Mass.)	W	75-54
		Purdue (East Region 2nd Round, Boston, Mass.)	L	63-73
NIT	Providence	NC State (1st Round, Raleigh, N.C.)	L	86-92
NIT	Rutgers	Hofstra (1st Round, Piscataway, N.J.)	W	58-45
		Clemson (2nd Round, Piscataway, N.J.)	L	68-78
NCAA	St. John's	Samford (South Region 1st Round, Orlando, Fla.)	W	69-43
		Indiana (South Region 2nd Round, Orlando, Fla.)	W	86-61
		Maryland (South Region Semifinal, Knoxville, Tenn.)	W	76-62
		Ohio State (South Region Final, Knoxvillle, Tenn.)	L	74-77
NIT	Seton Hall	Old Dominion (1st Round, Norfolk, Va.)	L	56-75
NCAA	Syracuse	Oklahoma St. (South Region 1st Round, Indianapolis, Ind.)	L	61-69
NCAA	Villanova	Mississippi (Midwest Region 1st Round, Milwaukee, Wis.)	L	70-72
Final 16:	Connecticut, St	. John's; Final 8: Connecticut, St. John's; Final 4: Connecticut; Champio	n: Conne	ecticut



Jason Lawson, Villanova

1997-98

NCAA Record: 7-5: NIT Record: 1-2

NCAA RE	ecora: /-5; NII H	Record: 1-2		
NCAA	Connecticut	Fairleigh Dickinson (East Region 1st Round, Washington, D.C.)	W	93-85
		Indiana (East Region 2nd Round, Washington, D.C.)	W	78-68
		Washington (East Region Semifinal, Greensboro, N.C.)	W	75-74
		North Carolina (East Region Final, Greensboro, N.C.)	L	64-75
NIT	Georgetown	Florida (1st round, Gainesville, Fla.)	W	71-69
		Georgia Tech (2nd Round, Atlanta, Ga.)	L	79-80 OT
NCAA	Miami	UCLA (South Region 1st Round, Atlanta, Ga.)	L	62-65
NCAA	St. John's	Detroit (Midwest Region 1st Round, Chicago, III.)	L	64-66
NIT	Seton Hall	Georgia Tech (1st Round, Atlanta, Ga.)	L	78-88
NCAA	Syracuse	Iona (South Region 1st Round, Lexington, Ky.)	W	63-61
		New Mexico (South Region 2nd Round, Lexington, Ky.)	W	56-46
		Duke (South Region Semifinal, St. Petersburg, Fla.)	L	67-80
NCAA	West Virginia	Temple (West Region 1st Round, Boise, Idaho)	W	82-52
		Cincinnati (West Region 2nd Round, Boise, Idaho)	W	75-74
		Utah (West Region Semifinal, Anaheim, Calif.)	L	62-65

Final 16: Connecticut, Syracuse, West Virginia; Final 8: Connecticut





1996-97

NCAA Re	NCAA Record: 5-4; NIT Record: 9-6					
NCAA	Boston College	Valparaiso (West Region 1st Round, Salt Lake City, Utah)	W	73-66		
		St. Joseph's (West Region 2nd Round, Salt Lake City, Utah)	L	77-81 OT		
NIT	Connecticut	Iona (1st round, Storrs, Conn.)	W	71-66		
		Bradley (2nd round, Storrs, Conn.)	W	63-47		
		Nebraska (Quarterfinals, Storrs, Conn.)	W	76-67		
		Florida State (Semifinals, MSG, New York, N.Y.)	L	65-71 OT		
		Arkansas (Consolation, MSG, New York, N.Y.)	W	74-64		
NCAA	Georgetown	Charlotte (West Region 1st Round, Tucson, Ariz.)	L	67-79		
NIT	Miami	Michigan (1st round, Ann Arbor, Mich.)	L	73-76		
NIT	Notre Dame	Oral Roberts (1st round, Notre Dame, Ind.)	W	74-58		
		Texas Christian (2nd round, Notre Dame, Ind.)	W	82-72		
		Michigan (Quarterfinals, Notre Dame, Ind.)	L	66-67		
NIT	Pittsburgh	New Orleans (1st round, Pittsburgh, Pa.)	W	82-63		
		Arkansas (2nd round, Fayetteville, Ark.)	L	71-76		
NCAA	Providence	Marquette (Southeast Region 1st Round, Charlotte, N.C.)	W	81-59		
		Duke (Southeast Region 2nd Round, Charlotte, N.C.)	W	98-87		
		Chattanooga (Southeast Region Semifinal, Birmingham, Ala.)	W	71-65		
		Arizona (Southeast Region Final, Birmingham, Ala.)	L	92-96 OT		
NIT	Syracuse	Florida State (1st round, Syracuse, N.Y.)	L	67-82		
NCAA	Villanova	Long Island (East Region 1st Round, Winston-Salem, N.C.)	W	101-91		
		California (East Region 2nd Round, Winston-Salem, N.C.)	L	68-75		
NIT	West Virginia	Bowling Green (1st round, Morgantown, W. Va.)	W	98-95		
		NC State (2nd round, Raleigh, N.C.)	W	76-73		
		Florida State (Quarterfinals, Morgantown, W. Va.)	L	71-76		

Final 16: Providence; Final 8: Providence

1995-96

NCAA Re	ICAA Record: 12-5; NIT Record: 1-1						
NCAA	Boston College	Indiana (Southeast Region 1st Round, Orlando, Fla.)	W	64-51			
		Georgia Tech (Southeast Region 2nd Round, Orlando, Fla.)	L	89-103			
NCAA	Connecticut	Colgate (Southeast Region 1st Round, Indianapolis, Ind.)	W	68-59			
		Eastern Michigan (Southeast Region 2nd Round, Indianapolis, Ind.)	W	95-81			
		Mississippi State (Southeast Region Semifinal, Lexington, Ky.)	L	55-60			
NCAA	Georgetown	Mississippi Valley State (East Region 1st Round, Richmond, Va.)	W	93-56			
		New Mexico (East Region 2nd Round, Richmond, Va.)	W	73-62			
		Texas Tech (East Region Semifinal, Atlanta, Ga.)	W	98-90			
		Massachusetts (East Region final, Atlanta, Ga.)	L	62-86			
NIT	Providence	Fairfield (1st round, New Haven, Conn.)	W	91-79			
		St. Joseph's (2nd round, Providence, R.I.)	L	62-82			
NCAA	Syracuse	Montana State (West Region 1st Round, Albuquerque, N.M.)	W	88-55			
		Drexel (West Region 2nd Round, Albuquerque, N.M.)	W	69-58			
		Georgia (West Region Semifinal, Denver, Colo.)	W	83-81 OT			
		Kansas (West Region final, Denver, Colo.)	W	60-57			
		Mississippi State (Final Four, East Rutherford, N.J.)	W	77-69			
		Kentucky (Final Four, East Rutherford, N.J.)	L	67-76 -2nd			
NCAA	Villanova	Portland (Midwest Region 1st Round, Milwaukee, Wis.)	W	92-58			
		Louisville (Midwest Region 2nd Round, Milwaukee, Wis.)	L	64-68			
Einal 10	C	mentaria Companya Final Companya Companya Final A Companya					

Final 16: Connecticut, Georgetown, Syracuse; Final 8: Georgetown, Syracuse; Final 4: Syracuse; Championship Game: Syracuse




1994-95 NCAA Record: 6-4; NIT Record: 1-4							
NCAA	Connecticut	Chattanooga (West Region 1st Round, Salt Lake City, Utah)	W	100-71			
		Cincinnati (West Region 2nd Round, Salt Lake City, Utah)	W	96-91			
		Maryland (West Region Semifinal, Oakland, Calif.)	W	99-89			
		UCLA (West Region Final, Oakland, Calif.)	L	96-102			
NCAA	Georgetown	Xavier (Southeast Region 1st Round, Tallahassee, Fla.)	W	68-63			
		Weber State (Southeast Region 2nd Round, Tallahassee, Fla.)	W	53-51			
		North Carolina (Southeast Region Semifinal, Birmingham, Ala.)	L	64-74			
NIT	Miami	Penn State (1st Round, State College, Pa.)	L	56-62			
NIT	Providence	College of Charleston (1st Round, Providence, R.I.)	W	72-67			
		Virginia Tech (2nd Round, Providence, R.I.)	L	78-91			
NIT	St. John's	South Florida (1st Round, Tampa, Fla.)	L	67-74			
NIT	Seton Hall	Canisius (1st Round, Buffalo, N.Y.)	L	71-83			
NCAA	Syracuse	Southern Illinois (Midwest Region 1st Round, Austin, Texas)	W	96-92			
		Arkansas (Midwest Region 2nd Round, Austin, Texas)	L	94-96 OT			
NCAA	Villanova	Old Dominion (East Region 1st Round, Albany, N.Y.)	L	81-89 30T			
Final 16:	Final 16: Georgetown, Connecticut; Final 8: Connecticut						



1993-94

NCAA Re	NCAA Record: 8-6; NIT Record: 5-0						
NCAA	Boston College	Washington State (East Region 1st Round, Landover, Md.)	W	67-64			
		North Carolina (East Region 2nd Round, Landover, Md.)	W	75-72			
		Indiana (East Region Semifinal, Miami, Fla.)	W	77-68			
		Florida (East Region Final, Miami, Fla.)	L	66-74			
NCAA	Connecticut	Rider (East Region 1st Round, Uniondale, N.Y.)	W	64-46			
		George Washington (East Region 2nd Round, Uniondale, N.Y.)	W	75-63			
		Florida (East Region Semifinal, Miami, Fla.)	L	60-69 OT			
NCAA	Georgetown	Illinois (Midwest Region 1st Round, Oklahoma City, Okla.)	W	84-77			
		Arkansas (Midwest Region 2nd Round, Oklahoma City, Okla.)	L	73-85			
NCAA	Providence	Alabama (Southeast Region 1st Round, Lexington, Ky.)	L	70-76			
NCAA	Seton Hall	Michigan State (Southeast Region 1st Round, St. Petersburg, Fla.)	L	77-84			
NCAA	Syracuse	Hawaii (West Region 1st Round, Ogden, Utah)	W	92-78			
		UW-Green Bay (West Region 2nd Round, Ogden, Utah)	W	64-59			
		Missouri (West Region Semifinal, Los Angeles, Calif.)	L	88-98 OT			
NIT	Villanova	Canisius (1st Round, Villanova, Pa.)	W	103-79			
		Duquesne (2nd Round, Pittsburgh, Pa.)	W	82-67			
		Xavier (3rd Round, Villanova, Pa.)	W	76-74			
		Siena (Semifinals, MSG, New York, N.Y.)	W	66-58			
	W	80-73 – 1st					
Final 16: Connecticut, Syracuse, Boston College; Final 8: Boston College							



1992-93

T326-	33			
NCAA R	ecord: 2-3; NIT R	ecord: 9-5 (including one game between BIG EAST teams)		
NIT	Boston College	Niagara (1st Round, Niagara, N.Y.)	W	87-83
		Rice (2nd Round, Chestnut Hill, Mass.)	W	101-68
		Providence (3rd Round, Chestnut Hill, Mass.)	L	58-75
NIT	Connecticut	Jackson State (1st Round, Storrs, Conn.)	L	88-90 OT
NIT	Georgetown	Arizona State (1st Round, Tempe, Ariz.)	W	78-68
		UTEP (2nd Round, Washington, D.C.)	W	71-44
		Miami, Ohio (3rd Round, Fairfax, Va.)	W	66-53
		UAB (Semifinals, MSG, New York, N.Y.)	W	45-41
		Minnesota (Championship, MSG, New York, N.Y.)	L	61-62
NCAA	Pittsburgh	Utah (Southeast Region 1st Round, Nashville, Tenn.)	L	65-86
NIT	Providence	James Madison (1st Round, Providence, R.I.)	W	73-61
		West Virginia (2nd Round, Providence, R.I.)	W	68-67
		Boston College (3rd Round, Chestnut Hill, Mass.)	W	75-58
		Minnesota (Semifinals, MSG, New York, N.Y.)	L	60-76
		UAB (Consolation, MSG, New York, N.Y.)	L	52-55
NCAA	St. John's	Texas Tech (East Region 1st Round, Winston-Salem, N.C.)	W	85-67
		Arkansas (East Region 2nd Round, Winston-Salem, N.C.)	L	74-80
NCAA	Seton Hall	Tennessee State (Southeast Region 1st Round, Orlando, Fla.)	W	81-59
		Western Kentucky (Southeast Region 2nd Round, Orlando, Fla.)	L	68-72

1991-92

NCAA	Record:	4-4;	NIT	Record:	2-3
------	---------	------	-----	---------	-----

NCAA Record: 4-4; NIT Record: 2-3							
Southern Illinois (1st Round, Chestnut Hill, Mass.)	W	78-69					
Rhode Island (2nd Round, Chestnut Hill, Mass.)	L	80-81 20T					
Nebraska (Southeast Region 1st Round, Cincinnati, Ohio)	W	86-65					
Ohio State (Southeast Region 2nd Round, Cincinnati, Ohio)	L	55-78					
South Florida (West Region 1st Round, Boise, Idaho)	W	75-60					
Florida State (West Region 2nd Round, Boise, Idaho)	L	68-78					
Penn State (1st Round, State College, Pa.)	W	67-65					
Florida (2nd Round, Pittsburgh, Pa.)	L	74-77					
Tulane (Southeast Region 1st Round, Atlanta, Ga.)	L	57-61					
La Salle (East Region 1st Round, Greensboro, N.C.)	W	78-76					
Missouri (East Region 2nd Round, Greensboro, N.C.)	W	88-71					
Duke (East Region Semifinal, Philadelphia, Pa.)	L	69-81					
Princeton (East Region 1st Round, Worcester, Mass.)	W	51-43					
Massachusetts (East Region 2nd Round, Worcester, Mass.)	L	71-77 OT					
Virginia (1st Round, Villanova, Pa.)	L	80-83					
	Southern Illinois (1st Round, Chestnut Hill, Mass.) Rhode Island (2nd Round, Chestnut Hill, Mass.) Nebraska (Southeast Region 1st Round, Cincinnati, Ohio) Ohio State (Southeast Region 2nd Round, Cincinnati, Ohio) South Florida (West Region 1st Round, Boise, Idaho) Florida State (West Region 2nd Round, Boise, Idaho) Penn State (1st Round, State College, Pa.) Florida (2nd Round, Pittsburgh, Pa.) Tulane (Southeast Region 1st Round, Atlanta, Ga.) La Salle (East Region 1st Round, Greensboro, N.C.) Missouri (East Region 2nd Round, Greensboro, N.C.) Duke (East Region Semifinal, Philadelphia, Pa.) Princeton (East Region 1st Round, Worcester, Mass.) Massachusetts (East Region 2nd Round, Worcester, Mass.)	Southern Illinois (1st Round, Chestnut Hill, Mass.) Rhode Island (2nd Round, Chestnut Hill, Mass.) Nebraska (Southeast Region 1st Round, Cincinnati, Ohio) Ohio State (Southeast Region 2nd Round, Cincinnati, Ohio) L South Florida (West Region 1st Round, Boise, Idaho) Florida State (West Region 2nd Round, Boise, Idaho) L Penn State (1st Round, State College, Pa.) W Florida (2nd Round, Pittsburgh, Pa.) L Tulane (Southeast Region 1st Round, Atlanta, Ga.) L a Salle (East Region 1st Round, Greensboro, N.C.) Wissouri (East Region 2nd Round, Greensboro, N.C.) W Duke (East Region Semifinal, Philadelphia, Pa.) L Princeton (East Region 1st Round, Worcester, Mass.) W Massachusetts (East Region 2nd Round, Worcester, Mass.)					







1990-91

NCAA Record: 11-7; NIT Record: 2-1							
NCAA	Connecticut	LSU (Midwest Region 1st Round, Minneapolis, Minn.)	W	79-62			
		Xavier (Midwest Region 2nd Round, Minneapolis, Minn.)	W	66-50			
		Duke (Midwest Region Semifinal, Pontiac, Mich.)	L	67-81			
NCAA	Georgetown	Vanderbilt (West Region 1st Round, Tucson, Ariz.)	W	70-60			
		UNLV (West Region 2nd Round, Tucson, Ariz.)	L	54-62			
NCAA	Pittsburgh	Georgia (Southeast Region 1st Round, Louisville, Ky.)	W	76-68 OT			
		Kansas (Southeast Region 2nd Round, Louisville, Ky.)	L	66-77			
NIT	Providence	James Madison (1st Round, Providence, R.I.)	W	98-93 20T			
		West Virginia (2nd Round, Providence, R.I.)	W	85-79			
		Oklahoma (3rd Round, Providence, R.I.)	L	74-83			
NCAA	St. John's	Northern Illinois (Midwest Region 1st Round, Dayton, Ohio)	W	75-68			
		Texas (Midwest Region 2nd Round, Dayton, Ohio)	W	84-76			
		Ohio State (Midwest Region Semifinal, Pontiac, Mich.)	W	91-74			
		Duke (Midwest Region Final, Pontiac, Mich.)	L	61-78			
NCAA	Seton Hall	Pepperdine (West Region 1st Round, Salt Lake City, Utah)	W	71-51			
		Creighton (West Region 2nd Round, Salt Lake City, Utah)	W	81-69			
		Arizona (West Region Semifinal, Seattle, Wash.)	W	81-77			
		UNLV (West Region Final, Seattle, Wash.)	L	65-77			
NCAA	Syracuse	Richmond (East Region 1st Round, College Park, Md.)	L	69-73			
NCAA	Villanova	Princeton (East Region 1st Round, Syracuse, N.Y.)	W	50-48			
		North Carolina (East Region 2nd Round, Syracuse, N.Y.)	L	69-84			
Final 16:	Final 16: Connecticut, St. John's, Seton Hall; Final 8: St. John's, Seton Hall						



NCAA Record: 7-6							
NCAA	Connecticut	Boston University (East Region 1st Round, Hartford, Conn.)	W	76-52			
		California (East Region 2nd Round, Hartford, Conn.)	W	74-54			
		Clemson (East Region Semifinal, East Rutherford, N.J.)	W	71-70			
		Duke (East Region Final, East Rutherford, N.J.)	L	78-79 OT			
NCAA	Georgetown	Texas Southern (Midwest Region 1st Round, Indianapolis, Ind.)	W	70-52			
		Xavier (Midwest Region 2nd Round, Indianapolis, Ind.)	L	71-74			
NCAA	Providence	Ohio State (West Region 1st Round, Salt Lake City, Utah)	L	83-84 OT			
NCAA	St. John's	Temple (East Region 1st Round, Atlanta, Ga.)	W	81-65			
		Duke (East Region 2nd Round, Atlanta, Ga.)	L	72-76			
NCAA	Syracuse	Coppin State (Southeast Region 1st Round, Richmond, Va.)	W	71-48			
		Virginia (Southeast Region 2nd Round, Richmond, Va.)	W	63-61			
		Minnesota (Southeast Region Semifinal, New Orleans, La.)	L	75-82			
NCAA	Villanova	LSU (Southeast Regional, Knoxville, Tenn.)	L	63-70			
Final 16:	Final 16: Connecticut, Syracuse: Final 8: Connecticut						



Mark Tillmon, Georgetown

1988-89 NCAA Record: 11-5; NIT Record: 9-2

NCAA F	Record: 11-0;	NII Record: 9-2		
NIT	Connecticu	t Charlotte (1st Round, Charlotte, N.C.)	W	67-62
		California (2nd Round, Hartford, Conn.)	W	73-72
		UAB (3rd Round, Storrs, Conn.)	L	79-85
NCAA	Georgetown	Princeton (East Region 1st Round, Providence, R.I.)	W	50-49
		Notre Dame (East Region 1st Round, Providence, R.I.)	W	81-74
		NC State (East Region Semifinal, East Rutherford, N.J.)	W	69-61
		Duke (East Region Final, East Rutherford, N.J.)	L	77-85
NCAA	Pittsburgh	Ball State (Midwest Region 1st Round, Indianapolis, Ind.)	L	64-68
NCAA	Providence	Virginia (Southeast Region 1st Round, Nashville, Tenn.)	L	97-100
NIT	St. John's	Mississippi (1st Round, Jamaica, N.Y.)	W	70-67
		Oklahoma State (2nd Round, Jamaica, N.Y.)	W	76-64
		Ohio State (3rd Round, Columbus, Ohio)	W	83-80 OT
		UAB (Semifinals, MSG, New York, N.Y.)	W	76-65
		Saint Louis (Championship, MSG, New York, N.Y.)	W	73-65
NCAA	Seton Hall	SW Missouri State (West Region 1st Round, Tucson, Ariz.)	W	60-51
		Evansville (West Region 2nd Round, Tucson, Ariz.)	W	87-73
		Indiana (West Region Semifinal, Denver, Colo.)	W	78-65
		UNLV (West Region Final, Denver, Colo.)	W	84-61
		Duke (Final Four, Seattle, Wash.)	W	95-78
		Michigan (Final Four, Seattle, Wash.)	L	80-79 OT 2nd
NCAA	Syracuse	Bucknell (Midwest Region 1st Round, Dallas, Texas)	W	104-81
		Colorado State (Midwest Region 2nd Round, Dallas, Texas)	W	65-50
		Missouri (Midwest Region Semifinal, Minneapolis, Minn.)	W	83-80
		Illinois (Midwest Region Final, Minneapolis, Minn.)	L	86-89
NIT	Villanova	St. Peter's (1st Round, Villanova, Pa.)	W	76-56
		Penn State (2nd Round, Villanova, Pa.)	W	76-67
		Michigan State (3rd Round, Villanova, Pa.)	L	63-70
Final 16	S. Georgetown	Seton Hall Syracuse: Final & Georgetown Seton Hall Syracuse: Final	4. Seton F	lall.

Final 16: Georgetown, Seton Hall, Syracuse; Final 8: Georgetown, Seton Hall, Syracuse; Final 4: Seton Hall; Championship Game: Seton Hall

1987-88

NCAA Re	ecord: 7-6 ; NIT I	Record: 8-2 (including one game between BIG EAST teams)		
NIT	Boston College	Siena (1st Round, Chestnut Hill, Mass.)	W	73-65
		Evansville (2nd Round, Evansville, Ind.)	W	86-81
		Middle Tennessee State (3rd Round, Murfreesboro, Tenn.)	W	78-69
		Connecticut (Semifinals, MSG, New York, N.Y.)	L	67-73
		Colorado State (Consolation, MSG, New York, N.Y.)	L	57-58
NIT	Connecticut	West Virginia (1st Round, Morgantown, W. Va.)	W	62-57
		Louisiana Tech (2nd Round, Hartford, Conn.)	W	65-59
		Virginia Commonwealth (3rd Round, Storrs, Conn.)	W	72-61
		Boston College (Semifinals, MSG, New York, N.Y.)	W	73-67
		Ohio State (Championship, MSG, New York, N.Y.)	W	72-67 1st
NCAA	Georgetown	LSU (East Region 1st Round, Hartford, Conn.)	W	66-63
		Temple (East Region 2nd Round, Hartford, Conn.)	L	53-74
NCAA	Pittsburgh	Eastern Michigan (Midwest Region 1st Round, Lincoln, Neb.)	W	108-90
		Vanderbilt (Midwest Region 2nd Round, Lincoln, Neb.)	L	74-80 OT
NCAA	St. John's	Florida (West Regional1st Round, Salt Lake City, Utah)	L	59-62
NCAA	Seton Hall	UTEP (West Region 1st Round, Los Angeles, Calif.)	W	80-64
		Arizona (West Region 2nd Round, Los Angeles, Calif.)	L	55-84
NCAA	Syracuse	North Carolina A&T (East Region 1st Round, Chapel Hill, Mass.)	W	69-55
		Rhode Island (East Region 2nd Round, Chapel Hill, N.C.)	W	94-97
NCAA	Villanova	Arkansas (Southeast Region 1st Round, Cincinnati, Ohio)	W	82-74
		Illinois (Southeast Region 2nd Round, Cincinnati, Ohio)	W	66-63
		Kentucky (Southeast Region Semifinal, Birmingham, Ala.)	W	80-74
		Oklahoma (Southeast Region Final, Birmingham, Ala.)	L	59-78
Final 16.	Villanava Final	O- Villanava		



Final 16: Villanova; Final 8: Villanova

1986-87

NCAA Re	NCAA Record: 14-5 (including two games between BIG EAST teams); NIT Record: 0-2							
NCAA	Georgetown	Bucknell (Southeast Region 1st Round, Atlanta, Ga.)	W	75-53				
		Ohio State (Southeast Region 2nd Round, Atlanta, Ga.)	W	82-79				
		Kansas (Southeast Region Semifinal, Louisville, Ky.)	W	70-57				
		Providence (Southeast Region Final, Louisville, Ky.)	L	73-88				
NCAA	Pittsburgh	Marist (West Region 1st Round, Tucson, Ariz.)	W	93-68				
		Oklahoma (West Region 2nd Round, Tucson, Ariz.)	L	93-96				
NCAA	Providence	UAB (Southeast Region 1st Round, Birmingham, Ala.)	W	90-68				
		Austin Peay (Southeast Region 2nd Round, Birmingham, Ala.)	W	90-87 OT				
		Alabama (Southeast Region Semifinal, Louisville, Ky.)	W	103-82				
		Georgetown (Southeast Region Final, Louisville, Ky.)	W	88-73				
		Syracuse (Final Four, New Orleans, La.)	L	63-77				
NCAA	St. John's	Wichita State (Midwest Region 1st Round, Rosemont, III.)	W	57-55				
		DePaul (Midwest Region 2nd Round, Rosemont, III.)	L	75-83 OT				
NIT	Seton Hall	Niagara (1st Round, Buffalo, N.Y.)	L	65-74				
NCAA	Syracuse	Georgia Southern (East Region 1st Round, Syracuse, N.Y.)	W	79-73				
		Western Kentucky (East Region 2nd Round, Syracuse, N.Y.)	W	104-86				
		Florida (East Region Semifinal, East Rutherford, N.J.)	W	87-81				
		North Carolina (East Region Final, East Rutherford, N.J.)	W	79-75				
		Providence (Final Four, New Orleans, La.)	W	77-63				
		Indiana (Final Four, New Orleans, La.)	L	73-74				
NIT	Villanova	La Salle (1st Round, Villanova, Pa.)	L	84-86				
	•	ovidence, Syracuse; Final 8: Georgetown, Providence, Syracuse; Final 4: F	roviden	ice, Syracuse				
Champio	Championship Game: Syracuse							



1985-86

NCAA Record: 4-4 ; NIT Record: 2-2

NCAA F	NCAA Record: 4-4; NII Record: 2-2					
NCAA	Georgetown	Texas Tech (Midwest Region 1st Round, Dayton, Ohio)	W	70-64		
		Michigan State (Midwest Region 2nd Round, Dayton, Ohio)	L	68-80		
NIT	Pittsburgh	Southwest Missouri State (1st Round, Springfield, Mo.)	L	53-59		
NIT	Providence	Boston University (1st Round, Providence, R.I.)	W	72-69		
		George Mason (2nd Round, Providence, R.I.)	W	90-71		
		Louisiana Tech (3rd Round, Providence, R.I.)	L	63-64		
NCAA	St. John's	Montana State (West Region 1st Round, Long Beach, Calif.)	W	83-74		
		Auburn (West Region 2nd Round, Long Beach, Calif.)	L	65-81		
NCAA	Syracuse	Brown (East Region 1st Round, Syracuse, N.Y.)	W	101-52		
		Navy (East Region 2nd Round, Syracuse, N.Y.)	L	85-97		
NCAA	Villanova	Virginia Tech (Southeast Region 1st Round, Baton Rouge, La.)	W	71-62		
		Georgia Tech (Southeast Region 2nd Round, Baton Rouge, La.)	L	61-66		





1984-85

NCAA R	ecord: 18-5 (incl	uding two games between BIG EAST teams)		
NCAA	Boston College	Texas Tech (Midwest Region 1st Round, Houston)	W	55-53
		Duke (Midwest Region 2nd Round, Houston)	W	74-73
		Memphis State (Midwest Region Semifinal, Dallas, Texas)	L	57-59
NCAA	Georgetown	Lehigh (East Region 1st Round, Hartford, Conn.)	W	68-43
		Temple (East Region 2nd Round, Hartford, Conn.)	W	63-46
		Loyola (East Region Semifinal, Providence, R.I.)	W	65-53
		Georgia Tech (East Region Final, Providence, R.I.)	W	60-54
		St. John's (Final Four, Lexington, Ky.)	W	77-59
		Villanova (Final Four, Lexington, Ky.)	L	64-66
NCAA	Pittsburgh	Louisiana Tech (Midwest Region 1st Round, Tulsa, Okla.)	L	54-78
NCAA	St. John's	Southern (West Region 1st Round, Salt Lake City, Utah)	W	83-59
		Arkansas (West Region 2nd Round, Salt Lake City, Utah)	W	68-65
		Kentucky (West Region Semifinal, Denver, Colo.)	W	86-70
		NC State (West Region Final, Denver, Colo.)	W	69-60
		Georgetown (Final Four, Lexington, Ky.)	L	59-77
NCAA	Syracuse	DePaul (East Region 1st Round, Atlanta, Ga.)	W	70-65
		Georgia Tech (East Region 2nd Round, Atlanta, Ga.)	L	53-70
NCAA	Villanova	Dayton (Southeast Region 1st Round, Dayton, Ohio)	W	51-49
		Michigan (Southeast Region 2nd Round, Dayton, Ohio)	W	59-55
		Maryland (Southeast Region Semifinal, Birmingham, Ala.)	W	46-43
		North Carolina (Southeast Region Final, Birmingham, Ala.)	W	56-44
		Memphis State (Final Four, Lexington, Ky.)	W	52-45
		Georgetown (Final Four, Lexington, Ky.)	W	66-64
E: 1.10	D 1 0 11	C	V (*11	

Final 16: Boston College, Georgetown, St. John's, Villanova; Final 8: Georgetown, St. John's, Villanova; Final 4: Georgetown, St. John's, Villanova; Championship Game: Georgetown, Villanova; Champion: Villanova

1983-84

NCAA	Record:	7-3;	NIT	Record: 3-2	
------	---------	------	-----	-------------	--

NH	Boston College	St. Joseph's (1st Round, Philadelphia, Pa.)	W	/6-63
		Notre Dame (2nd Round, Chestnut Hill, Mass.)	L	52-66
NCAA	Georgetown	SMU (West Region 2nd round, Pullman, Wash.)	W	37-36
		UNLV (West Region Semifinal, Los Angeles, Calif.)	W	62-48
		Dayton (West Region Final, Los Angeles, Calif.)	W	61-49
		Kentucky (Final Four, Seattle, Wash.)	W	53-40
		Houston (Final Four, Seattle, Wash.)	W	84-75
NIT	Pittsburgh	La Salle (1st Round, Philadelphia, Pa.)	W	95-91
		Florida State (2nd Round, Greensboro, N.C.)	W	66-63
		Notre Dame (3rd Round, Pittsburgh, Pa.)	L	64-72
NCAA	St. John's	Temple (East Region 1st Round, Charlotte, N.C.)	L	63-65
NCAA	Syracuse	VCU (East Region 2nd round, East Rutherford, N.J.)	W	78-63
		Virginia (East Region Semifinal, Atlanta, Ga.)	L	55-63
NCAA	Villanova	Marshall (Mideast Region 1st Round, Milwaukee, Wis.)	W	84-72
		Illinois (Mideast Region 2nd Round, Milwaukee, Wis.)	L	56-64
Final 16: Georgetown, Syracuse; Final 8: Georgetown; Final 4: Georgetown; Champion: Georgetown				



NCAA	Doord.	 Б

NCAA Red	cord: 6-5			
NCAA	Boston College	Princeton (West Region 2nd Round, Corvallis, Ore.)	W	51-42
		Virginia (West Region Semifinal, Ogden, Utah)	L	92-95
NCAA	Georgetown	Alcorn State (Mideast Region 1st Round, Louisville, Ky.)	W	68-63
		Memphis State (Mideast Region 2nd Round, Louisville, Ky.)	L	57-66
NCAA	St. John's	Rutgers (East Region 2nd Round, Hartford, Conn.)	W	66-55
		Georgia (East Region Semifinal, Syracuse, N.Y.)	L	67-70
NCAA	Syracuse	Morehead State (East Region 1st Round, Hartford, Conn.)	W	74-59
		Ohio State (East Region 2nd Round, Hartford, Conn.)	L	74-79
NCAA	Villanova	Lamar (Midwest Region 2nd round, Houston, Texas)	W	60-58
		Iowa (Midwest Region Semifinal, Kansas City, Mo.)	W	55-54
		Houston (Midwest Region Final, Kansas City, Mo.)	L	71-89

Final 16: Boston College, St. John's, Villanova; Final 8: Villanova



1981-82

NCAA Re	NCAA Record: 10-4; NIT Record: 1-2					
NCAA	Boston College	San Francisco (Midwest Region 1st Round, Dallas, Texas)	W	80-66		
		DePaul (Midwest Region 2nd Round, Dallas, Texas)	W	82-75		
		Kansas State (Midwest Region Semifinal, St. Louis, Mo.)	W	69-65		
		Houston (Midwest Region Final, St. Louis, Mo.)	L	92-99		
NIT	Connecticut	Dayton (1st Round, Dayton, Ohio)	L	75-76 OT		
NCAA	Georgetown	Wyoming (West Region 2nd round, Logan, Utah)	W	51-43		
		Fresno State (West Region Semifinal, Provo, Utah)	W	58-40		
		Oregon State (West Region Final, Provo, Utah)	W	69-45		
		Louisville (Final Four, New Orleans, La.)	W	50-46		
		North Carolina (Final Four, New Orleans, La.)	L	62-63		
2nd						
NCAA	St. John's	Penn (East Region 1st Round, Uniondale, N.Y.)	W	66-56		
		Alabama (East Region 2nd Round, Uniondale, N.Y.)	L	68-69		
NIT	Syracuse	St. Peter's (1st Round, Syracuse, N.Y.)	W	84-75		
		Bradley (2nd Round, Syracuse, N.Y.)	L	81-95		
NCAA	Villanova	Northeastern (East Region 2nd Round, Uniondale, N.Y.)	W	76-72 30T		
		Memphis State (East Region Semifinal, Raleigh, N.C.)	W	70-66 OT		
		North Carolina (East Region Final, Raleigh, N.C.)	L	60-70		



Final 16: Boston College, Georgetown, Villanova; Final 8: Boston College, Georgetown, Villanova; Final 4: Georgetown; Championship Game: Georgetown

1980-81

NCAA Record: 3-3; NIT Record: 5-3

NCAA	Boston College	Ball State (Mideast Region 1st Round, Tuscaloosa, Ala.)	W	93-90
		Wake Forest (Mideast Regional, 2nd Round, Tuscaloosa, Ala.)	W	67-64
		St. Joseph's (Mideast Region Semifinal, Bloomington, Ind.)	L	41-42
NIT	Connecticut	South Florida (1st Round, Tampa, Fla.)	W	65-55
		Minnesota (2nd Round, Hartford, Conn.)	L	66-84
NCAA	Georgetown	James Madison (East Region 1st Round, Providence, R.I.)	L	55-61
NIT	St. John's	Alabama (1st Round, Jamaica, N.Y.)	L	69-73 OT
NIT	Syracuse	Marquette (1st Round, Syracuse, N.Y.)	W	88-81
		Holy Cross (2nd Round, Syracuse, N.Y.)	W	77-57
		Michigan (3rd Round, Syracuse, N.Y.)	W	91-76
		Purdue (Semifinals, MSG, New York, N.Y.)	W	70-63
		Tulsa (Championship, MSG, New York, N.Y.)	L	84-86 OT 2nd
NCAA	Villanova	Houston (East Region 1st Round, Charlotte, N.C.)	W	90-72
		Virginia (East Region 2nd Round, Charlotte, N.C.)	L	50-54


Final 16: Boston College

1979-80

NCAA	Record:	3-3	; NIT	Record:	1-2
------	---------	-----	-------	---------	-----

NCAA Re	NCAA Record: 3-3; NII Record: 1-2				
NIT	Boston College	Boston University (1st Round, Chestnut Hill, Mass.)	W	95-74	
		Virginia (2nd Round, Charlottesville, Va.)	L	55-57	
NIT	Connecticut	St. Peter's (1st Round, Storrs, Conn.)	L	56-71	
NCAA	Georgetown	Iona (East Region 2nd Round, Providence, R.I.)	W	74-71	
		Maryland (East Region Semifinal, Philadelphia, Pa.)	W	74-68	
		Iowa (East Region Final, Philadelphia, Pa.)	L	80-81	
NCAA	St. John's	Purdue (Midwest Region 2nd Round, West Lafayette, Ind.)	L	72-87	
NCAA	Syracuse	Villanova (East Region 2nd Round, Providence, R.I.)	W	97-83	
		Iowa (East Region Semifinal, Philadelphia, Pa.)	L	77-88	

Final 16: Georgetown, Syracuse; Final 8: Georgetown



Postseason Awards



CONSENSUS ALL-AMERICA

Teams used for consensus selections: Associated Press, 1948-2012; United Press International, 1949-97; National Association of Basketball Coaches, 1957-2012; U.S. Basketball Writers Association, 1960-2012. Sporting News 1943-46, 1997-2012.

- 2016 Kris Dunn (Providence), 2nd Team
- 2014 Doug McDermott (Creighton), 1st Team
- 2013 Otto Porter (Georgetown), 1st Team
- 2012 Kevin Jones (West Virginia), 2nd Team
- 2011 Kemba Walker (Connecticut), 1st Team* Ben Hansbrough (Notre Dame), 2nd Team
- 2010 Wes Johnson (Syracuse), 1st Team Scottie Reynolds (Villanova), 1st Team* Luke Harangody (Notre Dame), 2nd Team
- 2009 DeJuan Blair (Pittsburgh), 1st Team Luke Harangody (Notre Dame), 2nd Team Hasheem Thabeet (Connecticut), 2nd Team
- 2008 Luke Harangody (Notre Dame), 2nd Team
- 2006 Randy Foye (Villanova), 1st Team* Rudy Gay (Connecticut), 2nd Team Allan Ray (Villanova), 2nd Team
- 2005 Hakim Warrick (Syracuse), 2nd Team
- 2004 Ryan Gomes (Providence), 1st Team Emeka Okafor (Connecticut), 1st Team
- 2003 Carmelo Anthony (Syracuse), 2nd Team Troy Bell (Boston College), 2nd Team
- 2000 Troy Murphy (Notre Dame), 1st Team
- 2001 Troy Murphy (Notre Dame), 1st Team Troy Bell (Boston College), 2nd Team Michael Bradley (Villanova), 2nd Team
- 2000 Troy Murphy (Notre Dame), 1st Team
- 1999 Richard Hamilton (Connecticut), 1st team
- 1998 Pat Garrity (Notre Dame), 2nd Team Richard Hamilton (Connecticut), 2nd Team
- 1996 Ray Allen (Connecticut), 1st team Allen Iverson (Georgetown), 1st team Kerry Kittles (Villanova), 1st team John Wallace (Syracuse), 2nd team
- 1994 Donyell Marshall (Connecticut), 1st team
- 1993 Terry Dehere (Seton Hall), 2nd team
- 1992 Alonzo Mourning (Georgetown), 1st team
- 1991 Billy Owens (Syracuse), 1st team
- 1990 Derrick Coleman (Syracuse), 1st team Alonzo Mourning (Georgetown), 2nd team
- 1989 Sherman Douglas (Syracuse), 2nd team
- 1988 Rony Seikaly (Syracuse), 2nd team Jerome Lane (Pittsburgh), 2nd team
- 1987 Reggie Williams (Georgetown), 1st team Mark Jackson (St. John's), 2nd team
- 1986 Walter Berry (St. John's), 1st team
- 1985 Chris Mullin (St. John's), 1st team
 Patrick Ewing (Georgetown), 1st team
 Dwayne Washington (Syracuse), 2nd team
- 1984 Patrick Ewing (Georgetown), 1st team Chris Mullin (St. John's), 2nd team
- 1983 Patrick Ewing (Georgetown), 1st team
- 1982 Eric Floyd (Georgetown), 1st team

NCAA POSTGRADUATE SCHOLARSHIP WINNERS

- 2006 Joe Herber (West Virginia)
- 1986 Joey David (Pittsburgh)
- 1983 John Pinone (Villanova)
- 1981 Frank Gilroy (St. John's), Dan Schayes (Syracuse)
- 1980 James Sweeney (Boston College)

EASTMAN AWARD

- 1985 Patrick Ewing (Georgetown)
- 1986 Walter Berry (St. John's)

JOHN WOODEN AWARD

- 2014 Doug McDermott (Creighton)
- 1986 Walter Berry (St. John's)
- 1985 Chris Mullin (St. John's)

AP PLAYER OF THE YEAR

- 2014 Doug McDermott (Creighton)
- 1986 Walter Berry (St. John's)
- 1985 Patrick Ewing (Georgetown)

UPI PLAYER OF THE YEAR

- 1986 Walter Berry (St. John's)
- 1985 Chris Mullin (St. John's)

NABC PLAYER OF THE YEAR

- 2014 Doug McDermott (Creighton)
- 2004 Emeka Okafor (Connecticut)
- 1986 Walter Berry (St. John's)
- 1985 Patrick Ewing (Georgetown)

USBWA PLAYER OF THE YEAR

- 2014 Doug McDermott (Creighton)
- 1986 Walter Berry (St. John's)
- 1985 Chris Mullin (St. John's)

USBWA MOST COURAGEOUS ATHLETE

- 1999 Jacky Kaba (Seton Hall)
- 1994 Orlando Antigua (Pittsburgh)
- 1991 Eric Murdock (Providence)

BASKETBALL WEEKLY PLAYER OF THE YEAR

- 1985 Patrick Ewing (Georgetown)
- 1986 Walter Berry (St. John's)

BASKETBALL TIMES PLAYER OF THE YEAR

- 1990 Derrick Coleman (Syracuse)
- 1985 Patrick Ewing (Georgetown)

SPORTING NEWS PLAYER OF THE YEAR

- 2014 Doug McDermott (Creighton)
- 1986 Walter Berry (St. John's)
- 1985 Patrick Ewing (Georgetown)
- Prior to BIG EAST formation:
- 1950 Paul Arizin (Villanova)

NAISMITH AWARD

- 2014 Doug McDermott (Creighton)
- 1985 Patrick Ewing (Georgetown)

FRANCES POMEROY NAISMITH AWARD

1980 Jim Sweeney (Boston College) **Prior to BIG EAST formation:**

1976 Frank Alagia (St. John's)

BIG EAST MEN'S BASKETBALL SCHOLAR-ATHLETE OF THE YEAR

- 2016 Kellen Dunham (Butler)
- 2015 Alex Barlow (Butler)
- 2014 Alex Barlow (Butler)
- 2013 Peyton Siva (Louisville)
- 2012 Tim Abromaitis (Notre Dame)
- 2011 Tim Abromaitis (Notre Dame)
- 2010 Tim Abromaitis (Notre Dame)
- 2009 Alex Ruoff (West Virginia)
- 2008 Ted Talkington (West Virginia)
- 2008 Ted Talkington (West Virgin 2007 Aaron Gray (Georgetown)
- 2006 Joe Herber (West Virginia)
- 2005 Craig Forth (Syracuse)
- 2003 Graig Furtii (Syracuse)
- 2004 Emeka Okafor (Connecticut)
- 2003 Emeka Okafor (Connecticut)
- 2002 Carlton Carter (Virginia Tech)
- 2001 Ruben Boumtje Boumtje (Georgetown)
- 2000 Lavor Postell (St. John's)
- 1999 Rob Hodgson (Rutgers)
- 1998 Pat Garrity (Notre Dame)
- 1997 Ya Ya Dia (Georgetown)
- 1996 Adrian Griffin (Seton Hall)
- 1995 Marc Molinsky (Boston College)
- 1994 Arturas Karnishovas (Seton Hall)
- 1993 Arturas Karnishovas (Seton Hall)
- 1992 Darren Morningstar (Pittsburgh)
- 1991 Greg Woodard (Villanova) 1990 Stephen Thompson (Syracuse)
- 1989 Ramon Ramos (Seton Hall)
- 1988 Mark Plansky (Villanova)
- 1987 Harold Jensen (Villanova)
- 1986 Ron Rowan (St. John's) 1985 Mike Moses (St. John's)

BIG EAST SCHOLAR-ATHLETE OF THE YEAR

- 1987 Harold Jensen (Villanova)
- 1985 Joey David (Pittsburgh)

OLYMPIANS

- 2016 Carmelo Anthony (Syracuse), Kyle Lowry (Villanova), Jimmy Butler (Marquette)
- 2012 Carmelo Anthony (Syracuse), USA gold medal Rimas Kaukenas (Seton Hall), Lithuania
- Andrew Sullivan (Villanova), Great Britain 2008 Carmelo Anthony (Syracuse), USA gold medal
- 2004 Emeka Okafor (Connecticut), Allen Iverson (Georgetown), Carmelo Anthony (Syracuse), USA bronze medal
- 2000 Ray Allen (Connecticut) & Alonzo Mourning (Georgetown), USA gold medal Andrew Gaze (Seton Hall), Australia Rowan Barrett (St. John's), Canada
- 1996 Arturas Karnishovas (Seton Hall), Lithuania bronze medal
- Andrew Gaze (Seton Hall) Australia
 1992 Chris Mullin (St. John's) & Patrick Ewing
 (Georgetown), USA gold medal
 Arturas Karnishovas (Seton Hall),
 Lithuania bronze medal
- 1988 Charles Smith (Georgetown), USA bronze medal Charles Smith (Pittsburgh), USA bronze medal Vincente Ithier (Connecticut), Puerto Rico Ramon Ramos (Seton Hall), Puerto Rico Andrew Gaze (Seton Hall), Australia
- 1984 Chris Mullin (St. John's) & Patrick Ewing (Georgetown), USA gold medal Bill Wennington (St. John's), Canada

All-America Selections

Five organizations have been used during BIG EAST history to name All-America selections. They are the Associated Press, United Press International, The Sporting News, United States Basketball Writers Association and the National Association of Basketball Coaches. The Sporting News replaced UPI in 1997. A total of 300 athletes have earned distinction, with the complete list below.

ASSOCIATED PRESS (81)

- 2016 Kris Dunn, Providence (2nd Team)
- 2014 Doug McDermott, Creighton (First Team)
- 2013 Otto Porter, Georgetown (First Team)
- 2012 Kris Joseph, Syracuse (2nd Team) Kevin Jones, West Virginia (2nd Team) Jae Crowder, Marquette (3rd Team)
- 2011 Kemba Walker, Connecticut (1st Team)
 Ben Hansbrough, Notre Dame (2nd Team)
 Marshon Brooks, Providence (3rd Team)
- 2010 Wes Johnson, Syracuse (1st Team)
 Scottie Reynolds, Villanova (1st Team)
 Da'Sean Butler, West Virginia (2nd Team)
 Greg Monroe, Georgetown (3rd Team)
 Luke Harangody, Notre Dame (3rd Team)
- 2009 DeJuan Blair, Pittsburgh (1st Team)
 Hasheem Thabeet, Connecticut (2nd Team)
 Luke Harangody, Notre Dame (2nd Team)
 Jerel McNeal, Marquette (2nd Team)
 Terrence Williams, Louisville (3rd Team)
 Sam Young, Pittsburgh (3rd Team)
- 2008 Luke Harangody, Notre Dame (2nd Team) Roy Hibbert, Georgetown (2nd Team)
- 2007 Aaron Gray, Pittsburgh (3rd Team) Jeff Green, Georgetown (3rd Team)
- 2006 Randy Foye, Villanova (1st Team) Rudy Gay, Connecticut (2nd Team) Allan Ray, Villanova (3rd Team)
- 2005 Hakim Warrick, Syracuse (1st Team)
- 2004 Emeka Okafor, Connecticut (1st Team) Ryan Gomes, Providence (1st Team) Hakim Warrick, Syracuse (3rd Team)
- 2003 Carmelo Anthony, Syracuse (2nd Team) Troy Bell, Boston College (2nd Team)
- 2002 Brandin Knight, Pittsburgh (3rd Team)
- 2001 Troy Murphy, Notre Dame (1st Team) Troy Bell, Boston College (2nd Team) Michael Bradley, Villanova (2nd Team)
- 2000 Troy Murphy, Notre Dame (1st Team)
- 1999 Richard Hamilton, Connecticut (1st Team) Tim James, Miami (3rd Team) Ron Artest, St. John's (3rd Team)
- 1998 Richard Hamilton, Connecticut (2nd Team) Pat Garrity, Notre Dame (2nd Team)
- 1996 Ray Allen, Connecticut (1st Team)
 Allen Iverson, Georgetown (1st Team)
 Kerry Kittles, Villanova (1st Team)
 John Wallace, Syracuse (2nd Team)
- 1995 Kerry Kittles, Villanova (2nd Team) Ray Allen, Connecticut (3rd Team) Lawrence Moten, Syracuse (3rd Team)
- 1994 Donyell Marshall, Connecticut (1st Team)
- 1993 Terry Dehere, Seton Hall (2nd Team)
- 1992 Alonzo Mourning, Georgetown (1st Team) Malik Sealv. St. John's (3rd Team)
- 1991 Billy Owens, Syracuse (1st Team)
 Eric Murdock, Providence (2nd Team)
 Dikembe Mutombo, Georgetown (3rd Team)

- 1980 Reggie Carter, St. John's (2nd Team)
- 1990 Derrick Coleman, Syracuse (1st Team) Alonzo Mourning, Georgetown (2nd Team)
- 1989 Sherman Douglas, Syracuse (1st Team) Charles Smith, Georgetown (2nd Team) Alonzo Mourning, Georgetown (3rd Team)
- 1988 Jerome Lane, Pittsburgh (2nd Team) Sherman Douglas, Syracuse (3rd Team)
- 1987 Reggie Williams, Georgetown (1st Team) Mark Jackson, St. John's (2nd Team) Jerome Lane, Pittsburgh (3rd Team)
- 1986 Walter Berry, St. John's (1st Team)
 Dwayne Washington, Syracuse (3rd Team)
- 1985 Patrick Ewing, Georgetown (1st Team) Chris Mullin, St. John's (1st Team) Dwayne Washington, Syracuse (3rd Team)
- 1984 Patrick Ewing, Georgetown (1st Team) Chris Mullin, St. John's (2nd Team)
- 1983 Patrick Ewing, Georgetown (1st Team) John Pinone, Villanova (3rd Team)
- 1982 Eric Floyd, Georgetown (1st Team)
 Dan Callandrillo, Seton Hall (3rd Team)
- 1981 Eric Floyd, Georgetown (2nd Team)

UNITED PRESS INTERNATIONAL (38)

- 1996 Ray Allen, Connecticut (1st Team)
 Allen Iverson, Georgetown (1st Team)
 Kerry Kittles, Villanova (2nd Team)
 Doron Sheffer, Connecticut (3rd Team)
 John Wallace, Syracuse (3rd Team)
- 1995 Kerry Kittles, Villanova (2nd Team) Ray Allen, Connecticut (3rd Team)
- 1994 Donyell Marshall, Connecticut (1st Team)
- 1993 Terry Dehere, Seton Hall (2nd Team)
- 1992 Alonzo Mourning, Georgetown (1st Team) Malik Sealy, St. John's (2nd Team)
- 1991 Billy Owens, Syracuse (1st Team)
 Eric Murdock, Providence (2nd Team)
 Dikembe Mutombo, Georgetown (3rd Team)
- 1990 Derrick Coleman, Syracuse (1st Team) Billy Owens, Syracuse (3rd Team)
- 1989 Derrick Coleman, Syracuse (2nd Team)
 Charles Smith, Georgetown (2nd Team)
 Alonzo Mourning, Georgetown (3rd Team)
- 1988 Sherman Douglas, Syracuse (2nd Team) Rony Seikaly, Syracuse (3rd Team)
- 1987 Reggie Williams, Georgetown (1st Team) Mark Jackson, St. John's (2nd Team) Jerome Lane, Pittsburgh (3rd Team)
- 1986 Walter Berry, St. John's (1st Team)
 Dwayne Washington, Syracuse (2nd Team)
- 1985 Patrick Ewing, Georgetown (1st Team) Chris Mullin, St. John's (1st Team) Dwayne Washington, Syracuse (2nd Team)
- 1984 Patrick Ewing, Georgetown (1st Team) Chris Mullin, St. John's (1st Team)
- 1983 Patrick Ewing, Georgetown (2nd Team) Chris Mullin, St. John's (3rd Team)
- 1982 Eric Floyd, Georgetown (1st Team)
 Dan Callandrillo, Seton Hall (3rd Team)
- 1980 Reggie Carter, St. John's (2nd Team) Roosevelt Bouie, Syracuse (3rd Team)

SPORTING NEWS (37)

- (replaced the UPI Team in 1997)
- 2016 Kris Dunn, Providence (2nd Team)
- 2015 Darrun Hilliard, Villanova (Second Team)
- 2014 Doug McDermott, Creighton (First Team)
- 2013 Otto Porter, Georgetown (First Team)
- 2012 Jae Crowder, Marquette (2nd Team) Kevin Jones, West Virginia (3rd Team)
- 2011 Kemba Walker, Connecticut (1st Team) Ben Hansbrough, Notre Dame (2nd Team)
- 2010 Scottie Reynolds, Villanova (1st Team)
 Wes Johnson, Syracuse (2nd Team)
 Luke Harangody, Notre Dame (3rd Team)
- 2009 DeJuan Blair, Pittsburgh (1st Team)
 Hasheem Thabeet, Connecticut (2nd Team)
 Jerel McNeal, Marquette (2nd Team)
 Luke Harangody, Notre Dame (3rd Team)
 Sam Young, Pittsburgh (3rd Team)
- 2008 Luke Harangody, Notre Dame (2nd Team)
- 2006 Randy Foye, Villanova (1st Team) Allan Ray, Villanova (2nd Team)
- 2005 Hakim Warrick, Syracuse (2nd Team)
- 2004 Emeka Okafor, Connecticut (1st Team) Ryan Gomes, Providence (1st Team) Hakim Warrick, Syracuse (2nd Team) Andre Barrett, Seton Hall (3rd Team)
- 2003 Carmelo Anthony, Syracuse (1st Team) Troy Bell, Boston College (2nd Team) Mike Sweetney, Georgetown (3rd Team)
- 2002 Caron Butler, Connecticut (2nd Team)
 Brandin Knight, Pittsburgh (2nd Team)
- 2001 Troy Murphy, Notre Dame (1st Team)
 Troy Bell, Boston College (2nd Team)
 Michael Bradley, Villanova (2nd Team)
- 2000 Troy Murphy, Notre Dame (2nd Team)
- 1999 Richard Hamilton, Connecticut (1st Team)
- 1998 Richard Hamilton, Connecticut (2nd Team) Pat Garrity, Notre Dame (2nd Team)

U.S. BASKETBALL WRITERS' ASSOCIATION (56)

- 2016 Kris Dunn, Providence (2nd Team)
- 2014 Doug McDermott, Creighton (1st Team)
- 2013 Otto Porter, Georgetown (First Team)
- 2012 Kevin Jones, West Virginia (2nd Team)
- 2011 Kemba Walker, Connecticut (1st Team) Ben Hansbrough, Notre Dame (2nd Team)
- 2010 Wes Johnson, Syracuse (1st Team) Scottie Reynolds, Villanova (1st Team) Luke Harangody, Notre Dame (2nd Team)
- 2009 DeJuan Blair, Pittsburgh (1st Team) Luke Harangody, Notre Dame (2nd Team) Hasheem Thabeet, Connecticut (2nd Team)
- 2008 Luke Harangody, Notre Dame (2nd Team)
 A.J. Price, Connecticut (2nd Team)
- 2007 Jeff Green, Georgetown (2nd Team)
- 2006 Randy Foye, Villanova (1st Team) Rudy Gay, Connecticut (2nd Team)
- 2005 Hakim Warrick, Syracuse (2nd Team)
- 2004 Emeka Okafor, Connecticut (1st Team) Ryan Gomes Providence (1st Team)
- 2003 Carmelo Anthony, Syracuse (2nd Team) Troy Bell, Boston College (2nd Team)
- 2001 Troy Murphy, Notre Dame (1st Team) Troy Bell, Boston College (2nd Team)

All-America Selections



- Michael Bradley, Villanova (2nd Team) 2000 Troy Murphy, Notre Dame (1st Team)
- 1999 Richard Hamilton, Connecticut (1st Team)
- 1998 Richard Hamilton, Connecticut (2nd Team) Pat Garrity, Notre Dame (3rd Team)
- 1996 Ray Allen, Connecticut (1st Team)
 Allen Iverson, Georgetown (1st Team)
 Kerry Kittles, Villanova (2nd Team)
 John Wallace, Syracuse (2nd Team)
- 1995 Kerry Kittles, Villanova (2nd Team) 1994 Donyell Marshall, Connecticut (1st Team)
- 1992 Alonzo Mourning, Georgetown (1st Team) Malik Sealy, St. John's (2nd Team)
- 1991 Billy Owens, Syracuse (1st Team) Eric Murdock, Providence (2nd Team)
- 1990 Derrick Coleman, Syracuse (1st Team)
- 1988 Rony Seikaly, Syracuse (2nd Team) Jerome Lane, Pittsburgh (2nd Team)
- 1987 Reggie Williams, Georgetown (1st Team) Mark Jackson, St. John's (2nd Team)
- 1986 Walter Berry, St. John's (1st Team)
- 1985 Patrick Ewing, Georgetown (1st Team) Chris Mullin, St. John's (1st Team) Dwayne Washington, Syracuse (2nd Team)
- 1984 Patrick Ewing, Georgetown (1st Team) Chris Mullin, St. John's (2nd Team)
- 1983 Patrick Ewing, Georgetown
- 1982 Eric Floyd, Georgetown
- 1980 Reggie Carter, St. John's

NATIONAL ASSOCIATION OF BASKETBALL COACHES (80)

- 2016 Kris Dunn, Providence (2nd Team)
- 2014 Doug McDermott, Creighton (First Team)
- 2013 Otto Porter, Georgetown (First Team)
- 2012 Kevin Jones, West Virginia (2nd Team)
 Jae Crowder, Marquette (3rd Team)
- 2011 Kemba Walker, Connecticut (1st Team) Ben Hansbrough, Notre Dame (2nd Team)
- 2010 Wes Johnson, Syracuse (1st Team)
 Scottie Reynolds, Villanova (1st Team)
 Da'Sean Butler, West Virginia (3rd Team)
 Luke Harangody, Notre Dame (3rd Team)
 Greg Monroe, Georgetown (3rd Team)



- 2009 Hasheem Thabeet, Connecticut (1st Team)
 DeJuan Blair, Pittsburgh (2nd Team)
 Luke Harangody, Notre Dame (3rd Team)
 Jerel McNeal, Marquette (3rd Team)
 Terrenc Wililams, Louisville (3rd Team)
- 2008 Luke Harangody, Notre Dame (1st Team) Roy Hibbert, Georgetown (2nd Team)
- 2007 Aaron Gray, Pittsburgh (3rd Team) Jeff Green, Georgetown (3rd Team)
- 2006 Rudy Gay, Connecticut (1st Team) Randy Foye, Villanova (1st Team) Allan Ray, Villanova (2nd Team) Kevin Pittsnogle, West Virginia (3rd Team)
- 2005 Hakim Warrick, Syracuse (1st Team) Craig Smith, Boston College (2nd Team)
- 2004 Emeka Okafor, Connecticut (1st Team) Ryan Gomes, Providence (2nd Team) Hakim Warrick, Syracuse (3rd Team)
- 2003 Carmelo Anthony, Syracuse (2nd Team) Mike Sweetney, Georgetown (2nd Team) Emeka Okafor, Connecticut (3rd Team)
- 2001 Troy Murphy, Notre Dame (1st Team)
 Troy Bell, Boston College (2nd Team)
 Michael Bradley, Villanova (2nd Team)
- 2000 Troy Murphy, Notre Dame (2nd Team) Eton Thomas, Syracuse (3rd Team)
- 1999 Richard Hamilton, Connecticut (1st Team) Tim James, Miami (3rd Team) Ron Artest, St. John's (3rd Team)
- 1998 Richard Hamilton, Connecticut (2nd Team)
 Pat Garrity, Notre Dame (2nd Team)
- 1996 Ray Allen, Connecticut (1st Team) Allen Iverson, Georgetown (1st Team) Kerry Kittles, Villanova (1st Team) John Wallace, Syracuse (2nd Team)
- 1995 Kerry Kittles, Villanova (2nd Team) Ray Allen, Connecticut (3rd Team) Lawrence Moten, Syracuse (3rd Team)
- 1994 Donyell Marshall, Connecticut (1st Team) Bill Curley, Boston College (3rd Team)
- 1993 Terry Dehere, Seton Hall (3rd Team)
- 1992 Alonzo Mourning, Georgetown (2nd Team)



- 1991 Billy Owens, Syracuse (1st Team)
 Alonzo Mourning, Georgetown (3rd Team)
 Eric Murdock, Providence (3rd Team)
- 1990 Derrick Coleman, Syracuse (1st Team) Alonzo Mourning, Georgetown (1st Team) Billy Owens, Syracuse (3rd Team)
- 1989 Derrick Coleman, Syracuse (3rd Team) Sherman Douglas, Syracuse (3rd Team)
- 1988 Rony Seikaly, Syracuse (2nd Team) Charles Smith, Pittsburgh (2nd Team)
- 1987 Reggie Williams, Georgetown (1st Team) Mark Jackson, St. John's (2nd Team) Jerome Lane, Pittsburgh (3rd Team)
- 1986 Walter Berry, St. John's (1st Team)
 Dwayne Washington, Syracuse (3rd Team)
- 1985 Patrick Ewing, Georgetown (1st Team)
 Chris Mullin, St. John's (1st Team)
 Dwayne Washington, Syracuse (3rd Team)
- 1984 Patrick Ewing, Georgetown (1st Team) Chris Mullin, St. John's (1st Team)
- 1983 Patrick Ewing, Georgetown (1st Team)
- 1982 Eric Floyd, Georgetown (1st Team)
 John Bagley, Boston College (3rd Team)
 Dan Callandrillo, Seton Hall (3rd Team)
- 1980 Roosevelt Bouie, Syracuse (3rd Team)

COSIDA ACADEMIC ALL-AMERICA TEAM (25)

- 2015 Alex Barlow, Butler (Second Team)
- 2011 Tim Abromaitis, Notre Dame (1st Team)
- 2010 Tim Abromaitis, Notre Dame (1st Team)
- 2009 Alex Ruoff, West Virginia (1st Team)
- 2008 Alex Ruoff, West Virginia (3rd Team)
- 2006 Chris Quinn, Notre Dame (1st Team)
 Johannes Herber, West Virginia (1st Team)
- 2005 Johannes Herber, West Virginia (1st Team) Craig Forth, Syracuse (2nd Team)
- 2004 Emeka Okafor, Connecticut (1st Team) Craig Forth, Syracuse (3rd Team) Joe Herber, West Virginia (3rd Team)
- 2003 Emeka Okafor, Connecticut (1st Team) James Jones, Miami (2nd Team)
- 1998 Pat Garrity, Notre Dame (1st Team)
 Damian Owens, West Virginia (2nd Team)
- 1997 Pat Garrity, Notre Dame (1st Team)
- 1994 Arturas Karnishovas, Seton Hall (2nd Team)
- 1987 Harold Jensen, Villanova (1st Team)
- 1986 Harold Jensen, Villanova (1st Team) Joey David, Pittsburgh (2nd Team
- 1983 John Pinone, Villanova (1st Team)
- 1982 John Pinone, Villanova
- 1981 Dan Schayes, Syracuse
- 1980 James Sweeney, Boston College

Postseason Honors

NCAA FINAL FOUR MVPS

2016	Ryan Arcidiacono (Villanova)
2013	Luke Hancock (Louisville)
2011	Kemba Walker (Connecticut)
2004	Emeka Okafor (Connecticut)
2003	Carmelo Anthony (Syracuse)
1999	Richard Hamilton (Connecticut)
1985	Ed Pinckney (Villanova)
1984	Patrick Ewing (Georgetown)


NCAA FINAL FOUR ALL-TOURNAMENT CHOICES

2016	Ryan Arcidiacono, Phil Booth, Josh Hart
	(Villanova)
2013	Luke Hancock, Peyton Siva,
	Chance Benhanan (Louisville)
2011	Kemba Walker and Jeremy Lamb
	(Connecticut)
2004	Emeka Okafor, Ben Gordon and Rashad
	Anderson (Connecticut)
2003	Carmelo Anthony and Gerry McNamara
	(Syracuse)
1000	Dishard Hamilton Diaky Magra and Khalis

- 1999 Richard Hamilton Ricky Moore and Khalid El-Amin (Connecticut)
 1996 John Wallace and Todd Burgan (Syracuse)
- 1989 Gerald Greene and John Morton (Seton Hall)1987 Sherman Douglas and Derrick Coleman
- 1987 Sherman Douglas and Derrick Coleman (Syracuse)
- 1985 Ed Pinckney, Dwayne McClain, Harold Jensen and Gary McLain (Villanova); Patrick Ewing (Georgetown)
- 1984 Patrick Ewing and Michael Graham (Georgetown)
- 1982 Patrick Ewing and Eric Floyd (Georgetown)

NIT MOST VALUABLE PLAYERS

1411	MOSI AUTOUDIT
2007	Frank Young, West Virginia
2003	Marcus Hatten, St. John's
1989	Jayson Williams, St. John's
1000	Phil Camble Connecticut



NCAA REGIONAL ALL-TOURNAMENT CHOICES

NCA	A REGIO	NAL ALL-TOU	IRNAMENT CHOICES	
2016	South	Louisville, Ky.	Kris Jenkins (MOP), Ryan Arcidiacono, Josh Hart, Daniel Ochefu (Villanova)	
2013	Midwest	Indianapolis, Ind.	Russ Smith (MOP), Peyton Siva, Gorgui Dieng (Louisville)	
2012	East	Boston, MA	Scoop Jardine (Syracuse)	
	West	Phoenix, AZ	Chane Behanan (MVP), Gorgui Dieng and Peyton Siva (Louisville)	
2011	West	Anaheim, CA	Kemba Walker (MVP) and Jeremy Lamb, Connecticut	
2010	East	Syracuse, NY	Joe Mazzulla (MVP), Da'Sean Butler (West Virginia)	
2009	East	Boston, MA	Scottie Reynolds (MVP), Dwayne Anderson and Dante Cunningham	
			(Villanova); DeJuan Blair and Sam Young (Pittsburgh)	
	Midwest	Indianapolis, IN	Earl Clark, Louisville	
	South	Memphis, TN	Jonny Flynn, Syracuse	
2000	West East	Glendale, AZ	A.J. Price (MVP) and Kemba Walker (Connecticut)	
2008		Charlotte, NC	Earl Clark (Louisville), Jerry Smith (Louisville)	
2007	East	East Rutherford, NJ	Ray Hibbert (Georgetown), Jeff Green (Georgetown),	
2006		Washington D.C	DaJuan Summers (Georgetown)	
2000		Washington D.C. Minneapolis	Rudy Gay (Connecticut) and Marcus Williams (Connecticut) Randy Foye (Villanova)	
2005		Syracuse	Randy Foye (Villanova)	
2003		Albuquerque	Kevin Pittsnogle and Patrick Beilein (West Virginia)	
2004		Phoenix	Ben Gordon, Rashad Anderson and Emeka Okafor (Connecticut)	
2004	East	Albany	Carmelo Anthony and Hakim Warrick (Syracuse)	
2003	South	San Antonio	Emeka Okafor (Connecticut)	
2002	East	Syracuse	Caron Butler and Tony Robertson (Connecticut)	
1999	West	Phoenix	Richard Hamilton, Ricky Moore and Kevin Freeman (Connecticut)	
1000	South	Knoxville	Erick Barkley and Lavor Postell (St. John's)	
1998	East	Greensboro	Richard Hamilton and Khalid El-Amin (Connecticut)	
1997	Southeast	Birmingham	God Shammgod and Jamel Thomas (Providence)	
1996	East	Atlanta	Allen Iverson (Georgetown)	
1000	West	Denver	John Wallace and Otis Hill (Syracuse)	
1995	West	Oakland	Ray Allen and Donny Marshall (Connecticut)	
	Southeast	Birmingham	Allen Iverson (Georgetown)	
1994	East	Miami	Bill Curley and Howard Eisley (Boston College)	
	West	Los Angeles	Lawrence Moten and Adrian Autry (Syracuse)	
1993	None			
1992	East	Philadelphia	Gordon Winchester (Seton Hall)	
1991	Midwest	Pontiac	Malik Sealy and Jason Buchanan (St. John's)	
	West	Seattle	Terry Dehere (Seton Hall)	
1990	East	E. Rutherford	Chris Smith and Tate George (Connecticut)	
1989	West	Denver	Andrew Gaze (MVP), Daryll Walker and Gerald Greene (Seton Hall)	
	Midwest	Minneapolis	Sherman Douglas and Billy Owens (Syracuse)	
	East	E. Rutherford	Charles Smith and Alonzo Mourning (Georgetown)	
1988	Southeast	Birmingham	Doug West and Kenny Wilson (Villanova)	
1987	Southeast	Louisville	Billy Donovan (MVP), Darryl Wright and Steve Wright (Providence);	
		5 D II ()	Reggie Williams (Georgetown)	
1000	East	E. Rutherford	Rony Seikaly (MVP), Sherman Douglas and Derrick Coleman (Syracuse)	
1986	None	Dunidanaa	Dataial Fining (MVD) and David Wingarta (Congretation)	
1985	East	Providence	Patrick Ewing (MVP) and David Wingate (Georgetown)	
	West	Denver	Chris Mullin (MVP) and Walter Berry (St. John's)	
	Midwest	Dallas	Michael Adams (Boston College)	
100/	Southeast	Birmingham	Ed Pinckney (MVP) and Harold Pressley (Villanova) Patrick Furing (MVP) and Michael Craham (Congretave)	
1984 1983	West	Los Angeles Kansas City	Patrick Ewing (MVP) and Michael Graham (Georgetown)	
1903	Midwest		John Pinone (Villanova)	
1982	West East	Ogden Palaigh	Jay Murphy and Michael Adams (Boston College) John Pinone and Ed Pinckney (Villanova)	
1302	Midwest	Raleigh St. Louis		
	West	St. Louis Provo	John Bagley (Boston College) Eric Floyd (MVP) and Patrick Ewing (Georgetown)	
1981	Mideast	Bloomington	John Bagley (Boston College)	
1980	East	Philadelphia	Eric Floyd, Craig Shelton and John Duren (Georgetown)	
1300	Last	i illiaucipilla	Lite Floyu, Graig Giletton and John Durch (GCOIgetown)	

BIG EAST in the NBA



BIG EAST PLAYERS IN THE NBA


BIG EAST PLAY
Player
Ryan Arcidiacono
Ben Bentil
Jimmy Butler +
Wilson Chandler +
Semaj Christon
Jae Crowder
Dante Cunningham
Kris Dunn +
Henry Ellenson +
Randy Foye +
Jeff Green +
Moe Harkless +
Gordon Hayward +
Roy Hibbert +
Darrun Hilliard
Kyle Korver
Kyle Lowry +
Shelvin Mack
Wesley Matthews
Doug McDermott +
Greg Monroe +
Steve Novak
Daniel Ochefu
Otto Porter +
JaKarr Sampson
Hollis Thompson
Dwyane Wade +
Isaiah Whitehead
Metta World Peace
+ First Round Draft Pic

School Villanova (2012-16) Providence (2014-16) Marquette (2007-11) DePaul (2005-07) Xavier (2012-14) Marquette (2010-12) Villanova (2006-09) Providence (2013-16) Marguette (2015-16) Villanova (2002-06) Georgetown (2004-07) St. John's (2011-12) Butler (2008-10) Georgetown (2004-08) Villanova (2011-15) Creighton (1999-2003) Villanova (2004-06) Butler (2008-11) Marquette (2005-09) Creighton (2010-14) Georgetown (2008-10) Marquette (2002-06) Villanova (2012-16) Georgetown (2011-13) St. John's (2012-14) Georgetown (2009-12) Marguette (2001-03) Seton Hall (2014-16) St. John's (1997-99)

Current Team San Antonio Spurs **Boston Celtics** Chicago Bulls Denver Nuggets Oklahoma City Thunder **Boston Celtics** New Orleans Pelicans Minnesota Timberwolves **Detroit Pistons** Brooklyn Nets Orlando Magic Portland Trailblazers Utah Jazz Charlotte Hornets **Detroit Pistons** Atlanta Hawks Toronto Raptors Utah Jazz Dallas Mavericks Chicago Bulls Milwaukee Bucks Milwaukee Bucks Washington Wizards Washington Wizards Denver Nuggets Phildelphia 76ers Chicago Bulls Brooklyn Nets Los Angeles Lakers







BIG EAST NBA CHAMPIONS

The following BIG EAST alumni have captured championship rings in the National Basketball Association.

Player (School)	Team	Season
James Jones (Miami '03)	Cleveland Cavaliers	2016
	Miami Heat	2013
	Miami Heat	2012
Caron Butler (Connecticut '02)	Dallas Mavericks	2011
Dominique Jones (USF '09)	Dallas Mavericks	2011
Ron Artest (St. John's '99)	Los Angeles Lakers	2010
Ray Allen (Connecticut '96)	Boston Celtics	2008
James White (Cincinnati '06)	San Antonio Spurs	2007
Alonzo Mourning (Georgetown '92)	Miami Heat	2006
Richard Hamilton (Connecticut '99)	Detroit Pistons	2004
John Celestand (Villanova '99)	Los Angeles Lakers	2000
Travis Knight (Connecticut '96)	Los Angeles Lakers	2000
Jaren Jackson (Georgetown '89)	San Antonio Spurs	1999
Andrew Gaze (Seton Hall)	San Antonio Spurs	1999
Scott Burrell (Connecticut '93)	Chicago Bulls	1998
Dickey Simpkins (Providence '94)	Chicago Bulls	1998
		1997
		1996
Bill Wennington (St. John's '85)	Chicago Bulls	1998
		1997
		1996
Otis Thorpe (Providence '84)	Houston Rockets	1994

NBA Draft Selections

Boston College (12), Cincinnati (2), Connecticut (32), Creighton (1), DePaul (2), Georgetown (30), Louisville (4), Marquette (5), Miami (4), Notre Dame (4), Pittsburgh (13), Providence (19), Rutgers (2), St. John's (27), Seton Hall (10), USF (2), Syracuse (35), Villanova (24), West Virginia (4), Xavier (1). Total: 232.

9		1	C
G	u	4	•

Round Player (School)

Kris Dunn (Providence) Henry Ellenson (Marquette)

Isaiah Whitehead (Seton Hall)

Ben Bentil (Providence) 2nd

2015

Round Player (School)

2nd Darrun Hilliard (Villanova) Sir'Dominic Pointer (St. John's) 2nd

2014

Round Player (School)

Doug McDermott (Crieghton)

2nd Semaj Christon (Xavier)

2013

Round Player (School)

Otto Porter (Georgetown) 1st Michael Carter-Williams (Syracuse) Steven Adams (Pittsburgh) 1st

Gorgui Dieng (Louisville) 1st Ricky Ledo (Providence) 2nd

Peyton Siva (Louisville) 2nd

2012

Round Player (School)

Dion Waiters (Syracuse) 1st Andre Drummond (Connecticut) 1st Jeremy Lamb (Connecticut) Moe Harkless (St. John's) 1st 1st Fab Melo (Syracuse)

2nd Jae Crowder (Marquette)

Kris Joseph (Syracuse)

Darius Johnson-Odom (Marquette) 2nd

2011

Round Player (School)

Kemba Walker (Connecticut) 1st Marshon Brooks (Providence)

1st Jimmy Butler (Marquette)

2010

Round Player (School)

Wes Johnson (Syracuse) 1st Greg Monroe (Georgetown) Dominique Jones (USF) 1st

Lazar Hayward (Marquette) 1st

Andy Rautins (Syracuse) 2nd

Lance Stephenson (Cincinnati) Da'Sean Butler (West Virginia) 2nd

2nd Devin Ebanks (West Virginia) 2nd Luke Harangody (Notre Dame)

2nd Hamady Ndiaye (Rutgers)

Stanley Robinson (Connecticut) 2nd

Drafted By:

Minnesota Timberwolves

Detroit Pistons

Utah Jazz (traded to Brooklyn Nets)

Boston Celtics

Drafted By:

Detroit Pistons Cleveland Cavaliers

Drafted By:

Denver Nuggets (traded to Chicago Bulls)

Miami Heat

(traded to Oklahoma City Thunder)

Drafted By:

Washington Wizards Philadelphia 76ers Oklahoma City Thunder Utah Jazz Dallas Mavericks

Drafted By:

Detroit Pistons

Cleveland Cavaliers **Detroit Pistons** Houston Rockets Philadelphia 76ers **Boston Celtics Cleveland Cavaliers** (traded to Dallas Mavericks)

Boston Celtics

Dallas Mavericks

Drafted By:

Charlotte Bobcats **Boston Celtics**

(traded to New Jersey Nets)

Chicago Bulls

Drafted By:

Minnesota Timberwolves **Detroit Pistons** Memphis Grizzlies (traded to Dallas Mavericks) Washington Wizards (traded to Minnesota Timberwolves) New York Knicks Indiana Pacers Miami Heat

Los Angeles Lakers **Boston Cetics**

Minnesota Timberwolves (traded to Washington Wizards)

Orlando Magic

2009

Round Player (School)

Hasheem Thabeet (Connecticut) Jonny Flynn (Syracuse) 1st Terrence Williams (Louisville) 1st

Earl Clark (Louisville) 1st

2nd Dante Cunningham (Villanova)

DaJuan Summers (Georgetown) 2nd 2nd Sam Young (Pittsburgh)

DeJuan Blair (Pittsburgh) 2nd A.J. Price (Connecticut)

2nd

2008 Round Player (School)

Joe Alexander (West Virginia) 1st Roy Hibbert (Georgetown)

1st Donte Greene (Syracuse)

Patrick Ewing Jr. (Georgetown) 2nd

2007

Round Player (School)

Jeff Green (Georgetown)

Wilson Chandler (DePaul) 1st 2nd Aaron Gray (Pittsburgh) 2nd Demetris Nichols (Syracuse)

Herbert Hill (Providence) 2nd

Sammy Mejia (DePaul) 2nd

2006

Round Player (School)

Randy Foye (Villanova)

Rudy Gay (Connecticut) 1st

Hilton Armstrong (Connecticut) 1st

Quincy Douby (Rutgers) 1st

Marcus Williams (Connecticut) 1st Josh Boone (Connecticut) 1st

1st Kyle Lowry (Villanova)

James White (Cincinnati) 2nd

2nd Steve Novak (Marguette)

2nd Solomon Jones (USF)

Denham Brown (Connecticut) 2nd

2005

Round Player (School)

Charlie Villanueva (Connecticut) Hakim Warrick (Syracuse) 1st

2nd Chris Taft (Pittsburgh)

Ryan Gomes (Providence) 2nd

2004

Round Player (School)

Emeka Okafor (Connecticut) 1st Ben Gordon (Connecticut)

2nd Marcus Douthit (Providence)

Drafted By:

Memphis Grizzlies Minnesota Timberwolves New Jersey Nets Phoenix Suns Portland Trailblazers

Detroit Pistons Memphis Grizzlies

San Antonio Spurs Indiana Pacers

Drafted By:

Milwaukee Bucks Toronto Raptors (traded to Indiana Pacers) Memphis Grizzlies Sacramento Kings (traded to Houston Rockets)

Drafted By:

Boston Celtics (traded to Seattle Supersonics) New York Knicks Chicago Bulls

Portland Trail Blazers (traded to New York Knicks)

Utah Jazz (traded to Philadelphia 76ers)

Detroit Pistons

Drafted By:

Boston Celtics (traded to Minnesota Timberwolves via Portland) Houston Rockets (traded to Memphis Grizzlies) New Orleans/Oklahoma City Hornets

Sacramento Kings New Jersey Nets New Jersey Nets Memphis Grizzlies Portland Trail Blazers

(traded to Indiana Pacers) Houston Rockets Atlanta Hawks Seattle Supersonics

Drafted By: Toronto Raptors Memphis Grizzlies Golden State Warriors **Boston Celtics**

Drafted by:

Charlotte Bobcats Chicago Bulls Los Angeles Lakers

NBA Draft Selections



2003

Round Player (School)

Carmelo Anthony (Syracuse) Mike Sweetney (Georgetown) 1st

1st Troy Bell (Boston College)

2nd James Jones (Miami)

2002

Round Player (School)

Caron Butler (Connecticut) 1st Ryan Humphrey (Notre Dame)

John Salmons (Miami)

2001

Round Player (School)

Eddie Griffin (Seton Hall) Troy Murphy (Notre Dame)

Michael Bradley (Villanova) 1st

Samuel Dalembert (Seton Hall) 1st

2nd Omar Cook (St. John's) Damon Brown (Syracuse) 2nd

Ruben Boumtje-Boumtje (Georgetown)

2000

Round Player (School)

Etan Thomas (Syracuse) Erick Barkley (St. John's) Jake Voskuhl (Connecticut) 2nd Khalid El-Amin (Connecticut) 2nd Lavor Postell (St. John's) 2nd

Jason Hart (Syracuse)

1999

Round Player (School)

Richard Hamilton (Connecticut)

1st Ron Artest (St. John's)

Tim James (Miami) 1st

Vonteego Cummings (Pittsburgh) 1st

John Celestand (Villanova) 2nd

1998

Round Player (School)

Pat Garrity (Notre Dame) 1st

Felipe Lopez (St. John's) 1st

2nd Jahidi White (Georgetown)

1997

Round Player (School)

Tim Thomas (Villanova) Austin Croshere (Providence) 1st Jason Lawson (Villanova) 2nd Gordon Malone (West Virginia) God Shammgod (Providence) 2nd Alvin Williams (Villanova) 2nd 2nd Mark Blount (Pittsburgh)

1996

2nd

Round Player (School)

Allen Iverson (Georgetown) Ray Allen (Connecticut) 1st Kerry Kittles (Villanova) 1st John Wallace (Syracuse) Jerome Williams (Georgetown) 1st 1st Travis Knight (Connecticut)

Drafted by:

Denver Nuggets New York Knicks **Boston Celtics** (traded to Memphis Grizzlies)

Drafted by:

Indiana Pacers

Miami Heat Utah Jazz (traded to Orlando Magic) San Antonio Spurs

(traded to Philadelphia 76ers)

Drafted by:

New Jersey Nets Golden State Warriors Toronto Raptors Philadelphia 76ers Orlando Magic Philadelphia 76ers Portland Trail Blazers

Drafted by:

Dallas Mavericks Portland Trail Blazers Chicago Bulls Chicago Bulls New York Knicks Milwaukee Bucks

Drafted by:

Washington Wizards Chicago Bulls Miami Heat Indiana Pacers (traded to Golden State) Los Angeles Lakers

Drafted by:

Milwaukee Bucks (traded to Phoenix) San Antonio Spurs (traded to Vancouver) Washington Wizards

Drafted by:

New Jersey Nets Indiana Pacers Denver Nuggets Minnesota Timberwolves Washington Wizards Portland Trail Blazers Seattle Supersonics

Drafted by:

Philadelphia 76ers Minnesota Timberwolves New Jersey Nets New York Knicks **Detroit Pistons** Chicago Bulls Houston Rockets Los Angeles Clippers

1995

Round Player (School)

Eric Williams (Providence) Lawrence Moten (Syracuse) Donny Marshall (Connecticut) 2nd Constantin Popa (Miami) Troy Brown (Providence) 2nd Don Reid (Georgetown) 2nd

1994

Round Player (School)

Eric Mobley (Pittsburgh) 1st 1st Dickey Simpkins (Providence) Bill Curley (Boston College) 1st 2nd Howard Eisley (Boston College) Michael Smith (Providence) 2nd 2nd Shawnelle Scott (St. John's)

Donyell Marshall (Connecticut)

1993

Round Player (School)

Terry Dehere (Seton Hall) Luther Wright (Seton Hall) 1st Scott Burrell (Connecticut) 1st Conrad McRae (Syracuse) 2nd

1992

Round Player (School)

Alonzo Mourning (Georgetown) 1st Malik Sealy (St. John's) 1st Dave Johnson (Syracuse) 1st Chris Smith (Connecticut) 2nd Robert Werdann (St. John's) 2nd Darren Morningstar (Pittsburgh) 2nd

1991

Round Player (School)

Billy Owens (Syracuse) 1st Dikembe Mutombo (Georgetown) 1st 1st Anthony Avent (Seton Hall) Eric Murdock (Providence) 1st 1st LeRon Ellis (Syracuse)

1990

Round Player (School)

Derrick Coleman (Syracuse) 1st 1st Tate George (Connecticut) Jayson Williams (St. John's) 1st 2nd Abdul Shamsid-Deen (Providence)

1989

Round Player (School)

Dana Barros (Boston College) 1st John Morton (Seton Hall) Sherman Douglas (Syracuse) 2nd Cliff Robinson (Connecticut) 2nd Doug West (Villanova) 2nd

1988

Round Player (School)

Charles Smith (Pittsburgh) 1st Rony Seikaly (Syracuse) 1st Mark Bryant (Seton Hall) 1st Jerome Lane (Pittsburgh) 1st Shelton Jones (St. John's)

Drafted by:

Boston Celtics Vancouver Grizzlies Cleveland Cavaliers Los Angeles Clippers Atlanta Hawks **Detroit Pistons**

Drafted by:

Minnesota Timberwolves Milwaukee Bucks Chicago Bulls San Antonio Spurs Minnesota Timberwolves Sacramento Kings Portland Trail Blazers

Drafted by:

Los Angeles Clippers Utah Jazz Charlotte Hornets Washington Bullets

Drafted by:

Charlotte Hornets Indiana Pacers Portland Trail Blazers Minnesota Timberwolves Denver Nuggets **Boston Celtics**

Drafted by:

Sacramento Kings Denver Nuggets Atlanta Hawks Utah Jazz Los Angeles Clippers

Drafted by:

New Jersey Nets New Jersey Nets Phoenix Suns Dallas Mavericks

Drafted by:

Seattle Supersonics Cleveland Cavaliers Miami Heat Portland Trail Blazers Minnesota Timberwolves

Drafted by:

Philadelphia 76ers Miami Heat Portland Trail Blazers Denver Nuggets San Antonio Spurs

Othella Harrington (Georgetown)

Doron Sheffer (Connecticut)

NBA Draft Selections

1987

Round Player (School)

Reggie Williams (Georgetown) Mark Jackson (St. John's) 1st 3rd Willie Glass (St. John's) Billy Donovan (Providence) 3rd 6th Howard Triche (Syracuse) Harold Jensen (Villanova) 6th

1986

Round Player (School)

Dwayne Washington (Syracuse) Walter Berry (St. John's) 1st 1st Harold Pressley (Villanova) 2nd Rafael Addison (Syracuse) David Wingate (Georgetown) 2nd 2nd Michael Jackson (Georgetown) 3rd Wendell Alexis (Syracuse) 3rd Ron Rowan (St. John's) Dominic Pressley (Boston College) 5th 5th Earl Kelley (Connecticut) 6th Chuck Everson (Villanova) Andre McCloud (Seton Hall) 6th

Ralph Dalton (Georgetown)

Drafted by:

Utah Jazz

Drafted by:

Los Angeles Clippers

New York Knicks

New York Knicks

New Jersey Nets

Portland Trail Blazers

Cleveland Cavaliers

Los Angeles Lakers

Sacramento Kings Phoenix Suns Philadelphia 76ers New York Knicks Golden State Warriors Philadelphia 76ers Seattle Supersonics San Antonio Spurs Utah Jazz Philadelphia 76ers Cleveland Cavaliers

7th 1985

Round Player (School)

Patrick Ewing (Georgetown) Chris Mullin (St. John's) 1st 1st Ed Pinckney (Villanova) Bill Wennington (St. John's) 1st 2nd Bill Martin (Georgetown) Dwayne McClain (Villanova) 2nd 3rd Michael Adams (Boston College) 5th Ray Knight (Providence) 6th Stu Primus (Boston College) 7th

Golden State Warriors Phoenix Suns

Gary McLain (Villanova)

Otis Thorpe (Providence)

1984

Round Player (School)

2nd Jay Murphy (Boston College) Jeff Allen (St. John's) 3rd Gene Smith (Georgetown) 5th 6th Clyde Vaughan (Pittsburgh) 7th Sean Kerins (Syracuse) 8th Frank Dobbs (Villanova) 9th Fred Brown (Georgetown) 10th Martin Clark (Boston College)

Drafted by:

Drafted by:

New York Knicks

Dallas Mavericks

Indiana Pacers

Indiana Pacers

Sacramento Kings

Milwaukee Bucks

Indiana Pacers

New Jersey Nets

Kansas City Kings Golden State Warriors Kansas City Kings Indiana Pacers Indiana Pacers New Jersey Nets Philadelphia 76ers Atlanta Hawks Philadelphia 76ers

1983

8th

Round Player (School)

Leo Rautins (Syracuse) 1st 2nd Stewart Granger (Villanova) John Garris (Boston College) 2nd 2nd David Russell (St. John's) 2nd Kevin Williams (St. John's) Erich Santifer (Syracuse) 3rd John Pinone (Villanova) 3rd 3rd Bruce Kuczenski (Connecticut) 3rd Billy Goodwin (St. John's) 4th Ron Crevier (Boston College) Ron Jackson (Providence) 7th 7th Tony Bruin (Syracuse) Mike Mulquin (Villanova) 7th 8th Trent Johnson (Pittsburgh)

Bob Kelly (St. John's)

Drafted by:

Philadelphia 76ers Cleveland Cavaliers **Cleveland Cavaliers Denver Nuggets** San Antonio Spurs Detroit Pistons Atlanta Hawks New Jersey Nets Milwaukee Bucks Chicago Bulls Boston Celtics Philadelphia 76ers Phoenix Suns **Boston Celtics** Milwaukee Bucks

1982

Round Player (School)

John Bagley (Boston College) Eric Floyd (Georgetown) 1st Corny Thompson (Connecticut) 3rd Chuck Aleksinas (Connecticut) 4th 4th Eric Smith (Georgetown) 5th Mike McKay (Connecticut) 5th Aaron Howard (Villanova) 5th Howard McNeil (Seton Hall) 8th Dan Callandrillo (Seton Hall) 9th Ed Spriggs (Georgetown)

1981

Round Player (School)

Dan Schayes (Syracuse) 1st 3rd Wayne McKoy (St. John's) Eddie Moss (Syracuse) 4th 4th Alex Bradley (Villanova) Tom Sienkiewicz (Villanova) 7th 8th Curtis Redding (St. John's) 8th Frank Gilroy (St. John's) Rudy Williams (Providence) 9th 10th Mike Frazier (Georgetown)

1980

Round Player (School)

John Duren (Georgetown) 1st Craig Shelton (Georgetown) 2nd 2nd Louis Orr (Syracuse) 2nd Roosevelt Bouie (Syracuse) 6th Bernard Rencher (St. John's) Al Dutch (Georgetown) 8th John Nolan (Providence)

Drafted by:

Cleveland Cavaliers New Jersey Nets Dallas Mavericks Chicago Bulls Portland Trail Blazers Utah Jazz New York Knicks Los Angeles Lakers Houston Rockets **Boston Celtics**

Drafted by:

Utah Jazz New York Knicks Dallas Mavericks New York Knicks Seattle Supersonics **Denver Nuggets** Philadelphia 76ers New Jersey Nets Atlanta Hawks

Drafted by:

Utah Jazz Atlanta Hawks Indiana Pacers Dallas Mavericks Chicago Bulls Seattle Supersonics Boston Celtics



Attendance History



BIG EAST TOTAL ATTENDANCE: ALL HOME GAMES

(CONFERENCE AND NON-CONFERENCE)

BUTLER

	Total	Avg.	Games
2014	116,816	7,788	(15 games) — 59th
2015	117,970	7,373	(16 games) — 66th
2016	130,637	8,164	(16 games) — 58th

CREIGHTON AV

	lotal	Avg.	Games
2014	286,329	17,896	(16 games) — 5th
2015	289,808	17,048	(17 games) — 6th
2016	302,887	15,941	(19 games) — 10th

DEPAUL.

DEFE	DEFAUL				
	Total	Avg.	Games		
2006	138,560	9,897	(14 games) — 43rd		
2007	162,320	10,145	(16 games) — 44th		
2008	138,927	9,262	(15 games) — 54th		
2009	130,380	8,149	(16 games) — 65th		
2010	126,760	8,451	(15 games) — 59th		
2011	130,486	7,676	(17 games) — 67th		
2012	123,832	7,740	(16 games) — 67th		
2013	130,574	7,681	(17 games) — 63rd		
2013	130,574	7,681	(17 games) — 63rd		
2014	108,178	6,363	(17 games) — 80th		
2015	99,805	6,238	(16 games) — 83rd		
2016	77,190	5,513	(14 games) — 95th		

GEORGETOWN

	Total	Avg.	Games
1979	43,439	2,896	(15 games)
1980	60,911	3,583	(17 games)
1981	54,566	4,197	(13 games)
1982	146,047	8,591	(17 games) — 45th
1983	179,043	11,936	(14 games) — 14th
1984	134,180	8,386	(16 games) — 45th
1985	174,128	10,883	(16 games) — 26th
1986	119,065	9,159	(13 games) — 35th
1987	139,479	8,717	(16 games) — 40th
1988	128,405	9,172	(14 games) — 41st
1989	173,424	12,387	(14 games) — 22nd
1990	176,920	12,637	(14 games) — 25th
1991	173,906	12,422	(14 games) — 27th
1992	132,284	10,176	(13 games) — 37th
1993	135,861	8,491	(16 games) — 52nd
1994	125,756	8,983	(14 games) — 45th
1995	159,020	12,232	(13 games) — 28th
1996	201,659	12,604	(16 games) — 27th
1997	130,077	9,291	(14 games) — 49th
1998	160,482	10,030	(16 games) — 38th
1999	131,256	8,750	(15 games) — 52nd
2000	131,889	7,758	(17 games) — 66th
2001	139,121	8,695	(16 games) — 56th
2002	139,304	8,194	(17 games) — 55th
2003	149,526	8,796	(17 games) — 50th
2004	134,890	8,431	(16 games) — 60th
2005	133,230	7,837	(17 games) — 69th
2006	143,983	10,284	(14 games) — 40th
2007	177,501	10,441	(17 games) — 41st
2008	207,286	12,955	(16 games) — 24th
2009	205,224	12,827	(16 games) — 26th
2010	192,638	12,040	(16 games) — 29th
2011	177,448	12,675	(14 games) — 25th
2012	180,530	11,283	(16 games) — 35th
2013	185,490	10,911	(17 games) — 33rd
2014	138,724	8,670	(16 games) — 51st
2015	154,076	9,630	(16 games) — 45th
2016	150,945	8,870	(17 games) — 51st

MARQUETTE

	Total	Avg.	Games
2006	223,983	13,999	(16 games) — 18th
2007	306,893	15,345	(20 games) — 14th
2008	276,064	16,239	(17 games) — 14th
2009	291,596	16,200	(18 games) — 10th
2010	265,484	15,617	(17 games) — 10th
2011	280,545	15,586	(18 games) — 11th
2012	242,205	15,138	(16 games) — 13th
2013	240,530	15,033	(16 games) — 15th
2014	245,232	15,237	(16 games) — 56th
2015	232,161	13,657	(17 games) — 22nd
2016	252,858	13,308	(19 games) — 21st

PROVIDENCE

PROVIDENCE			
	Total	Avg.	Games
1979	111,844	7,989	(14 games) — 49th
1980	124,983	7,811	(16 games) — 52nd
1981	123,877	7,055	(16 games) — 60th
1982	102,563	6,410	(16 games) — 68th
1983	96,023	6,859	(14 games)
1984	128,766	7,154	(18 games)
1985	108,182	7,212	(15 games)
1986	159,494	7,595	(21 games) — 57th
1987	156,673	9,216	(17 games) — 38th
1988	170,102	10,006	(17 games) — 37th
1989	179,093	10,535	(17 games) — 33rd
1990	182,447	10,732	(17 games) — 30th
1991	211,498	10,525	(20 games) — 33rd
1992	172,476	10,750	(20 games) — 33rd (16 games) — 32nd (19 games) — 35th
1993	203,484	10,710	(19 games) — 35th
1994	151,504	10,822	(14 games) — 36th
1995	187,684	10,427	(18 games) — 38th
1996	168,554	10,535	(16 games) — 37th
1997	165,447	11,030	(15 games) — 33rd
1998	142,778	10,198	(14 games) — 36th (15 games) — 38th
1999	150,022	10,001	(15 games) — 38th
2000	132,049	8,253	(16 games) — 59th
2001	151,037	9,440	(16 games) — 49th
2002	130,000	8,125	(16 games) — 59th
2003	157,985	8,777	(18 games) — 52nd
2004	151,451	10,818	(14 games) — 44th
2005	164,235	9,660	(17 games) — 47th (16 games) — 64th
2006	133,583	8,349	(19 games) — 64th
2007	159,798	8,410	(19 games) — 68th
2008	127,907	8,527	(15 games) — 64th (18 games) — 64th
2009 2010	149,585	8,310	
2010	140,920 133,815	8,289 7,043	(17 games) — 61st
2011	134,007	7,043 7,883	(19 games) — 76th (17 games) — 63rd
2012	134,007	7,003 7,772	(18 games) — 60th
2013	133,548	8,347	(16 games) — 56th
2014	146,444	8,614	(17 games) — 52nd
2015	164,954	9,703	(17 games) — 321d (17 games) — 44th
2010	104,554	3,703	(17 gailles) — 44til

ST. JOHN'S

ST. JUHN'S				
	Total	Avg.	Games	
1979	54,940	3,232	(17 games)	
1980	73,920	4,620	(16 games)	
1981	74,625	5,330	(14 games)	
1982	85,935	6,610	(13 games)	
1983	95,942	7,380	(13 games)	
1984	90,989	6,066	(15 games)	
1985	118,412	9,109	(13 games) — 38th	
1986	111,278	7,948	(14 games) — 50th	
1987	129,881	8,659	(15 games) — 42nd	
1988	121,597	8,686	(14 games) — 45th	
1989	109,163	7,278	(15 games)	
1990	154,301	8,121	(19 games) — 62nd	
1991	131,093	9,364	(14 games) — 46th	
1992	152,064	10,138	(14 games) — 46th (15 games) — 35th (12 games) — 38th	
1993	113,365	9,447	(12 games) — 38th	
1994	130,922	8,728	(15 games) — 48th	
1995	140,295	10,792	(13 games) — 36th	
1996	110,300	8,485	(13 games) — 56th	
1997	119,664	9,205	(13 games) — 51st (13 games) — 56th (18 games) — 46th	
1998	105,910	8,147	(13 games) — 56th	
1999	166,838	9,269	(18 games) — 46th	
2000	150,252	10,732	(14 games) — 34th	
2001	157,129	11,224	(14 games) — 30th	
2002	139,484	9,299	(15 games) — 46th	
2003	129,384	8,087	(16 games) — 60th (13 games) — 77th (14 games) — 86th	
2004	89,042	6,849	(13 games) — 77th	
2005	87,417	6,244	(14 games) — 86th	
2006	99,355	5,844	(17 games) — 91st	
2007	131,477	6,920	(19 games) — 80th	
2008	94,183	5,886	(16 games) — 97th	
2009	108,350	5,418	(20 games) — 100th	
2010	103,820	6,107	(17 games) — 88th (15 games) — 57th	
2011	126,466	8,431	(15 games) — 5/th	
2012	168,560	8,428	(20 games) — 54th	
2013	124,608	7,330	(17 games) — 70th	
2014	148,614	7,431	(20 games) — 66th	
2015	156,732	7,463	(21 games) — 65th	
2016	125,002	6,944	(18 games) — 71st	

Attendance History

Total Avg. Games 1979 25,366 2,537 (10 games) 1980 30,996 2,384 (13 games) 1981 29,285 2,440 (12 games) 1982 30,233 2,519 (12 games) 1983 47,363 3,947 (12 games) 1984 57,788 4,128 (14 games) 1985 49,024 3,771 (13ß games) 1986 56,372 4,027 (14 games) 1988 101,035 6,315 (16 games) 1989 137,750 9,184 (15 games) 48th 1990 135,275 10,405 (13 games) 33rd 1991 167,844 10,496 (16 games) 25th 1993 247,924 13,774 (18 games) 27td 1995 171,682 10,099 (17 games) 40th 1996 146,831 9,789 (15 games) 59th 1999 132,506 9,735	SETON HALL				
1980 30,996 2,384 (13 games) 1981 29,285 2,440 (12 games) 1982 30,233 2,519 (12 games) 1983 47,363 3,947 (12 games) 1984 57,788 4,128 (14 games) 1985 49,024 3,771 (13ß games) 1986 56,372 4,027 (14 games) 1988 101,035 6,315 (16 games) 1989 137,750 9,184 (15 games) — 48th 1990 135,275 10,405 (13 games) — 33rd 1991 167,844 10,496 (16 games) — 36th 1992 206,165 12,885 (16 games) — 25th 1993 247,924 13,774 (18 games) — 23rd 1995 171,682 10,099 (17 games) — 40th 1996 146,831 9,789 (15 games) — 58th 1997 134,747 7,926 (17 games) — 59th 1999 132,506 9,735 (15 games) — 51st		Total	Avg.	Games	
1981 29,285 2,440 (12 games) 1982 30,233 2,519 (12 games) 1983 47,363 3,947 (12 games) 1984 57,788 4,128 (14 games) 1985 49,024 3,771 (13ß games) 1986 56,372 4,027 (14 games) 1987 75,535 4,721 (16 games) 1988 101,035 6,315 (16 games) 1989 137,750 9,184 (15 games) — 48th 1990 135,275 10,405 (13 games) — 33rd 1991 167,844 10,496 (16 games) — 36th 1992 206,165 12,885 (16 games) — 25th 1993 247,924 13,774 (18 games) — 23rd 1995 171,682 10,099 (17 games) — 40th 1996 146,831 9,789 (15 games) — 58th 1999 132,506 9,735 (15 games) — 59th 1999 132,506 9,735 (15 games) — 52nd	1979	25,366	2,537	(10 games)	
1982 30,233 2,519 (12 games) 1983 47,363 3,947 (12 games) 1984 57,788 4,128 (14 games) 1985 49,024 3,771 (13ß games) 1986 56,372 4,027 (14 games) 1987 75,535 4,721 (16 games) 1988 101,035 6,315 (16 games) 1989 137,750 9,184 (15 games) — 38th 1990 135,275 10,405 (13 games) — 33rd 1991 167,844 10,496 (16 games) — 36th 1992 206,165 12,885 (16 games) — 25th 1993 247,924 13,774 (18 games) — 23rd 1995 171,682 10,099 (17 games) — 40th 1996 146,831 9,789 (15 games) — 58th 1999 132,506 9,735 (15 games) — 59th 1999 132,506 9,735 (15 games) — 52nd 2001 173,407 10,838 (16 games) — 54th	1980		2,384	(13 games)	
1983 47,363 3,947 (12 games) 1984 57,788 4,128 (14 games) 1985 49,024 3,771 (13ß games) 1986 56,372 4,027 (14 games) 1987 75,535 4,721 (16 games) 1988 101,035 6,315 (16 games) 1989 137,750 9,184 (15 games) — 48th 1990 135,275 10,405 (13 games) — 33rd 1991 167,844 10,496 (16 games) — 36th 1992 206,165 12,885 (16 games) — 25th 1993 247,924 13,774 (18 games) — 25th 1994 195,433 13,029 (15 games) — 23rd 1995 171,682 10,099 (17 games) — 40th 1996 146,831 9,789 (15 games) — 58th 1999 132,506 9,735 (15 games) — 51st 2000 139,340 8,709 (16 games) — 52nd 2001 173,407 10,838 (16 game	1981				
1984 57,788 4,128 (14 games) 1985 49,024 3,771 (13ß games) 1986 56,372 4,027 (14 games) 1987 75,535 4,721 (16 games) 1988 101,035 6,315 (16 games) 1989 137,750 9,184 (15 games) 48th 1990 135,275 10,405 (13 games) 33rd 1991 167,844 10,496 (16 games) 36th 1992 206,165 12,885 (16 games) 25th 1993 247,924 13,774 (18 games) 25th 1994 195,433 13,029 (15 games) 23rd 1995 171,682 10,099 (17 games) 40th 1996 146,831 9,789 (15 games) 58th 1997 134,747 7,926 (17 games) 58th 1998 118,851 7,923 (15 games) 51st 2000 139,340 <t< td=""><td>1982</td><td></td><td>2,519</td><td></td></t<>	1982		2,519		
1985 49,024 3,771 (13ß games) 1986 56,372 4,027 (14 games) 1987 75,535 4,721 (16 games) 1988 101,035 6,315 (16 games) 1989 137,750 9,184 (15 games) — 48th 1990 135,275 10,405 (13 games) — 33rd 1991 167,844 10,496 (16 games) — 35th 1992 206,165 12,885 (16 games) — 25th 1993 247,924 13,774 (18 games) — 23rd 1994 195,433 13,029 (15 games) — 23rd 1995 171,682 10,099 (15 games) — 23rd 1995 171,682 10,099 (15 games) — 43rd 1997 134,747 7,926 (17 games) — 58th 1998 118,851 7,923 (15 games) — 59th 1999 132,506 9,735 (15 games) — 51st 2000 139,340 8,709 (16 games) — 52nd 2001 173,407 10,838	1983	,	3,947	(12 games)	
1986 56,372 4,027 (14 games) 1987 75,535 4,721 (16 games) 1988 101,035 6,315 (16 games) 1989 137,750 9,184 (15 games) — 48th 1990 135,275 10,405 (13 games) — 33rd 1991 167,844 10,496 (16 games) — 36th 1992 206,165 12,885 (16 games) — 25th 1993 247,924 13,774 (18 games) — 17th 1994 195,433 13,029 (15 games) — 23rd 1995 171,682 10,099 (17 games) — 40th 1996 146,831 9,789 (15 games) — 58th 1997 134,747 7,926 (17 games) — 59th 1999 132,506 9,735 (15 games) — 51st 2000 139,340 8,709 (16 games) — 52nd 2001 173,407 10,838 (16 games) — 54th 2002 108,438 8,341 (13 games) — 55th 2003 122,115 7,632 <td></td> <td></td> <td>,</td> <td>•</td>			,	•	
1987 75,535 4,721 (16 games) 1988 101,035 6,315 (16 games) 1989 137,750 9,184 (15 games) — 48th 1990 135,275 10,405 (13 games) — 33rd 1991 167,844 10,496 (16 games) — 36th 1992 206,165 12,885 (16 games) — 25th 1993 247,924 13,774 (18 games) — 17th 1994 195,433 13,029 (15 games) — 23rd 1995 171,682 10,099 (17 games) — 40th 1996 146,831 9,789 (15 games) — 43rd 1997 134,747 7,926 (17 games) — 58th 1998 118,851 7,923 (15 games) — 59th 1999 132,506 9,735 (15 games) — 51st 2000 139,340 8,709 (16 games) — 52nd 2001 173,407 10,838 (16 games) — 54th 2002 108,438 8,341 (13 games) — 55th 2005 126,252			,	•	
1988 101,035 6,315 (16 games) 1989 137,750 9,184 (15 games) — 48th 1990 135,275 10,405 (13 games) — 33rd 1991 167,844 10,496 (16 games) — 36th 1992 206,165 12,885 (16 games) — 25th 1993 247,924 13,774 (18 games) — 17th 1994 195,433 13,029 (15 games) — 23rd 1995 171,682 10,099 (17 games) — 40th 1996 146,831 9,789 (15 games) — 43rd 1997 134,747 7,926 (17 games) — 58th 1998 118,851 7,923 (15 games) — 59th 1999 132,506 9,735 (15 games) — 51st 2000 139,340 8,709 (16 games) — 52nd 2001 173,407 10,838 (16 games) — 54th 2002 108,438 8,341 (13 games) — 55th 2003 122,115 7,632 (16 games) — 68th 2004 133,854			,	•	
1989 137,750 9,184 (15 games) — 48th 1990 135,275 10,405 (13 games) — 33rd 1991 167,844 10,496 (16 games) — 36th 1992 206,165 12,885 (16 games) — 25th 1993 247,924 13,774 (18 games) — 17th 1994 195,433 13,029 (15 games) — 23rd 1995 171,682 10,099 (17 games) — 43rd 1997 134,747 7,926 (17 games) — 58th 1998 118,851 7,923 (15 games) — 59th 1999 132,506 9,735 (15 games) — 51st 2000 139,340 8,709 (16 games) — 52nd 2001 173,407 10,838 (16 games) — 52nd 2001 173,407 10,838 (16 games) — 54th 2002 108,438 8,341 (13 games) — 54th 2003 122,115 7,632 (16 games) — 64th 2004 133,854 8,924 (15 games) — 55th 2005 126,252 7,890 (16 games) — 68th 2006 120,234					
1990 135,275 10,405 (13 games) — 33rd 1991 167,844 10,496 (16 games) — 36th 1992 206,165 12,885 (16 games) — 25th 1993 247,924 13,774 (18 games) — 17th 1994 195,433 13,029 (15 games) — 23rd 1995 171,682 10,099 (17 games) — 40th 1996 146,831 9,789 (15 games) — 58th 1997 134,747 7,926 (17 games) — 59th 1999 132,506 9,735 (15 games) — 59th 1999 132,506 9,735 (15 games) — 51st 2000 139,340 8,709 (16 games) — 52nd 2001 173,407 10,838 (16 games) — 54th 2002 108,438 8,341 (13 games) — 54th 2003 122,115 7,632 (16 games) — 64th 2004 133,854 8,924 (15 games) — 55th 2005 126,252 7,890 (16 games) — 75th 2007 106,169 <td></td> <td></td> <td>,</td> <td></td>			,		
1991 167,844 10,496 (16 games) — 36th 1992 206,165 12,885 (16 games) — 25th 1993 247,924 13,774 (18 games) — 17th 1994 195,433 13,029 (15 games) — 23rd 1995 171,682 10,099 (17 games) — 40th 1996 146,831 9,789 (15 games) — 58th 1997 134,747 7,926 (17 games) — 59th 1998 118,851 7,923 (15 games) — 59th 1999 132,506 9,735 (15 games) — 51st 2000 139,340 8,709 (16 games) — 52nd 2001 173,407 10,838 (16 games) — 52nd 2002 108,438 8,341 (13 games) — 54th 2003 122,115 7,632 (16 games) — 64th 2004 133,854 8,924 (15 games) — 55th 2005 126,252 7,890 (16 games) — 75th 2006 120,234 7,073 (17 games) — 75th 2007 106,169 6,636 (16 games) — 79th 2009 116,799				(15 games) — 48th	
1992 206,165 12,885 (16 games) — 25th 1993 247,924 13,774 (18 games) — 17th 1994 195,433 13,029 (15 games) — 23rd 1995 171,682 10,099 (17 games) — 40th 1996 146,831 9,789 (15 games) — 58th 1998 118,851 7,923 (15 games) — 59th 1999 132,506 9,735 (15 games) — 51st 2000 139,340 8,709 (16 games) — 52nd 2001 173,407 10,838 (16 games) — 54th 2002 108,438 8,341 (13 games) — 54th 2003 122,115 7,632 (16 games) — 64th 2004 133,854 8,924 (15 games) — 55th 2005 126,252 7,890 (16 games) — 68th 2006 120,234 7,073 (17 games) — 75th 2007 106,169 6,636 (16 games) — 74th 2009 116,799 7,300 (16 games) — 74th 2010 127,848		,	,	(13 games) — 33rd	
1993 247,924 13,774 (18 games) — 17th 1994 195,433 13,029 (15 games) — 23rd 1995 171,682 10,099 (17 games) — 40th 1996 146,831 9,789 (15 games) — 58th 1997 134,747 7,926 (17 games) — 59th 1999 132,506 9,735 (15 games) — 59th 1999 132,506 9,735 (15 games) — 52nd 2000 139,340 8,709 (16 games) — 52nd 2001 173,407 10,838 (16 games) — 54th 2002 108,438 8,341 (13 games) — 54th 2003 122,115 7,632 (16 games) — 64th 2004 133,854 8,924 (15 games) — 55th 2005 126,252 7,890 (16 games) — 68th 2006 120,234 7,073 (17 games) — 75th 2007 106,169 6,636 (16 games) — 79th 2009 116,799 7,300 (16 games) — 74th 2010 127,848 7,103 (18 games) — 75th 2011 119,060		,	,		
1994 195,433 13,029 (15 games) — 23rd 1995 171,682 10,099 (17 games) — 40th 1996 146,831 9,789 (15 games) — 58th 1997 134,747 7,926 (17 games) — 58th 1998 118,851 7,923 (15 games) — 59th 1999 132,506 9,735 (15 games) — 51st 2000 139,340 8,709 (16 games) — 52nd 2001 173,407 10,838 (16 games) — 34th 2002 108,438 8,341 (13 games) — 54th 2003 122,115 7,632 (16 games) — 64th 2004 133,854 8,924 (15 games) — 55th 2005 126,252 7,890 (16 games) — 68th 2006 120,234 7,073 (17 games) — 75th 2007 106,169 6,636 (16 games) — 83rd 2008 122,834 7,226 (17 games) — 79th 2010 127,848 7,103 (18 games) — 75th 2011 119,060 7,937 (15 games) — 62nd 2012 124,935 <		,			
1996 146,831 9,789 (15 games) — 43rd 1997 134,747 7,926 (17 games) — 58th 1998 118,851 7,923 (15 games) — 59th 1999 132,506 9,735 (15 games) — 51st 2000 139,340 8,709 (16 games) — 52nd 2001 173,407 10,838 (16 games) — 34th 2002 108,438 8,341 (13 games) — 54th 2003 122,115 7,632 (16 games) — 64th 2004 133,854 8,924 (15 games) — 55th 2005 126,252 7,890 (16 games) — 68th 2006 120,234 7,073 (17 games) — 75th 2007 106,169 6,636 (16 games) — 83rd 2008 122,834 7,226 (17 games) — 79th 2009 116,799 7,300 (16 games) — 75th 2011 119,060 7,937 (15 games) — 75th 2011 119,060 7,937 (15 games) — 75th 2012 124,935 6,941 (18 games) — 75th 2013 119,588 <td< td=""><td></td><td></td><td></td><td>(18 games) — 1/th</td></td<>				(18 games) — 1/th	
1996 146,831 9,789 (15 games) — 43rd 1997 134,747 7,926 (17 games) — 58th 1998 118,851 7,923 (15 games) — 59th 1999 132,506 9,735 (15 games) — 51st 2000 139,340 8,709 (16 games) — 52nd 2001 173,407 10,838 (16 games) — 34th 2002 108,438 8,341 (13 games) — 54th 2003 122,115 7,632 (16 games) — 64th 2004 133,854 8,924 (15 games) — 55th 2005 126,252 7,890 (16 games) — 68th 2006 120,234 7,073 (17 games) — 75th 2007 106,169 6,636 (16 games) — 83rd 2008 122,834 7,226 (17 games) — 79th 2009 116,799 7,300 (16 games) — 75th 2011 119,060 7,937 (15 games) — 75th 2011 119,060 7,937 (15 games) — 75th 2012 124,935 6,941 (18 games) — 75th 2013 119,588 <td< td=""><td></td><td>,</td><td></td><td>(15 games) — 23rd</td></td<>		,		(15 games) — 23rd	
1997 134,747 7,926 (17 games) — 58th 1998 118,851 7,923 (15 games) — 59th 1999 132,506 9,735 (15 games) — 51st 2000 139,340 8,709 (16 games) — 52nd 2001 173,407 10,838 (16 games) — 34th 2002 108,438 8,341 (13 games) — 54th 2003 122,115 7,632 (16 games) — 64th 2004 133,854 8,924 (15 games) — 55th 2005 126,252 7,890 (16 games) — 68th 2006 120,234 7,073 (17 games) — 75th 2007 106,169 6,636 (16 games) — 83rd 2008 122,834 7,226 (17 games) — 79th 2009 116,799 7,300 (16 games) — 75th 2011 119,060 7,937 (15 games) — 75th 2011 119,060 7,937 (15 games) — 75th 2012 124,935 6,941 (18 games) — 76th 2013 119,588 7,035 (17 games) — 72nd 2014 114,056 <td< td=""><td></td><td></td><td></td><td>(17 games) — 40th</td></td<>				(17 games) — 40th	
1998 118,851 7,923 (15 games) — 59th 1999 132,506 9,735 (15 games) — 51st 2000 139,340 8,709 (16 games) — 52nd 2001 173,407 10,838 (16 games) — 34th 2002 108,438 8,341 (13 games) — 54th 2003 122,115 7,632 (16 games) — 64th 2004 133,854 8,924 (15 games) — 55th 2005 126,252 7,890 (16 games) — 68th 2006 120,234 7,073 (17 games) — 75th 2007 106,169 6,636 (16 games) — 79th 2008 122,834 7,226 (17 games) — 79th 2010 127,848 7,103 (18 games) — 75th 2011 119,060 7,937 (15 games) — 62nd 2012 124,935 6,941 (18 games) — 76th 2013 119,588 7,035 (17 games) — 72nd 2014 114,056 6,336 (18 games) — 81st		,	,	(15 games) — 43rd	
1999 132,506 9,735 (15 games) — 51st 2000 139,340 8,709 (16 games) — 52nd 2001 173,407 10,838 (16 games) — 34th 2002 108,438 8,341 (13 games) — 54th 2003 122,115 7,632 (16 games) — 64th 2004 133,854 8,924 (15 games) — 55th 2005 126,252 7,890 (16 games) — 68th 2006 120,234 7,073 (17 games) — 75th 2007 106,169 6,636 (16 games) — 83rd 2008 122,834 7,226 (17 games) — 79th 2009 116,799 7,300 (16 games) — 75th 2010 127,848 7,103 (18 games) — 75th 2011 119,060 7,937 (15 games) — 62nd 2012 124,935 6,941 (18 games) — 76th 2013 119,588 7,035 (17 games) — 72nd 2014 114,056 6,336 (18 games) — 81st					
2000 139,340 8,709 (16 games) — 52nd 2001 173,407 10,838 (16 games) — 34th 2002 108,438 8,341 (13 games) — 54th 2003 122,115 7,632 (16 games) — 64th 2004 133,854 8,924 (15 games) — 55th 2005 126,252 7,890 (16 games) — 68th 2006 120,234 7,073 (17 games) — 75th 2007 106,169 6,636 (16 games) — 83rd 2008 122,834 7,226 (17 games) — 79th 2009 116,799 7,300 (16 games) — 74th 2010 127,848 7,103 (18 games) — 75th 2011 119,060 7,937 (15 games) — 62nd 2012 124,935 6,941 (18 games) — 76th 2013 119,588 7,035 (17 games) — 72nd 2014 114,056 6,336 (18 games) — 81st					
2002 108,438 8,341 (13 games) — 54th 2003 122,115 7,632 (16 games) — 64th 2004 133,854 8,924 (15 games) — 55th 2005 126,252 7,890 (16 games) — 68th 2006 120,234 7,073 (17 games) — 75th 2007 106,169 6,636 (16 games) — 83rd 2008 122,834 7,226 (17 games) — 79th 2009 116,799 7,300 (16 games) — 75th 2010 127,848 7,103 (18 games) — 75th 2011 119,060 7,937 (15 games) — 62nd 2012 124,935 6,941 (18 games) — 76th 2013 119,588 7,035 (17 games) — 72nd 2014 114,056 6,336 (18 games) — 81st					
2002 108,438 8,341 (13 games) — 54th 2003 122,115 7,632 (16 games) — 64th 2004 133,854 8,924 (15 games) — 55th 2005 126,252 7,890 (16 games) — 68th 2006 120,234 7,073 (17 games) — 75th 2007 106,169 6,636 (16 games) — 83rd 2008 122,834 7,226 (17 games) — 79th 2009 116,799 7,300 (16 games) — 75th 2010 127,848 7,103 (18 games) — 75th 2011 119,060 7,937 (15 games) — 62nd 2012 124,935 6,941 (18 games) — 76th 2013 119,588 7,035 (17 games) — 72nd 2014 114,056 6,336 (18 games) — 81st				(16 games) — 3211u	
2003 122,115 7,632 (16 games) — 64th 2004 133,854 8,924 (15 games) — 55th 2005 126,252 7,890 (16 games) — 68th 2006 120,234 7,073 (17 games) — 75th 2007 106,169 6,636 (16 games) — 83rd 2008 122,834 7,226 (17 games) — 79th 2009 116,799 7,300 (16 games) — 74th 2010 127,848 7,103 (18 games) — 75th 2011 119,060 7,937 (15 games) — 62nd 2012 124,935 6,941 (18 games) — 77th 2013 119,588 7,035 (17 games) — 72nd 2014 114,056 6,336 (18 games) — 81st		,		(10 gaines) — 54th	
2004 133,854 8,924 (15 games) — 55th 2005 126,252 7,890 (16 games) — 68th 2006 120,234 7,073 (17 games) — 75th 2007 106,169 6,636 (16 games) — 83rd 2008 122,834 7,226 (17 games) — 79th 2010 127,848 7,103 (18 games) — 75th 2011 119,060 7,937 (15 games) — 62nd 2012 124,935 6,941 (18 games) — 72nd 2013 119,588 7,035 (17 games) — 72nd 2014 114,056 6,336 (18 games) — 81st		,	,		
2005 126,252 7,890 (16 games) — 68th 2006 120,234 7,073 (17 games) — 75th 2007 106,169 6,636 (16 games) — 83rd 2008 122,834 7,226 (17 games) — 79th 2009 116,799 7,300 (16 games) — 74th 2010 127,848 7,103 (18 games) — 75th 2011 119,060 7,937 (15 games) — 62nd 2012 124,935 6,941 (18 games) — 76th 2013 119,588 7,035 (17 games) — 72nd 2014 114,056 6,336 (18 games) — 81st		,	,		
2006 120,234 7,073 (17 games) — 75th 2007 106,169 6,636 (16 games) — 83rd 2008 122,834 7,226 (17 games) — 79th 2009 116,799 7,300 (16 games) — 74th 2010 127,848 7,103 (18 games) — 75th 2011 119,060 7,937 (15 games) — 62nd 2012 124,935 6,941 (18 games) — 76th 2013 119,588 7,035 (17 games) — 72nd 2014 114,056 6,336 (18 games) — 81st					
2008 122,834 7,226 (17 games) — 79th 2009 116,799 7,300 (16 games) — 74th 2010 127,848 7,103 (18 games) — 75th 2011 119,060 7,937 (15 games) — 62nd 2012 124,935 6,941 (18 games) — 76th 2013 119,588 7,035 (17 games) — 72nd 2014 114,056 6,336 (18 games) — 81st				(10 games) — 75th	
2008 122,834 7,226 (17 games) — 79th 2009 116,799 7,300 (16 games) — 74th 2010 127,848 7,103 (18 games) — 75th 2011 119,060 7,937 (15 games) — 62nd 2012 124,935 6,941 (18 games) — 76th 2013 119,588 7,035 (17 games) — 72nd 2014 114,056 6,336 (18 games) — 81st				(16 games) — 83rd	
2009 116,799 7,300 (16 games) — 74th 2010 127,848 7,103 (18 games) — 75th 2011 119,060 7,937 (15 games) — 62nd 2012 124,935 6,941 (18 games) — 76th 2013 119,588 7,035 (17 games) — 72nd 2014 114,056 6,336 (18 games) — 81st			,	(17 games) — 79th	
2010 127,848 7,103 (18 games) — 75th 2011 119,060 7,937 (15 games) — 62nd 2012 124,935 6,941 (18 games) — 76th 2013 119,588 7,035 (17 games) — 72nd 2014 114,056 6,336 (18 games) — 81st		,	,	(16 games) — 74th	
2011 119,060 7,937 (15 games) — 62nd 2012 124,935 6,941 (18 games) — 76th 2013 119,588 7,035 (17 games) — 72nd 2014 114,056 6,336 (18 games) — 81st			,		
2012 124,935 6,941 (18 games) — 76th 2013 119,588 7,035 (17 games) — 72nd 2014 114,056 6,336 (18 games) — 81st				•	
2013 119,588 7,035 (17 games) — 72nd 2014 114,056 6,336 (18 games) — 81st				•	
2014 114,056 6,336 (18 games) — 81st				(17 games) — 72nd	
2015 113,804 7,587 (15 games) — 63rd				(18 games) — 81st	
				(15 games) — 63rd	
2016 113,125 7,070 (16 games) — 67th	2016	113,125	7,070		

VILL	ANOVA		
1979 1980 1981 1982 1983 1984 1985 1986 1987 1988 1989 1990 1991 1992 1993 1994 1995 1996 1997 1998 1999 2000 2001 2002 2003 2004 2005 2006 2007 2008 2010 2011 2012 2013 2014 2015 2016	Total 11,467 16,170 84,067 75,918 123,973 105,352 91,963 100,166 117,734 105,565 116,663 110,540 111,693 79,470 89,368 91,924 104,693 130,392 149,558 117,472 128,106 134,025 109,473 139,173 111,593 111,731 132,162 126,643 149,884 147,570 159,876 153,105 178,692 133,839 128,345 143,092 154,219 129,916	Avg. 2,293 2,310 5,605 5,423 8,265 7,525 10,218 7,705 7,358 8,120 7,778 8,503 9,308 7,947 6,866 8,053 9,314 9,971 8,540 7,884 7,298 7,325 8,584 7,449 8,260 9,742 10,706 9.838 9,404 10,936 10,511 8,923 8,022 8,943 9,639 8,119	Games (5 games) (7 games) (14 games) (15 games) (14 games) (15 games) (14 games) (9 games) — 32nd (13 games) (16 games) — 60th (13 games) — 55th (15 games) — 55th (15 games) — 63rd (13 games) — 58th (12 games) — 58th (12 games) — 78th (13 games) — 78th (13 games) — 78th (13 games) — 70th (14 games) — 50th (15 games) — 54th (17 games) — 54th (17 games) — 54th (17 games) — 60th (18 games) — 70th (19 games) — 60th (13 games) — 70th (19 games) — 60th (13 games) — 54th (15 games) — 70th (16 games) — 60th (13 games) — 38th (15 games) — 42nd (14 games) — 38th (15 games) — 38th (15 games) — 38th (17 games) — 38th (17 games) — 38th (16 games) — 38th (16 games) — 44th (16 games) — 55th (16 games) — 44th (16 games) — 44th (16 games) — 44th (16 games) — 44th (16 games) — 59th

Games

Avg. 2014 168,127 9,890 (17 games) — 42nd 2015 159,974 9,998 (16 games) — 42nd 2016 164,501 10,281 (16 games) — 41st

XAVIER

Total

BIG EAST				
	Total	Avg.	Games	
1979	519,483	4,557	(114 games)	
1980	546,157	5,302	(103 games) — 11th	
1981	805,362	7,321	(110 games) — 7th	
1982	943,573	8,425	(112 games) — 6th	
1983	1,056,576	9,108		
1984	1,123,689	8,513	(116 games) — 3rd (132 games) — 6th	
1985	1,318,536	9,840	(134 games) — 4th	
1986	1,446,241	10,185	(142 games) — 3rd	
1987	1,470,802	9,871	(149 games) — 5th	
1988	1,527,612	10,912	(140 games) — 4th	
1989	1,767,960	12,109	(146 games) — 2nd	
1990	1,733,171	12,120	(140 games) — 4th (146 games) — 2nd (143 games) — 3rd	
1991	1,678,961	12,345	(136 games) — 2nd	
1992	1,670,977	11,523	(145 games) — 2nd	
1993	1,746,313	10,914	(160 games) — 2nd	
1994	1,661,971	10,863	(152 games) — 4th	
1995	1,623,275	11,195	(145 games) — 4th	
1996	2,023,380	10,219	(198 games) — 4th	
1997	2,029,127	9,803	(207 games) — 4th	
1998	1,902,325	9,559	(199 games) — 4th	
1999	1,903,782	9,425	(202 games) — 5th	
2000	1,955,315	9,052	(216 games) — 5th	
2001	2,039,505	8,867	(230 games) — 7th	
2002	1,953,961	8,533	(229 games) — 6th	
2003	2,107,630	9,409	(224 games) — 6th	
2004	2,184,497	9,296	(235 games) — 6th	
2005	2,100,088	10,396	(202 games) — 4th	
2006	2,814,983	11,039	(255 games) — 4th	
2007	3,259,992	11,164	(292 games) — 3rd	
2008	2,916,656	10,924	(267 games) — 4th	
2009	3,079,561	10,882	(283 games) — 4th	
2010	3,138,877	11,014	(285 games) — 4th	
2011 2012	3,003,173	11,082	(271 games) — 2nd	
2012	3,133,782 2,845,803	10,881 10,699	(288 games) — 4th (266 games) — 2nd	
2013	1,660,570	9,711	(171 games) — 5th	
2014	1,694,688	9,711	(171 games) — 5th	
2015	1,694,688	9,833 9,770	(172 games) — 5th	
2010	1,050,237	3,770	(1/3 gaines) — Stil	

^{*} Season BIG EAST totals include conference tournament



National Polls



FINAL AP POLLS

1980

- 1. DePaul
- 2. Louisville
- 3. LSU
- Kentucky
- Oregon State
- 6. Syracuse
- 7. Indiana
- Maryland
- Notre Dame
- Ohio State
- 11. Georgetown
- 13. St. John's

1981

- 1. DePaul
- 2. Oregon State
- 3. Virginia
- 4. LSU
- 5. Arizona State
- 6. North Carolina
- 7. Indiana
- 8. Kentucky
- 9. Notre Dame
- 10. Utah

1982

- North Carolina 1.
- 2. DePaul
- 3. Virginia
- 4. Oregon State
- 5. Missouri
- 6. Georgetown
- 7. Minnesota
- 8. Idaho
- 9. Memphis State
- 10. Fresno State

1983

- 1. Houston
- 2. Louisville
- 3. St. John's
- 4. Virginia
- 5. Indiana
- 6. UNLV
- 7. UCLA
- 8. North Carolina
- 9. Arkansas
- 10.
- Missouri
- 11. **Boston College**
- 13. Villanova
- 20. Georgetown

1984

- 1. North Carolina
- 2. Georgetown
- 3. Kentucky
- DePaul 4.
- 5. Houston
- 6. Illinois
- 7. Oklahoma 8. Arkansas
- 9. UTEP
- 10. Purdue

[138] 2016-17 BIG EAST Media Guide

1985

- 1. Georgetown
- 2. Michigan
- 3. St. John's
- 4. Oklahoma
- 5. Memphis State
- 6. Georgia Tech
- 7. North Carolina
- 8. Louisiana Tech
- 9. UNLV
- 10. Duke

1986

- 1. Duke
- 2. Kansas
- 3. Kentucky
- 4. St. John's
- 5. Michigan
- Georgia Tech 6.
- 7. Louisville
- North Carolina
- 8. 9. Svracuse
- Notre Dame 10.
- 13. Georgetown

1987

- 1. UNLV
- North Carolina 2.
- 3. Indiana
- 4. Georgetown
- 5. DePaul
- 6. lowa
- 7. Purdue
- 8. Temple
- 9. Alabama
- 10. Syracuse
- 12. Pittsburgh

1988

- 1. **Temple**
- 2. Arizona
- 3. Purdue
- 4. Oklahoma
- 5. Duke
- 6. Kentucky
- 7. North Carolin
- 8. Pittsburgh
- 9. Syracuse
- Michigan 10.

1989

- 1. Arizona
- 2. Georgetown
- Illinois 3.
- 4. Oklahoma
- 5. North Carolina
- 6. Missouri
- 7. Svracuse
- 8. Indiana
- 9. Duke
- 10. Michigan
- Seton Hall

1990

- 1. Oklahoma
- 2. UNLV
- 3. Connecticut
- 4. Michigan State
- 5. Kansas
- 6. Syracuse
- 7. Arkansas
- 8. Georgetown
- 9. Georgia Tech 10. Purdue

1991

- 1. UNLV
- 2. Arkansas
- 3. Indiana
- North Carolina 4. 5. Ohio State
- 6. Duke
- 7. Syracuse
- Arizona 8.
- 9. Kentucky
- 10. Utah
- Seton Hall 13. 20. St. John's

- 1992 1. Duke
- 2. Kansas
- 3. Ohio State
- 4. UCLA
- 5. Indiana
- 6. Kentucky 7. UNLV
- 8. South Calif.
- 9. Arkansas
- 10. Arizona
- 19. Seton Hall
- 21. Syracuse

Georgetown

22.

- 1993
- 1. Indiana
- 2. Kentucky Michigan 3.
- 4. North Carolina
- 5. Arizona
- Seton Hall 6.
- 7. Cincinnati

Duke

8. Vanderbilt 9. Kansas

10.

- 1994
- North Carolina 1.
- 2. Arkansas
- 3. Purdue
- 4. Connecticut
- 5. Missouri 6. Duke
- 7. Kentucky

Louisville

Syracuse

8. Massachusetts 9. Arizona

10.

15.

1995

- 1. **UCLA**
- Kentucky
- 2.
- 3. Wake Forest
- 4. North Carolina
- 5. Kansas
- 6. Arkansas
- 7.
- Massachusetts 8. Connecticut
- 9. Villanova
- 10. Maryland
- Georgetown 25. Syracuse

- 1996
 - 1. Massachusetts
- 2. Kentucky
- 3. Connecticut 4. Georgetown
- 4. Kansas
- 4. Purdue
- 7. Cincinnati 8. Texas Tech
- Wake Forest 9.

10. Villanova 15. Syracuse

- 1997
- 1. Kansas
- 2. Utah 3. Minnesota
- North Carolina 4.
- 5. Kentucky 6. South Carolina
- 7. UCLA
- 8. Duke
- 9. Wake Forest 10. Cincinnati
- 20. Villanova

23.

1998

Boston College

- North Carolina 1. 2. Kansas
- 3. Duke
- 4. Arizona 5. Kentucky

Connecticut

7. Utah

6.

8. Princeton 9. Cincinnati

10. 21.

- 1999
- 1. Duke 2. Michigan State

Stanford

Stanford

Syracuse

- 3. Connecticut 4. Auburn
- 5. Marvland 6. Utah

7.

10.

8. Kentucky 9. St. John's Miami

2000

- Duke 1.
- Michigan State
- 2.
- 3. Stanford
- 4. Arizona
- 5. **Temple**
- 6. Iowa State Cincinnati 7.
- 8. Ohio State
- 9. St. John's
- 10. LSU
- 16. Syracuse Connecticut

23.

- 2001
- 1. Duke
- 2. Stanford Michigan State 3.

Miami

- 4. Illinois
- 5. Arizona
- North Carolina 6. 7. **Boston College**
- 8. Florida Kentucky 9.
- Iowa State 10. Svracuse

Georgetown

19. Notre Dame

17.

21.

- 2002
- Duke 1.
- 2. Kansas Oklahoma
- 4. Maryland
- 5. Cincinnati 6. Gonzaga
- 7. Arizona 8. Alabama

Connecticut

9 Pittsburgh

10. 21.

4.

9.

10.

- Miami 2003
- 1. Kentucky 2. Arizona
- 3. Oklahoma
- 5. Texas 6. Kansas

Pittsburgh

Marquette

Connecticut

- 7. Duke Wake Forest
- Florida 13. Syracuse 22. Notre Dame

- 2004
- 1. Stanford
- 2. Kentucky
- 3. Gonzaga
- 4. Oklahoma State
- 5. Saint Joseph's
- 6. Duke
- 7. Connecticut
- 8. Mississippi State
- 9. Pittsburgh
- 10.
- Wisconsin 20.
- 21. Providence

- 2005
- Illinois 1.
- 3. Duke
- 4. Louisville
- Oklahoma State 6.
- 8. Washington
- Gonzaga 10.
- Syracuse 11. 13. Connecticut
- 19. Villanova
- Duke 1.

Connecticut

- Villanova
- 5. Gonzaga
- 7. **Boston College**
- Texas 9
- 16. Pittsburgh

North Carolina

22.

4.

8.

12.

10.

- 2007
- 3. Florida
- 7. UCLA
- Texas A&M 9.

Georgetown

- Pittsburgh 16. Louisville

- 25. **Boston College**
- 2. North Carolina
- 5. Wake Forest
- 7. Kentucky
- Arizona 9.
- **Boston College** 14.
- 2006
- 3.

2.

4.

- Memphis 6. Ohio State
- 7. **UCLA**
- 21. Syracuse

West Virginia 23. Georgetown

Ohio State 1. 2. Kansas

North Carolina

- Memphis 6. Wisconsin
- 10. Oregon
- 17. Notre Dame 20. Marquette

National Polls

2002

- 1. North Carolina
- Memphis 2.
- 3. **UCLA**
- 4. Kansas
- 5. Tennessee
- 6. Wisconsin
- 7. Texas
- 8. Georgetown
- 9. Duke
- 10. Stanford
- 13. Louisville
- 15. Notre Dame
- 16. Connecticut
- 17. Pittsburgh
- 25. Marquette

2009

- 1. Louisville
- North Carolina 2.
- 3. Memphis
- Pittsburgh 4.
- Connecticut 5.
- 6. Duke
- 7. Oklahoma
- MIchigan State 8.
- 9. Missouri
- 10. Gonzaga
- Villanova 11.
- 13. Svracuse
- 23. Marquette

2010

- 1. Kansas
- 2. Kentucky
- 3. Duke
- 4. Syracuse
- Ohio State
- 6. West Virginia
- 7. Kansas State
- New Mexico 8.
- 9. Villanova
- 10. Purdue
- 14. Georgetown
- 18. Pittsburgh

2011

- Ohio State 1.
- 2. Kansas
- 3. Duke
- Pittsburgh 4
- Notre Dame
- San Diego State 6.
- 7. North Carolina
- 8.
- 9. Connecticut
- 10. **Brigham Young**
- 12. Syracuse
- 14. Louisville
- 18 St. John'
- 22. West Virginia

2012

- 1. Kentucky
- 2. Syracuse
- 3. Missouri
- North Carolina

- 5. Michigan State
- 6. Kansas
- 7. Ohio State
- 8. Duke
- 9. Baylor Florida State
- 10. Marquette 11.
- 15. Georgetown
- 17. Louisville

2013

- Gonzaga 1.
- 2. Louisville
- 3. Kansas
- 4. Indiana
- Miami (Fla.) 5.
- 6. Duke
- 7. Ohio State
- 8. Georgetown
- 9. Michigan State
- New Mexico 10. Michigan
- 15. Marquette
- 16. Syracuse
- 20. Pittsburgh
- 23. Notre Dame

2014

- Florida 1.
- 2. Wichita State
- 3. Virginia
- 4. Arizona
- 5. Louisville
- 6. Villanova
- 7. Michigan
- Duke
- 8. 9. Iowa State
- 10. Kansas
- 16. Creighton

2015

- Kentucky 1.
- 2. Villanova
- Wisconsin 3.
- 4. Duke
- 5. Arizona
- 6. Virginia
- 7. Gonzaga
- 8. Notre Dame
- Iowa State
- 10. Kansas
- 22. Georgetown
- 24. Butler

2016

- Kansas 1.
- Michigan State
- 3. North Carolina
- 4. Virginia
- 5. Oregon
- Villanova 6.
- 7. Oklahoma
- 8. West Virginia
- 9. Xavier
- Kentucky 10. 20. Seton Hall

FINAL UPI POLLS

1980

- 1. DePaul
- 2. LSU
- 3. Kentucky
- Louisville
- 5. Oregon State
- 6. Syracuse
- 7. Indiana
- 8. Maryland
- 9. Ohio State
- 10. Georgetown 13. St. John's

1981

- DePaul
- 1. 2. Oregon State
- 3. Virginia
- 4. LSU
- 5. Arizona State
- 6. North Carolina
- 7. Indiana
- 8. Kentucky Notre Dame

9. 10. Utah

- 1982
 - 1. North Carolina DePaul
- 2. 3. Virginia
- 4. Oregon State
- Missouri 5.
- 6. Minnesota
- 7. Georgetown
- Idaho 9. Memphis State

Fresno State

10.

8.

- 1983
 - Houston 1.
 - Louisville 2. 3. St. John's
- 4. Virginia
- 5. Indiana
- 6. UNLV 7. **UCLA**
- 8. North Carolina
- 9. Arkansas
- 10. Kentucky
- 11. Villanova

13. **Boston College** 20. Georgetown

1984

4.

8.

16.

North Carolina 1. 2. Georgetown

DePaul

Oklahoma

Syracuse

- 3. Kentucky
- 5. Houston
- 6. Illinois 7. Arkansas
- 9. **UTEP** 10. Maryland

1985

- 1. Georgetown
 - Michigan
- 2.
- St. John's
- 3.
- 4. Memphis State
- 5. Oklahoma 6. Georgia Tech
- 7. North Carolina
- 8. Louisiana Tech
- 9. UNLV Illinois

10.

- 1986
- 1. Duke
- 2. Kansas St. John's
- 3. Kentucky 4.
- 5. Michigan
- Georgia Tech 6.
- 7. Louisville 8. North Carolina
- 9 Svracuse
- 10. UNLV

Georgetown

15.

- 1987
- 1. UNLV
- 2. Indiana North Carolina
- 4. Georgetown
- DePaul 5. 6. Purdue
- 7. Iowa
- 8. Temple 9. Alabama

10. Syracuse 12.Pittsburgh

- 1988
- 1. Temple
- 2. Arizona
- 3. Purdue
- 4. Oklahoma 5. Duke
- 6. Kentucky

Svracuse

Michigan

Georgetown

7. Pittsburgh North Carolina 8.

9. 10.

2.

8.

9.

- 1989
- Arizona 1.
- 3. Illinois

Indiana

Missouri

Syracuse

Seton Hall

- North Carolina 4. 5. Oklahoma
- 6. 7. Duke
- 10. Michigan

1990

- Oklahoma 1.
- 2. UNLV
- 3. Connecticut 4. Michigan State
- 5. Kansas
- 6. Syracuse
- 7. Georgia Tech
- 8. Arkansas
- 9. Georgetown Purdue

10.

- 1991
- 1. UNLV
- 2. Arkansas
- 3. Indiana
- North Carolina 4. 5. Ohio State
- 6. Duke
- 7. Arizona
- 8. Syracuse 9 Nebraska

10.

19.

23.

Utah Seton Hall 11.

FINAL USA

St. John's

Georgetown

TODAY POLLS

- 1992
- 1. Duke
- 2. Indiana 3. Michigan
- Ohio State 4.
- 5. Cincinnati 6. Kentucky
- 7. Kansas 8. **UCLA**
- 9. Oklahoma St. 10. Arkansas

13. 23. Georgetown

4.

6.

7.

8.

24. Syracuse

Seton Hall

- 1993 North Carolina 1.
- 2. Michigan 3. Kentucky
- Kansas 5. Indiana

Cincinnati

Vanderbilt

Seton Hall

Florida State

9. Duke Arkansas

1994

- 1. Arkansas
- Duke
- 2. 3. Arizona
- 4. Fonda
- 5. Purdue
- 6. Missouri
- 7. Connecticut
- 8. Michigan 9. North Carolina

Syracuse

10. Louisville 11. **Boston College**

14.

- 1995
- **UCLA** 1.
- 2. Arkansas
- Oklahoma State 4.
- 5. Kentucky
- 7.

6.

- 8. Virginia
- 10. Kansas Georgetown 16.
- 23. Villanova
- Kentucky 1.

Mississippi St.

- 5. Kansas
- 7. Georgetown

Texas Tech

- Villanova
- 1997
 - 2. Kentucky Minnesota
 - 5. Kansas
- Wake Forest 10. Louisville

Clemson

- North Carolina 3.

Connecticut

- Massachusetts
- Wake Forest 9.
- Syracuse 17.
- 1996
 - 2. Massachusett 3. Svracuse
- 6. Cincinnati
- 8. Connecticut 9 Wake Forest

10.

4

7.

8.

9.

23.

4

- 17.
- 1. Arizona
- 6. Utah **UCLA**

North Carolina

15. Providence

Boston College

National Polls

1998

- 1. Kentucky
- Utah 2.
- 3. North Carolina
- 4. Stanford
- 5. Duke
- 6. Arizona
- 7. Connecticut
- 8. Kansas
- 9. Purdue
- 10. Michigan State
- 13. Syracuse
- West Virginia 18.

1999

- 1. Connecticut
- 2. Duke
- Michigan State 3.
- Ohio State 4.
- 5. St. John's
- 5. Kentucky
- 7. Auburn
- Maryland 8.
- 9. Stanford
- 10. Utah
- 12. Miami

2000

- 1. Michigan State
- 2. Florida
- 3. Iowa State
- 4. Duke
- 5. Stanford
- Oklahoma State
- 7. Cincinnati
- 8. Arizona
- 9. Tulsa
- 10. Temple 12. Syracuse
- 18. St. John's
- 20. Miami
- 2001

- 1. Duke
- 2. Arizona
- Michigan State 3.
- Maryland 4.
- 5. Stanford
- 6. Illinois
- 7. Kansas 8. Kentucky
- 9. Mississippi
- 10. North Carolina
- 11. **Boston College**
- 17. Georgetown 18. Syracuse
- 23. Notre Dame

- 2002
- 1. Maryland
- 2. Kansas
- 3. Indiana
- 4. Oklahoma
- 5. Duke
- Connecticut Oregon
- 8. Cincinnati
- 9. Pittsburgh 10. Arizona

2003

- 1. Syracuse
- 2. Kansas
- 3. Texas
- 4. Kentucky
- 5. Arizona
- 6. Marquette
- 7. Oklahoma
- 8. Pittsburgh
- 9. Duke
- 10. Maryland
- 11. Connecticut
- Notre Dame 15.

2004

- Connecticut 1.
- 2. Duke
- 3. Georgia Tech
- Oklahoma State
- 5. Saint Joseph's
- 6. Stanford
- 7. Pittsburgh
- 8. Kentucky
- 9. Kansas
- 10. Texas
- 19. Syracuse

2005

- North Carolina 1.
- 2. Illinois
- 3. Louisville
- Michigan State 4.
- 5. Kentucky
- 6. Arizona
- 7. Duke
- 8. Oklahoma State
- 9. Washington
- 10. Wisconsin
- 12. West Virginia
- 13.
- Villanova 17. Connecticut
- 19. **Boston College**
- Syracuse

2006

- 1. Florida
- 2. **UCLA**
- 3.
- LSU 4. Connecticut
- 5. Villanova
- 6. Memphis
- 7. Duke
- 8. George Mason
- 9. Texas
- 10. Gonzaga
- 15. West Virginia
- Georgetown 16. Pittsburgh 18.

2007

- Florida 1.
- 2. Ohio State
- UCLA 3. 4.
- Georgetown 5. Kansas
- North Carolina Memphis
- 7. Oregon 8.
- Texas A&M 9.
- Pittsburgh 10.

20. Louisville

- 2008
- 1. Kansas 2. Memphis
- 3. North Carolina
- 4. UCLA
- 5. Texas
- 6. Louisville
- 7. Tennessee
- 8. Xavier
- 9 Davidson
- 10. Wisconsin
- 12. Georgetown
- 17. West Virginia
- 18. Pittsburgh 19. Notre Dame

24. Villanova

- 2009
- North Carolina 1.
- Michigan State 2.
- 3. Connecticut
- 4. Villanova
- 5. Louisville
- 6. Pittsburgh
- 7. Oklahoma
- 8. Missouri
- 9. Memphis 10. Kansas
- 12. Syracuse Marquette

2010

- 1. Duke
- 2.
- Butler West Virginia 3.
- Michigan State
- 5. Kentucky
- 6.
- Kansas 7. Kansas State
- 8. Syracuse
- 9. Tennessee
- 10. Baylor
- 15. Villanova 20. Pittsburgh

- 2011 Connecticut
- 1. 2. Butler
- 3. Kentucky
- 4. Kansas 5. Ohio State
- Virginia Commonwealth
- 7. Duke North Carolina
- 8. Arizona
- 9. Florida 10.
- Pittsburgh 12.
- 14. Notre Dame
- Syracuse 18.

Marquette

- 20. 22.
- Louisville 2012
- 1. Kentucky
- 2. Kansas 3. Ohio State
- 4. Louisville
- 5. Syracuse North Carolina
- 6. 7.
- Michigan State
- 8. **Baylor** Florida 9.
- Marquette 10.
- 17. Georgetown

Cincinnati 18.

- 2013
- Louisville 1.
- 2. Michigan

Syracuse

- Wichita State
- Duke 6. Ohio State
- 7. Indiana

8.

9. Florida Miami (Fla.) 10.

Kansas

Marquette Georgetown

2014

- 1. Connecticut
- 2. Kentucky
- 3. Florida
- 4. Wisconsin
- 5. Arizona
- 6. Michigan
- 7. Wichita State
- 8. Michigan State
- 9. Louisville
- 10. Virginia 20. Creighton

- 2015
- 1. Duke 2. Wisconsin
- 3. Kentucky
- Arizona Notre Dame
- Gonzaga
- Michigan State 7. 8. Virginia
- Villanova 9.
- 10. Louisville 22. Xavier

Butler 23.

- 2016
- 1. Villanova
- 2. North Carolina
- Kansas Oklahoma
- Virginia 5. 6. Oregon
- Michigan State
- Miami Indiana
- 10. Syracuse 11. Xavier

BIG EAST Basketball by Season

2015-16	Home Teams, 49-41
2013-10	1-point games (6); 2-point games (1); 3-point games (40);
	Overtime games (3)
2014-15	Home Teams, 54-36
2014-13	1-point games (5); 2-point games (2); 3-point games (8);
	Overtime games (8)
2013-14	Home Teams, 55-35
2013-14	1-point games (8); 2-point games (3); 3-point games (5);
	Overtime games (11)
2012-13	
2012-13	Home Teams, 82-53
2011 12	1-point games (4); 2-point games (7); 3-point games (12)
2011-12	Home Teams, 89-55
2010 11	1-point games (4); 2-point games (11); 3-point games (16)
2010-11	Home Teams, 86-57 1-point games (8); 2-point games (10); 3-point games (11)
2000 10	
2009-10	Home Teams, 87-57
2000 00	1-point games (7); 2-point games (14); 3-point games (13)
2008-09	Home Teams, 86-58
2007.00	1-point games (2); 2-point games (3); 3-point games (7)
2007-08	Home Teams, 90-54
2006 07	1-point games (7); 2-point games (13); 3-point games (9)
2006-07	Home Teams, 83-45
2005 00	1-point games (3); 2-point games (3); 3-point games (10)
2005-06	Home Teams, 80-48
	1-points games (4); 2-point games (7); 3-point games (12)
2004 05	Overtime games (10, including 2 double overtime)
2004-05	Home Teams, 56-40
	1-point games (7); 2-point games (6); 3-point games (8)
0000 04	Overtime games (7, including 1 double overtime)
2003-04	Home teams, 63-49
	1-point games (6); 2-point games (6); 3-point games (10)
2002.02	Overtime games (7, including 2 double overtime)
2002-03	Home teams, 69-43
	1-point games (4); 2-point games (9); 3-point games (9)
0001 00	Overtime games (8, including 1 double overtime)
2001-02	Home teams, 70-42
	1-point games (3); 2-point games (11); 3-point games (9);
2000 01	Overtime games (11, including 1 double overtime and 1 four overtime)
2000-01	Home teams, 73-39
	1-point games (7); 2-point games (8); 3-point games (6);
1000 00	Overtime games (6)
1999-00	
	1-point game (4); 2-point games (7); 3-point games (5);
1000 00	Overtime games (4)
1998-99	Home teams, 62-55
	1-point games (4); 2-point games (11); 3-point games (9); Overtime games (5, including 1 double overtime)
1007.00	
1997-98	Home teams, 71-46
	1-point games (4); 2-point games (7); 3-point games (6)
1000 07	Overtime games (4)
1996-97	Home teams, 69-48
	1-point games (3); 2-point games (10); 3-point games (7)
1005.00	Overtime games: (9)
1995-96	Home teams, 77-40
	1-point games (9); 2-point games (5); 3-point games (11)
1004 05	Overtime games: (5)
1994-95	Home teams, 54-36
	1-point games (5); 2-point games (8); 3-point games (6)
1002.04	Overtime games (5)
1993-94	Home teams, 55-35
	1-point games (8); 2-point games (4); 3-point games (5)
1000.00	Overtime games (8)
1992-93	Home teams, 57-33
	1-point games (9); 2-point games (5); 3-point games (8) Overtime games (6)
	Overnine Values (D)

Overtime games (6)

T.	A CONTRACTOR OF THE CONTRACTOR
1991-92	Home teams, 59-31
	1-point games (4); 2-point games (6); 3-point games (3)
	Overtime games (7, including 1 double overtime)
1990-91	Home teams, 49-23
	1-point games (1); 2-point games (7); 3-point games (6)
	Overtime games (6)
1989-90	Home teams, 40-32
	1-point games (6); 2-point games (5); 3-point games (5)
	Overtime games (4)
1988-89	Home teams, 48-24
	1-point games (2); 2-point games (7); 3-point games (7)
1007.00	Overtime games (5)
1987-88	Home teams, 46-26
	1-point games (6); 2-point games (10); 3-point games (4) Overtime games (3, including 1 double overtime)
1986-87	Home teams, 39-33
1300-07	1-point games (9); 2-point games (6); 3-point games (6)
	Overtime games (5, including 1 double overtime)
1985-86	Home teams, 47-25
	1-point games (9); 2-point games (4); 3-point games (6)
	Overtime games (7, including 2 double overtimes)
1984-85	Home teams, 42-30
	1-point games (5); 2-point games (11); 3-point games (2)
	Overtime games (5)
1983-84	Home teams, 41-31
	1-point games (7); 2-point games (12); 3-point games (6)
	Overtime games (12, including 2 double overtimes
1000 00	and 1 triple overtime)
1982-83	Home teams, 45-27
	1-point games (6); 2-point games (3); 3-point games (3) Overtime games (4, including 1 double overtime)
1981-82	Home teams, 32-24
1301-02	1-point games (9); 2-point games (4); 3-point games (2)
	Overtime games (6, including 1 double overtime)
1980-81	Home teams, 40-16
	1-point games (7); 2-point games (6); 3-point games (3)
	Overtime games (5, including 1 double overtime)
1070 00	A In annual 11 10

IN-CONFERENCE STREAKS

Consecutive Wins

Villanova, 2014-15/15-16

1979-80 Away teams, 11-10

- 19 Connecticut, 1997-98/98-99
- Connecticut, 1993-94/94-95
- Connecticut, 1994-95/95-96 15
- 14 St. John's, 1984-85
- 14 Boston College, 2003-04/04-05
- 12 Syracuse, 2003-04/04-05
- Syracuse, 1983-84/84-85; Georgetown, 2006-07
- Syracuse, 2010-1; Syracuse, 2009-10; Georgetown, 1983-84/84-85; Villanova, 1981-82/82-83

1-point games (1); 2-point games (3); 3-point games (1)

Consecutive Losses

- DePaul, 2007-08/2008-09/2009-10; DePaul, 2009-10/2010-11
- Miami, 1993-94/94-95
- 19 Boston College, 1990-91/91-92
- 18 Virginia Tech, 2000-01/01-02
- 16 Seton Hall, 1981-82/82-83; Providence, 2009-10/2010-11
- 15 Seton Hall, 1984-85
- 15 USF, 2005-06
- 14 Miami, 1991-92/92-93

BIG EAST Basketball by Season



VICTORIES BY SCHOOL

			OVERALL	
School	Years	Wins	Losses	Pct.
Butler	118	1540	1104	.582
Creighton	97	1513	1007	.600
DePaul	93	1428	964	.597
Georgetown	110	1624	1007	.617
Marquette	99	1569	969	.618
Providence	89	1404	941	.599
St. John's	106	1803	980	.648
Seton Hall	104	1452	1048	.581
Villanova	96	1682	916	.647
Xavier	95	1419	969	.594

(All BIG EAST records include Championship games)

BIG EAST TITLES BY SCHOOL

School	Reg. Season	Champ.	Total	
Connecticut	10*	7	17	
Georgetown	10*	7	16	
Syracuse	10*	5	15	
St. John's	5	3	8	
Villanova	6*	3	9	
Boston College	6*	2	8	
Pittsburgh	6*	2	8	
Louisville	2	3	5	
Seton Hall	2	3	5	
Providence	0	2	2	
Marquette	1	0	1	
Miami	1	0	1	
Notre Dame	1*	0	1	
West Virginia	0	1	1	

(The BIG EAST had divisional play from 1995-96 to '97-'98 and 2000-01 to 2002-03) *Includes Division titles







BIG EAST Hosts Freshmen Fundamentals

The BIG EAST held its second annual Freshmen Fundamentals program this fall with the conference inviting the incoming men's basketball freshmen from all 10 league teams to New York City for a two-day forum that featured interactive panel discussions and a visit to Madison Square Garden, home of the BIG EAST Tournament. Nearly 30 freshmen attended.

Freshmen Fundamentals is designed to assist men's basketball student-athletes in their transition from high school to the high level of BIG EAST basketball. A panel of former players and graduates included St. John's guard Felipe Lopez, Villanova center Daniel Ochefu and Georgetown forward Nate Lubick. That panel was hosted by Tarik Turner, a former St. John's guard, who is now an analyst for FOX Sports and a successful business professional. Turner also spoke to the group about networking and career planning. There was a broadcast presentation made by executives from FOX Sports, the BIG EAST's television partner.

A panel on etiquette, personal branding and how to create a positive image in campus and social settings was conducted. The student-athletes also participated in a media training session.

While on their trip, the players visited the 9/11 Memorial.



BIG EAST Tournament Celebrates 35 Years At Madison Square Garden

The 2017 BIG EAST Tournament will be the 35th in Madison Square Garden, the World's Most Famous Arena. The Garden has hosted the Tournament since 1983, making the event the longest running post-season tournament in college basketball at the same venue. It is one of the sport's signature events.

In 1983, St. John's was the tournament winner and Chris Mullin, the school's current head coach, was named the MVP. The BIG EAST Tournament has show-cased some of the greatest coaches and players in the history of the game and an incredible number of fantastic finishes.

Last year, Seton Hall edged
Villanova 69-67 in the final in
front of a sellout crowd. It was the
Pirates' third BIG EAST tourney
crown and would be the Wildcats'
last loss before marching to the
NCAA national championship a
few weeks later.







